

---

# **nbconvert Documentation**

***Release 6.5.0***

**Jupyter Development Team**

**Apr 11, 2022**



# USER DOCUMENTATION

<b>1</b>	<b>Installation</b>	<b>3</b>
1.1	Supported Python versions . . . . .	3
1.2	Installing nbconvert . . . . .	3
1.3	Installing Pandoc . . . . .	3
1.4	Installing TeX . . . . .	4
1.5	Installing Chromium . . . . .	4
<b>2</b>	<b>Using as a command line tool</b>	<b>5</b>
2.1	Default output format . . . . .	5
2.2	Supported output formats . . . . .	5
2.3	Converting multiple notebooks . . . . .	10
<b>3</b>	<b>Using nbconvert as a library</b>	<b>11</b>
3.1	Quick overview . . . . .	11
3.2	Extracting Figures using the RST Exporter . . . . .	13
3.3	Extracting Figures using the HTML Exporter . . . . .	15
3.4	Custom Preprocessors . . . . .	17
3.5	Example . . . . .	17
3.6	Programmatically creating templates . . . . .	18
3.7	Real World Uses . . . . .	18
<b>4</b>	<b>Dejavu</b>	<b>21</b>
4.1	Running dejavu . . . . .	21
4.2	Configuring the Notebook for slides presentations . . . . .	21
<b>5</b>	<b>LaTeX citations</b>	<b>23</b>
<b>6</b>	<b>Removing cells, inputs, or outputs</b>	<b>25</b>
6.1	Removing pieces of cells using cell tags . . . . .	25
6.2	Removing cells using Regular Expressions on cell content . . . . .	26
<b>7</b>	<b>Executing notebooks</b>	<b>27</b>
7.1	Executing notebooks from the command line . . . . .	27
7.2	Executing notebooks using the Python API interface . . . . .	27
7.3	Execution arguments (traitlets) . . . . .	28
7.4	Handling errors and exceptions . . . . .	29
7.5	Widget state . . . . .	30
<b>8</b>	<b>Configuration options</b>	<b>31</b>
8.1	CLI Flags and Aliases . . . . .	31
8.2	App Options . . . . .	33

8.3	Exporter Options . . . . .	35
8.4	Writer Options . . . . .	53
8.5	Preprocessor Options . . . . .	56
8.6	Postprocessor Options . . . . .	63
8.7	Other Options . . . . .	63
<b>9</b>	<b>Creating Custom Templates for nbconvert</b>	<b>67</b>
9.1	Selecting a template . . . . .	67
9.2	Where are nbconvert templates installed? . . . . .	67
9.3	The content of nbconvert templates . . . . .	68
<b>10</b>	<b>Customizing exporters</b>	<b>71</b>
10.1	Extending the built-in format exporters . . . . .	71
10.2	Registering a custom exporter as an entry point . . . . .	71
10.3	Using a custom exporter without entrypoints . . . . .	72
<b>11</b>	<b>Parameters controlled by an external exporter</b>	<b>73</b>
<b>12</b>	<b>Writing a custom Exporter</b>	<b>75</b>
<b>13</b>	<b>Customizing Syntax Highlighting</b>	<b>79</b>
13.1	Using Builtin styles . . . . .	79
13.2	Making your own styles . . . . .	80
<b>14</b>	<b>Architecture of nbconvert</b>	<b>81</b>
14.1	A detailed pipeline exploration . . . . .	81
14.2	Classes . . . . .	82
<b>15</b>	<b>Python API for working with nbconvert</b>	<b>85</b>
15.1	NbConvertApp . . . . .	85
15.2	Exporters . . . . .	87
15.3	Preprocessors . . . . .	91
15.4	Filters . . . . .	94
15.5	Writers . . . . .	98
15.6	Postprocessors . . . . .	98
<b>16</b>	<b>Making an nbconvert release</b>	<b>101</b>
16.1	Assign all merged PRs to milestones . . . . .	101
16.2	Gather all PRs related to milestone . . . . .	101
16.3	Manually categorize tickets . . . . .	101
16.4	Collect major changes . . . . .	101
16.5	Update docs/source/changelog.rst . . . . .	102
16.6	Check installed tools . . . . .	102
16.7	Clean the repository . . . . .	102
16.8	Create the release . . . . .	102
16.9	Release the new version . . . . .	103
16.10	Return to development state . . . . .	103
16.11	Email googlegroup with update letter . . . . .	103
<b>17</b>	<b>Changes in nbconvert</b>	<b>105</b>
17.1	6.5.0 . . . . .	105
17.2	6.4.4 . . . . .	105
17.3	6.4.3 . . . . .	105
17.4	6.4.2 . . . . .	105
17.5	6.4.1 . . . . .	106

17.6	6.4.0	106
17.7	6.3.0	106
17.8	6.2.0	106
17.9	6.1.0	107
17.10	6.0.7	109
17.11	6.0.6	109
17.12	6.0.5	110
17.13	6.0.4	110
17.14	6.0.3	110
17.15	6.0.2	110
17.16	6.0.1	111
17.17	6.0	111
17.18	5.6.1	113
17.19	5.6	114
17.20	5.5	116
17.21	5.4.1	119
17.22	5.4	120
17.23	5.3.1	124
17.24	5.3	124
17.25	5.2.1	125
17.26	5.1.1	128
17.27	5.1	128
17.28	5.0	128
17.29	4.3	129
17.30	4.2	129
17.31	4.1	129
17.32	4.0	129
<b>18</b>	<b>Need help?</b>	<b>131</b>
18.1	Technical Support	131
18.2	Documentation	131
18.3	Jupyter Resources	131
<b>19</b>	<b>Indices and tables</b>	<b>133</b>
	<b>Python Module Index</b>	<b>135</b>
	<b>Index</b>	<b>137</b>



Using `nbconvert` enables:

- **presentation** of information in familiar formats, such as PDF.
- **publishing** of research using LaTeX and opens the door for embedding notebooks in papers.
- **collaboration** with others who may not use the notebook in their work.
- **sharing** contents with many people via the web using HTML.

Overall, notebook conversion and the `nbconvert` tool give scientists and researchers the flexibility to deliver information in a timely way across different formats.

Primarily, the `nbconvert` tool allows you to convert a Jupyter `.ipynb` notebook document file into another static format including HTML, LaTeX, PDF, Markdown, `reStructuredText`, and more. `nbconvert` can also add productivity to your workflow when used to execute notebooks programmatically.

If used as a Python library (`import nbconvert`), `nbconvert` adds notebook conversion within a project. For example, `nbconvert` is used to implement the “Download as” feature within the Jupyter Notebook web application. When used as a command line tool (invoked as `jupyter nbconvert . . .`), users can conveniently convert just one or a batch of notebook files to another format.

**Contents:**





## INSTALLATION

See also:

**Installing Jupyter** Nbconvert is part of the Jupyter ecosystem.

### 1.1 Supported Python versions

Currently Python 3.7-3.9 is supported and tested by nbconvert.

### 1.2 Installing nbconvert

Nbconvert is packaged for both pip and conda, so you can install it with:

```
pip install nbconvert

# OR

conda install nbconvert
```

The [Miniconda](#) and [Miniforge](#) distributions both provide a minimal conda installation.

---

**Important:** To unlock its full capabilities, nbconvert requires Pandoc, TeX (specifically, XeLaTeX) and Pypeteer. These must be installed separately.

---

### 1.3 Installing Pandoc

For converting markdown to formats other than HTML, nbconvert uses [Pandoc](#) (1.12.1 or later).

To install pandoc on Linux, you can generally use your package manager:

```
sudo apt-get install pandoc
```

On other platforms, you can get pandoc from [their website](#).

## 1.4 Installing TeX

For converting notebooks to PDF (with `--to pdf`), nbconvert makes use of LaTeX and the XeTeX as the rendering engine.

New in version 5.0: We use XeTeX as the rendering engine rather than pdfTeX (as in earlier versions). XeTeX can access fonts through native operating system libraries, it has better support for OpenType formatted fonts and Unicode characters.

To install a complete TeX environment (including XeLaTeX and the necessary supporting packages) by hand can be tricky. Fortunately, there are packages that make this much easier. These packages are specific to different operating systems:

- Linux: [TeX Live](#)
  - E.g. on Debian or Ubuntu:

```
sudo apt-get install texlive-xetex texlive-fonts-recommended texlive-plain-  
↪generic
```

- macOS (OS X): [MacTeX](#).
- Windows: [MikTeX](#)

Because nbconvert depends on packages and fonts included in standard TeX distributions, if you do not have a complete installation, you may not be able to use nbconvert's standard tooling to convert notebooks to PDF.

## 1.5 Installing Chromium

For converting notebooks to PDF with `--to webpdf`, nbconvert requires the [Pyppeteer](#) Chromium automation library.

Pyppeteer makes use of a specific version of Chromium. If it does not find a suitable installation of the web browser, it can automatically download it if the `--allow-chromium-download` flag is passed to the command line.

To install a suitable version of pyppeteer, you can pip install `nbconvert[webpdf]`.

### 1.5.1 PDF conversion on a limited TeX environment

If you are only able to install a limited TeX environment, there are two main routes you could take to convert to PDF:

1. **Using TeX by hand**
  - a. You could convert to `.tex` directly; this requires Pandoc.
  - b. edit the file to accord with your local environment
  - c. run `xelatex` directly.
2. **Custom exporter**
  - a. You could write a *custom exporter* that takes your system's limitations into account.

## USING AS A COMMAND LINE TOOL

The command-line syntax to run the `nbconvert` script is:

```
$ jupyter nbconvert --to FORMAT notebook.ipynb
```

This will convert the Jupyter notebook file `notebook.ipynb` into the output format given by the `FORMAT` string.

### 2.1 Default output format

In 5.x versions of `nbconvert` the default output format was `html`. In 6.0 the default was removed, requiring CLI calls to explicitly set a `--to` argument in order to execute. To mimic original 5.x behavior one should add `--to=html` to the `jupyter nbconvert` command.

### 2.2 Supported output formats

The currently supported output formats are:

- *HTML*,
- *LaTeX*,
- *PDF*,
- *WebPDF*,
- *Reveal.js HTML slideshow*,
- *Markdown*,
- *Ascii*,
- *reStructuredText*,
- *executable script*,
- *notebook*.

Jupyter also provides a few templates for output formats. These can be specified via an additional `--template` argument and are listed in the sections below.

## 2.2.1 HTML

- `--to html`

HTML Export. Note on backward compatibility: Be aware that if you were using custom copies of the old 5.x template files (i.e. `--template`), you will now need to use `--template-file path/to/old/file.tpl` in order to use that file in compatibility mode as opposed to other options.

- `--template lab` (default)

A full static HTML render of the notebook. This looks very similar to the JupyterLab interactive view.

The lab template supports the extra `--theme` option, which defaults to `light`. This extra option not only allows you to use the default `light` or `dark` themes provided by JupyterLab, but it allows you to use custom themes. For example:

```
pip install jupyterlab-miami-nights then --theme jupyterlab_miami_nights.
```

- `--template classic`

Simplified HTML, using the classic jupyter look and feel.

- `--template basic`

Base HTML, rendering with minimal structure and styles.

- `--embed-images`

If this option is provided, embed images as base64 urls in the resulting HTML file.

## 2.2.2 LaTeX

- `--to latex`

Latex export. This generates `NOTEBOOK_NAME.tex` file, ready for export. Images are output as `.png` files in a folder.

- `--template article` (default)

Latex article, derived from Sphinx's howto template.

- `--template report`

Latex report, providing a table of contents and chapters.

---

**Note:** nbconvert uses [pandoc](#) to convert between various markup languages, so pandoc is a dependency when converting to latex or reStructuredText.

---

## 2.2.3 PDF

- `--to pdf`

Generates a PDF via latex. Supports the same templates as `--to latex`.

## 2.2.4 WebPDF

- `--to webpdf`

Generates a PDF by first rendering to HTML, rendering the HTML Chromium headless, and exporting to PDF. This exporter supports the same templates as `--to html`.

The webpdf exporter requires the `pypeteer` Chromium automation library, which can be installed via `nbconvert[webpdf]`.

## 2.2.5 Reveal.js HTML slideshow

**Note:** In order to designate a mapping from notebook cells to Reveal.js slides, from within the Jupyter notebook, select menu item View → Cell Toolbar → Slideshow. That will reveal a drop-down menu on the upper-right of each cell. From it, one may choose from “Slide,” “Sub-Slide”, “Fragment”, “Skip”, and “Notes.” On conversion, cells designated as “skip” will not be included, “notes” will be included only in presenter notes, etc.

- `--to slides`

This generates a Reveal.js HTML slideshow.

Running this slideshow requires a copy of reveal.js (version 4.x).

By default, this will include a script tag in the html that will directly load reveal.js from a public CDN.

This means that if you include your slides on a webpage, they should work as expected. However, some features (specifically, speaker notes & timers) will not work on website because they require access to a local copy of reveal.js.

Speaker notes require a local copy of reveal.js. Then, you need to tell nbconvert how to find that local copy.

Timers only work if you already have speaker notes, but also require a local https server. You can read more about this in [ServePostProcessorExample](#).

To make this clearer, let’s look at an example of how to get speaker notes working with a local copy of reveal.js: [SlidesWithNotesExample](#).

### Example: creating slides w/ speaker notes

Let’s suppose you have a notebook `your_talk.ipynb` that you want to convert to slides. For this example, we’ll assume that you are working in the same directory as the notebook you want to convert (i.e., when you run `ls .`, `your_talk.ipynb` shows up amongst the list of files).

First, we need a copy of reveal.js in the same directory as your slides. One way to do this is to use the following commands in your terminal:

```
git clone https://github.com/hakimel/reveal.js.git
cd reveal.js
git checkout 3.5.0
cd ..
```

Then we need to tell nbconvert to point to this local copy. To do that we use the `--reveal-prefix` command line flag to point to the local copy.

```
jupyter nbconvert your_talk.ipynb --to slides --reveal-prefix reveal.js
```

This will create file `your_talk.slides.html`, which you should be able to access with `open your_talk.slides.html`. To access the speaker notes, press `s` after the slides load and they should open in a new window.

Note: This does not enable slides that run completely offline. While you have a local copy of `reveal.js`, by default, the slides need to access `mathjax`, `require`, and `jquery` via a public CDN. Addressing this use case is an open issue and [PRs](#) are always encouraged.

### Serving slides with an https server: `--post serve`

Once you have speaker notes working you may notice that your timers don't work. Timers require a bit more infrastructure; you need to serve your local copy of `reveal.js` from a local https server.

Fortunately, `nbconvert` makes this fairly straightforward through the use of the `ServePostProcessor`. To activate this server, we append the command line flag `--post serve` to our call to `nbconvert`.

```
jupyter nbconvert your_talk.ipynb --to slides --reveal-prefix reveal.js --post serve
```

This will run the server, which will occupy the terminal that you ran the command in until you stop it. You can stop the server by pressing `ctrl C` twice.

## 2.2.6 Markdown

- `--to markdown`

Simple markdown output. Markdown cells are unaffected, and code cells indented 4 spaces. Images are output as `.png` files in a folder.

## 2.2.7 Ascii

- `--to asciidoc`

Ascii output. Images are output as `.png` files in a folder.

## 2.2.8 reStructuredText

- `--to rst`

Basic reStructuredText output. Useful as a starting point for embedding notebooks in Sphinx docs. Images are output as `.png` files in a folder.

---

**Note:** `nbconvert` uses [pandoc](#) to convert between various markup languages, so `pandoc` is a dependency when converting to LaTeX or reStructuredText.

---

## 2.2.9 Executable script

- `--to script`

Convert a notebook to an executable script. This is the simplest way to get a Python (or other language, depending on the kernel) script out of a notebook. If there were any magics in an Jupyter notebook, this may only be executable from a Jupyter session.

For example, to convert a Julia notebook to a Julia executable script:

```
jupyter nbconvert --to script my_julia_notebook.ipynb
```

## 2.2.10 Notebook and preprocessors

- `--to notebook`

New in version 3.0.

This doesn't convert a notebook to a different format *per se*, instead it allows the running of nbconvert preprocessors on a notebook, and/or conversion to other notebook formats. For example:

```
jupyter nbconvert --to notebook --execute mynotebook.ipynb
```

This will open the notebook, execute it, capture new output, and save the result in `mynotebook.nbconvert.ipynb`. Specifying `--inplace` will overwrite the input file instead of writing a new file. By default, nbconvert will abort conversion if any exceptions occur during execution of a cell. If you specify `--allow-errors` (in addition to the `--execute` flag) then conversion will continue and the output from any exception will be included in the cell output.

The following command:

```
jupyter nbconvert --to notebook --nbformat 3 mynotebook
```

will create a copy of `mynotebook.ipynb` in `mynotebook.v3.ipynb` in version 3 of the notebook format.

If you want to convert a notebook in-place, you can specify the output file to be the same as the input file:

```
jupyter nbconvert --to notebook mynb --output mynb
```

Be careful with that, since it will replace the input file.

---

**Note:** nbconvert uses [pandoc](#) to convert between various markup languages, so pandoc is a dependency when converting to latex or reStructuredText.

---

The output file created by nbconvert will have the same base name as the notebook and will be placed in the current working directory. Any supporting files (graphics, etc) will be placed in a new directory with the same base name as the notebook, suffixed with `_files`:

```
$ jupyter nbconvert notebook.ipynb
$ ls
notebook.ipynb  notebook.html  notebook_files/
```

For simple single-file output, such as html, markdown, etc., the output may be sent to standard output with:

```
$ jupyter nbconvert --to markdown notebook.ipynb --stdout
```

## 2.3 Converting multiple notebooks

Multiple notebooks can be specified from the command line:

```
$ jupyter nbconvert notebook*.ipynb
$ jupyter nbconvert notebook1.ipynb notebook2.ipynb
```

or via a list in a configuration file, say `mycfg.py`, containing the text:

```
c = get_config()
c.NbConvertApp.notebooks = ["notebook1.ipynb", "notebook2.ipynb"]
```

and using the command:

```
$ jupyter nbconvert --config mycfg.py
```



## USING NBCONVERT AS A LIBRARY

In this notebook, you will be introduced to the programmatic API of nbconvert and how it can be used in various contexts.

A great [blog post](#) by [@jakevdp](#) will be used to demonstrate. This notebook will not focus on using the command line tool. The attentive reader will point-out that no data is read from or written to disk during the conversion process. This is because nbconvert has been designed to work in memory so that it works well in a database or web-based environment too.

### 3.1 Quick overview

Credit: Jonathan Frederic (@jdfreder on github)

The main principle of nbconvert is to instantiate an `Exporter` that controls the pipeline through which notebooks are converted.

First, download @jakevdp's notebook (if you do not have `requests`, install it by running `pip install requests`, or if you don't have `pip` installed, you can find it on PYPI):

```
[1]: from urllib.request import urlopen

url = 'https://jakevdp.github.io/downloads/notebooks/XKCD_plots.ipynb'
response = urlopen(url).read().decode()
response[0:60] + ' ...'

[1]: '{\n "cells": [\n  {\n    "cell_type": "markdown",\n    "metadata": ...'
```

The response is a JSON string which represents a Jupyter notebook.

Next, we will read the response using `nbformat`. Doing this will guarantee that the notebook structure is valid. Note that the in-memory format and on disk format are slightly different. In particular, on disk, multiline strings might be split into a list of strings.

```
[2]: import nbformat
jake_notebook = nbformat.reads(response, as_version=4)
jake_notebook.cells[0]

[2]: {'cell_type': 'markdown',
      'metadata': {},
      'source': '# XKCD plots in Matplotlib'}
```

The `nbformat` API returns a special type of dictionary. For this example, you don't need to worry about the details of the structure (if you are interested, please see the [nbformat documentation](#)).

The nbconvert API exposes some basic exporters for common formats and defaults. You will start by using one of them. First, you will import one of these exporters (specifically, the HTML exporter), then instantiate it using most of the defaults, and then you will use it to process the notebook we downloaded earlier.

```
[3]: from traitlets.config import Config

# 1. Import the exporter
from nbconvert import HTMLExporter

# 2. Instantiate the exporter. We use the `classic` template for now; we'll get into more_
↪ details
# later about how to customize the exporter further.
html_exporter = HTMLExporter(template_name = 'classic')

# 3. Process the notebook we loaded earlier
(body, resources) = html_exporter.from_notebook_node(jake_notebook)
```

The exporter returns a tuple containing the source of the converted notebook, as well as a resources dict. In this case, the source is just raw HTML:

```
[4]: print(body[:400] + '...')

<!DOCTYPE html>
<html>
<head><meta charset="utf-8" />
<meta name="viewport" content="width=device-width, initial-scale=1.0">

<title>Notebook</title><script src="https://cdnjs.cloudflare.com/ajax/libs/jquery/2.0.3/
↪ jquery.min.js"></script><script src="https://cdnjs.cloudflare.com/ajax/libs/require.js/
↪ 2.1.10/require.min.js"></script>

<style type="text/css">
  pre { line-height: 125%; }
td.linenos ...
```

If you understand HTML, you'll notice that some common tags are omitted, like the body tag. Those tags are included in the default `HTMLExporter`, which is what would have been constructed if we had not modified the `template_file`.

The resource dict contains (among many things) the extracted `.png`, `.jpg`, etc. from the notebook when applicable. The basic HTML exporter leaves the figures as embedded base64, but you can configure it to extract the figures. So for now, the resource dict should be mostly empty, except for a key containing CSS and a few others whose content will be obvious:

```
[5]: print("Resources:", resources.keys())
print("Metadata:", resources['metadata'].keys())
print("Inlining:", resources['inlining'].keys())
print("Extension:", resources['output_extension'])

Resources: dict_keys(['metadata', 'output_extension', 'deprecated', 'theme', 'include_css
↪ ', 'include_lab_theme', 'include_js', 'include_url', 'require_js_url', 'mathjax_url',
↪ 'jquery_url', 'jupyter_widgets_base_url', 'widget_renderer_url', 'html_manager_semver_
↪ range', 'inlining', 'raw_mimetypes', 'global_content_filter'])
Metadata: dict_keys(['name'])
Inlining: dict_keys(['css'])
Extension: .html
```

Exporters are stateless, so you won't be able to extract any useful information beyond their configuration. You can re-use an exporter instance to convert another notebook. In addition to the `from_notebook_node` used above, each exporter exposes `from_file` and `from_filename` methods.

## 3.2 Extracting Figures using the RST Exporter

When exporting, you may want to extract the base64 encoded figures as files. While the HTML exporter does not do this by default, the `RstExporter` does:

```
[6]: # Import the RST exporter
from nbconvert import RSTExporter
# Instantiate it
rst_exporter = RSTExporter()
# Convert the notebook to RST format
(body, resources) = rst_exporter.from_notebook_node(jake_notebook)

print(body[:970] + '...')
print('[.....]')
print(body[800:1200] + '...')
```

XKCD plots in Matplotlib  
 =====

This notebook originally appeared as a blog post at `Pythonic  
 Perambulations <<http://jakevdp.github.com/blog/2012/10/07/xkcd-style-plots-in-matplotlib/>>`  
 ↪ by Jake Vanderplas.

.. raw:: html

```

    <!-- PELICAN_BEGIN_SUMMARY -->

    *Update: the matplotlib pull request has been merged! See* `This
    post <http://jakevdp.github.io/blog/2013/07/10/XKCD-plots-in-matplotlib/>`__
    *for a description of the XKCD functionality now built-in to
    matplotlib!*
```

One of the problems I've had with typical matplotlib figures is that everything in them is so precise, so perfect. For an example of what I mean, take a look at this figure:

.. code:: ipython3

```

    from IPython.display import Image
    Image('http://jakevdp.github.com/figures/xkcd_version.png')
```

.. image:: output\_3\_0.png

(continues on next page)

(continued from previous page)

```
Sometimes when showing schematic plots, this is the type of figure I
want to display. But drawing it by hand is a pain: I'd rather just use
matpl...
```

```
[...]
mage:: output_3_0.png
```

```
Sometimes when showing schematic plots, this is the type of figure I
want to display. But drawing it by hand is a pain: I'd rather just use
matplotlib. The problem is, matplotlib is a bit too precise. Attempting
to duplicate this figure in matplotlib leads to something like this:
```

```
.. code:: ipython3
```

```
Image('http://jakevdp.github.com/figures/mpl_version.png')
```

```
.. ima...
```

Notice that base64 images are not embedded, but instead there are filename-like strings, such as `output_3_0.png`. The strings actually are (configurable) keys that map to the binary data in the resources dict.

Note, if you write an RST Plugin, you are responsible for writing all the files to the disk (or uploading, etc...) in the right location. Of course, the naming scheme is configurable.

As an exercise, this notebook will show you how to get one of those images. First, take a look at the 'outputs' of the returned resources dictionary. This is a dictionary that contains a key for each extracted resource, with values corresponding to the actual base64 encoding:

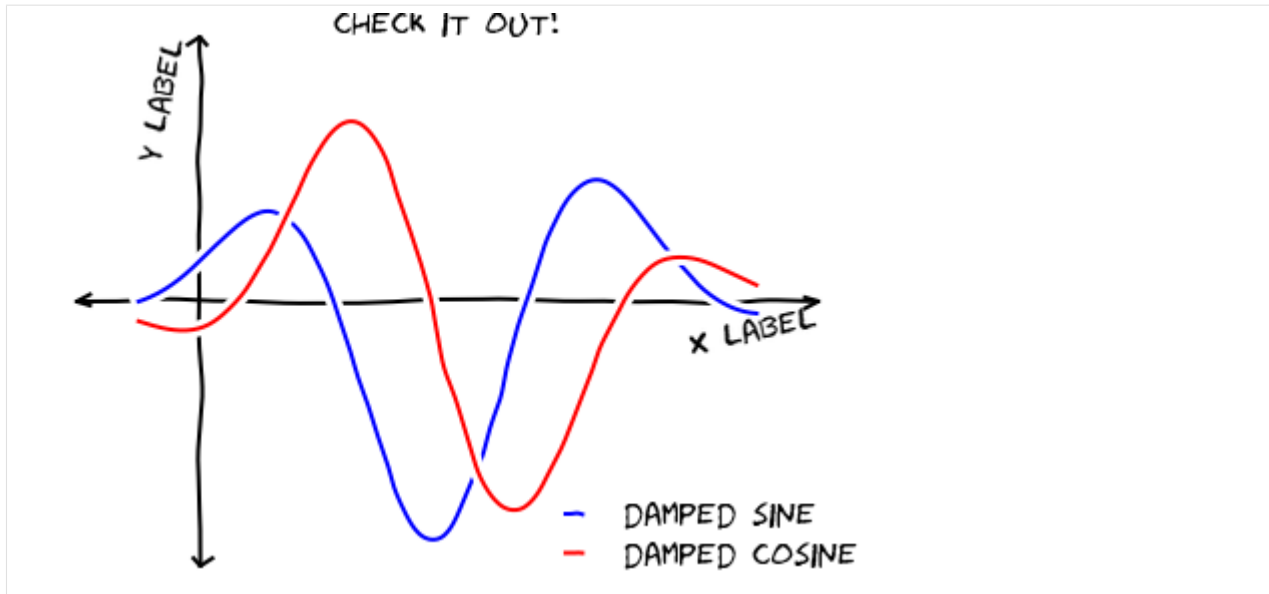
```
[7]: sorted(resources['outputs'].keys())
```

```
[7]: ['output_13_1.png',
      'output_16_0.png',
      'output_18_1.png',
      'output_3_0.png',
      'output_5_0.png']
```

In this case, there are 5 extracted binary figures, all pngs. We can use the Image display object to actually display one of the images:

```
[8]: from IPython.display import Image
Image(data=resources['outputs']['output_3_0.png'], format='png')
```

[8]:



Note that this image is being rendered without ever reading or writing to the disk.

### 3.3 Extracting Figures using the HTML Exporter

As mentioned above, by default, the HTML exporter does not extract images – it just leaves them as inline base64 encodings. However, this is not always what you might want. For example, here is a use case from @jakevdp:

I write an [awesome blog](#) using Jupyter notebooks converted to HTML, and I want the images to be cached. Having one html file with all of the images base64 encoded inside it is nice when sharing with a coworker, but for a website, not so much. I need an HTML exporter, and I want it to extract the figures!

#### 3.3.1 Some theory

Before we get into actually extracting the figures, it will be helpful to give a high-level overview of the process of converting a notebook to a another format:

1. Retrieve the notebook and it's accompanying resources (you are responsible for this).
2. Feed the notebook into the `Exporter`, which:
  1. Sequentially feeds the notebook into an array of `Preprocessors`. Preprocessors only act on the **structure** of the notebook, and have unrestricted access to it.
  2. Feeds the notebook into the Jinja templating engine, which converts it to a particular format depending on which template is selected.
3. The exporter returns the converted notebook and other relevant resources as a tuple.
4. You write the data to the disk using the built-in `FilesWriter` (which writes the notebook and any extracted files to disk), or elsewhere using a custom `Writer`.

### 3.3.2 Using different preprocessors

To extract the figures when using the HTML exporter, we will want to change which Preprocessors we are using. There are several preprocessors that come with nbconvert, including one called the `ExtractOutputPreprocessor`.

The `ExtractOutputPreprocessor` is responsible for crawling the notebook, finding all of the figures, and putting them into the resources directory, as well as choosing the key (i.e. `filename_xx_y.extension`) that can replace the figure inside the template. To enable the `ExtractOutputPreprocessor`, we must add it to the exporter's list of preprocessors:

```
[9]: # create a configuration object that changes the preprocessors
from traitlets.config import Config
c = Config()
c.HTMLExporter.preprocessors = ['nbconvert.preprocessors.ExtractOutputPreprocessor']

# create the new exporter using the custom config
html_exporter_with_figs = HTMLExporter(config=c)
html_exporter_with_figs.preprocessors

[9]: ['nbconvert.preprocessors.ExtractOutputPreprocessor']
```

We can compare the result of converting the notebook using the original HTML exporter and our new customized one:

```
[10]: (_, resources) = html_exporter.from_notebook_node(jake_notebook)
(_, resources_with_fig) = html_exporter_with_figs.from_notebook_node(jake_notebook)

print("resources without figures:")
print(sorted(resources.keys()))

print("\nresources with extracted figures (notice that there's one more field called
↳ 'outputs'):")
print(sorted(resources_with_fig.keys()))

print("\nthe actual figures are:")
print(sorted(resources_with_fig['outputs'].keys()))

resources without figures:
['deprecated', 'global_content_filter', 'html_manager_semver_range', 'include_css',
↳ 'include_js', 'include_lab_theme', 'include_url', 'inlining', 'jquery_url', 'jupyter_
↳ widgets_base_url', 'mathjax_url', 'metadata', 'output_extension', 'raw_mimetypes',
↳ 'require_js_url', 'theme', 'widget_renderer_url']

resources with extracted figures (notice that there's one more field called 'outputs'):
['deprecated', 'global_content_filter', 'html_manager_semver_range', 'include_css',
↳ 'include_js', 'include_lab_theme', 'include_url', 'inlining', 'jquery_url', 'jupyter_
↳ widgets_base_url', 'mathjax_url', 'metadata', 'output_extension', 'outputs', 'raw_
↳ mimetypes', 'require_js_url', 'theme', 'widget_renderer_url']

the actual figures are:
['output_13_1.png', 'output_16_0.png', 'output_18_1.png', 'output_3_0.png', 'output_5_0.
↳ png']
```

## 3.4 Custom Preprocessors

There are an endless number of transformations that you may want to apply to a notebook. In particularly complicated cases, you may want to actually create your own `Preprocessor`. Above, when we customized the list of preprocessors accepted by the `HTMLExporter`, we passed in a string – this can be any valid module name. So, if you create your own preprocessor, you can include it in that same list and it will be used by the exporter.

To create your own preprocessor, you will need to subclass from `nbconvert.preprocessors.Preprocessor` and overwrite either the `preprocess` and/or `preprocess_cell` methods.

## 3.5 Example

The following demonstration adds the ability to exclude a cell by index.

Note: injecting cells is similar, and won't be covered here. If you want to inject static content at the beginning/end of a notebook, use a custom template.

```
[11]: from traitlets import Integer
      from nbconvert.preprocessors import Preprocessor

      class PelicanSubCell(Preprocessor):
          """A Pelican specific preprocessor to remove some of the cells of a notebook"""

          # I could also read the cells from nb.metadata.pelican if someone wrote a JS_
          ↪extension,
          # but for now I'll stay with configurable value.
          start = Integer(0, help="first cell of notebook to be converted").tag(config=True)
          end = Integer(-1, help="last cell of notebook to be converted").tag(config=True)

          def preprocess(self, nb, resources):
              self.log.info("I'll keep only cells from %d to %d", self.start, self.end)
              nb.cells = nb.cells[self.start:self.end]
              return nb, resources
```

Here a Pelican exporter is created that takes `PelicanSubCell` preprocessors and a `config` object as parameters. This may seem redundant, but with the configuration system you can register an inactive preprocessor on all of the exporters and activate it from config files or the command line.

```
[12]: # Create a new config object that configures both the new preprocessor, as well as the_
      ↪exporter
      c = Config()
      c.PelicanSubCell.start = 4
      c.PelicanSubCell.end = 6
      c.RSTExporter.preprocessors = [PelicanSubCell]

      # Create our new, customized exporter that uses our custom preprocessor
      pelican = RSTExporter(config=c)

      # Process the notebook
      print(pelican.from_notebook_node(jake_notebook)[0])
```

Sometimes when showing schematic plots, this is the type of figure I want to display. But drawing it by hand is a pain: I'd rather just use

(continues on next page)

(continued from previous page)

matplotlib. The problem is, matplotlib is a bit too precise. Attempting to duplicate this figure in matplotlib leads to something like this:

```
.. code:: ipython3

    Image('http://jakevdp.github.com/figures/mpl_version.png')

.. image:: output_5_0.png
```

## 3.6 Programmatically creating templates

```
[13]: from jinja2 import DictLoader

dl = DictLoader({'footer':
'''
{% extends 'lab/index.html.j2' -%}

{% block footer %}
FOOOOOOOOTEEEEER
{% endblock footer %}
'''})

exportHTML = HTMLExporter(extra_loaders=[dl], template_file='footer')
(body, resources) = exportHTML.from_notebook_node(jake_notebook)
for l in body.split('\n')[-4:]:
    print(l)

</body>

FOOOOOOOOTEEEEER
```

## 3.7 Real World Uses

@jakevdp uses Pelican and Jupyter Notebook to blog. Pelican will use nbconvert programmatically to generate blog post. Have a look at [Pythonic Preambulations](#) for Jake's blog post.

@damianavila wrote the Nikola Plugin to [write blog post as Notebooks](#) and is developing a js-extension to publish notebooks via one click from the web app.

As @Mbussonn requested... easieeeeeer! Deploy your Nikola site with just a click in the IPython notebook! <http://t.co/860sJunZvj> cc @ralsina



— Damián Avila (@damian\_avila) August 21, 2013



## DEJAVU

Dejavu intends to be a tool to facilitate for Jupyter users to generate static outputs from their notebooks, mimicking the behavior of [voilà](#).

### 4.1 Running dejavu

Dejavu works exactly the same as nbconvert and you can use all command line options that you would with nbconvert. To run a default instance:

```
jupyter dejavu notebook.ipynb
```

In case you want to show code in addition to its output use the flag `--show-input`.

### 4.2 Configuring the Notebook for slides presentations

In case the user intends to do a slide presentation out of their Jupyter notebook it's recommended to use the `reveal` template. In order to obtain a better result from it's advised to use the slides metadatas available in the cells:

- In the notebook, select a cell and click on the “Property Inspector menu”

---

**Tip:** The “Property Inspector menu” can be located in the right side bar, its symbol contains two gears.

---

- Select a cell in the notebook
- In the Property Inspector menu select the cell's slide type:
  - Slide
  - Sub-Slide
  - Fragment
  - Skip
  - Notes
- Repeat the process for all cells



## LATEX CITATIONS

`nbconvert` now has support for LaTeX citations. With this capability you can:

- Manage citations using BibTeX.
- Cite those citations in Markdown cells using HTML data attributes.
- Have `nbconvert` generate proper LaTeX citations and run BibTeX.

For an example of how this works, please see the [citations example](#) in the [nbconvert-examples](#) repository.



## REMOVING CELLS, INPUTS, OR OUTPUTS

When converting Notebooks into other formats, it is possible to remove parts of a cell, or entire cells, using preprocessors. The notebook will remain unchanged, but the outputs will have certain pieces removed. Here are two primary ways to accomplish this.

### 6.1 Removing pieces of cells using cell tags

The most straightforward way to control which pieces of cells are removed is to use **cell tags**. These are single-string snippets of metadata that are stored in each cell's "tag" field. The *TagRemovePreprocessor* can be used to remove inputs, outputs, or entire cells.

For example, here is a configuration that uses a different tag for removing each part of a cell with the HTMLExporter. In this case, we demonstrate using the nbconvert Python API.

```
from traitlets.config import Config
import nbformat as nbformat
from nbconvert.exporters import HTMLExporter
from nbconvert.preprocessors import TagRemovePreprocessor

# Setup config
c = Config()

# Configure tag removal - be sure to tag your cells to remove using the
# words remove_cell to remove cells. You can also modify the code to use
# a different tag word
c.TagRemovePreprocessor.remove_cell_tags = ("remove_cell",)
c.TagRemovePreprocessor.remove_all_outputs_tags = ('remove_output',)
c.TagRemovePreprocessor.remove_input_tags = ('remove_input',)
c.TagRemovePreprocessor.enabled = True

# Configure and run out exporter
c.HTMLExporter.preprocessors = ["nbconvert.preprocessors.TagRemovePreprocessor"]

exporter = HTMLExporter(config=c)
exporter.register_preprocessor(TagRemovePreprocessor(config=c), True)

# Configure and run our exporter - returns a tuple - first element with html,
# second with notebook metadata
output = HTMLExporter(config=c).from_filename("your-notebook-file-path.ipynb")
```

(continues on next page)

(continued from previous page)

```
# Write to output html file
with open("your-output-file-name.html", "w") as f:
    f.write(output[0])
```

This additional example demonstrates using the CLI to remove cells with a certain cell tag

```
jupyter nbconvert mynotebook.ipynb --TagRemovePreprocessor.enabled=True --
↪TagRemovePreprocessor.remove_cell_tags remove_cell
```

## 6.2 Removing cells using Regular Expressions on cell content

Sometimes you'd rather remove cells based on their `_content_` rather than their tags. In this case, you can use the *RegexRemovePreprocessor*.

You initialize this preprocessor with a single `patterns` configuration, which is a list of strings. For each cell, this preprocessor checks whether the cell contents match any of the strings provided in `patterns`. If the contents match any of the patterns, the cell is removed from the notebook.

For example, execute the following command to convert a notebook to html and remove cells containing only whitespace:

```
jupyter nbconvert --RegexRemovePreprocessor.patterns="['\s*\Z']" mynotebook.ipynb
```

The command line argument sets the list of patterns to `'\s*\Z'` which matches an arbitrary number of whitespace characters followed by the end of the string.

See <https://regex101.com/> for an interactive guide to regular expressions (make sure to select the python flavor). See <https://docs.python.org/library/re.html> for the official regular expression documentation in python.



## EXECUTING NOTEBOOKS

Jupyter notebooks are often saved with output cells that have been cleared. `nbconvert` provides a convenient way to execute the input cells of an `.ipynb` notebook file and save the results, both input and output cells, as a `.ipynb` file.

In this section we show how to execute a `.ipynb` notebook document saving the result in notebook format. If you need to export notebooks to other formats, such as reStructured Text or Markdown (optionally executing them) see section *Using `nbconvert` as a library*.

Executing notebooks can be very helpful, for example, to run all notebooks in Python library in one step, or as a way to automate the data analysis in projects involving more than one notebook.

### 7.1 Executing notebooks from the command line

The same functionality of executing notebooks is exposed through a *command line interface* or a Python API interface. As an example, a notebook can be executed from the command line with:

```
jupyter nbconvert --to notebook --execute mynotebook.ipynb
```

### 7.2 Executing notebooks using the Python API interface

This section will illustrate the Python API interface.

#### 7.2.1 Example

Let's start with a complete quick example, leaving detailed explanations to the following sections.

**Import:** First we import `nbconvert` and the *`ExecutePreprocessor`* class:

```
import nbformat
from nbconvert.preprocessors import ExecutePreprocessor
```

**Load:** Assuming that `notebook_filename` contains the path of a notebook, we can load it with:

```
with open(notebook_filename) as f:
    nb = nbformat.read(f, as_version=4)
```

**Configure:** Next, we configure the notebook execution mode:

```
ep = ExecutePreprocessor(timeout=600, kernel_name='python3')
```

We specified two (optional) arguments `timeout` and `kernel_name`, which define respectively the cell execution time-out and the execution kernel.

The option to specify `kernel_name` is new in nbconvert 4.2. When not specified or when using nbconvert <4.2, the default Python kernel is chosen.

**Execute/Run (preprocess):** To actually run the notebook we call the method `preprocess()`:

```
ep.preprocess(nb, {'metadata': {'path': 'notebooks/'}})
```

Hopefully, we will not get any errors during the notebook execution (see the last section for error handling). Note that `path` specifies in which folder to execute the notebook.

**Save:** Finally, save the resulting notebook with:

```
with open('executed_notebook.ipynb', 'w', encoding='utf-8') as f:
    nbformat.write(nb, f)
```

That's all. Your executed notebook will be saved in the current folder in the file `executed_notebook.ipynb`.

## 7.3 Execution arguments (traitlets)

The arguments passed to `ExecutePreprocessor` are configuration options called **traitlets**. There are many cool things about traitlets. For example, they enforce the input type, and they can be accessed/modified as class attributes. Moreover, each traitlet is automatically exposed as command-line options. For example, we can pass the timeout from the command-line like this:

```
jupyter nbconvert --ExecutePreprocessor.timeout=600 --to notebook --execute mynotebook.
↪ ipynb
```

Let's now discuss in more detail the two traitlets we used.

The `timeout` traitlet defines the maximum time (in seconds) each notebook cell is allowed to run, if the execution takes longer an exception will be raised. The default is 30 s, so in cases of long-running cells you may want to specify an higher value. The `timeout` option can also be set to `None` or `-1` to remove any restriction on execution time.

The second traitlet, `kernel_name`, allows specifying the name of the kernel to be used for the execution. By default, the kernel name is obtained from the notebook metadata. The traitlet `kernel_name` allows specifying a user-defined kernel, overriding the value in the notebook metadata. A common use case is that of a Python 2/3 library which includes documentation/testing notebooks. These notebooks will specify either a `python2` or `python3` kernel in their metadata (depending on the kernel used the last time the notebook was saved). In reality, these notebooks will work on both Python 2 and Python 3, and, for testing, it is important to be able to execute them programmatically on both versions. Here the traitlet `kernel_name` helps simplify and maintain consistency: we can just run a notebook twice, specifying first “python2” and then “python3” as the kernel name.

## 7.4 Handling errors and exceptions

In the previous sections we saw how to save an executed notebook, assuming there are no execution errors. But, what if there are errors?

### 7.4.1 Execution until first error

An error during the notebook execution, by default, will stop the execution and raise a `CellExecutionError`. Conveniently, the source cell causing the error and the original error name and message are also printed. After an error, we can still save the notebook as before:

```
with open('executed_notebook.ipynb', mode='w', encoding='utf-8') as f:
    nbformat.write(nb, f)
```

The saved notebook contains the output up until the failing cell, and includes a full stack-trace and error (which can help debugging).

### 7.4.2 Handling errors

A useful pattern to execute notebooks while handling errors is the following:

```
from nbconvert.preprocessors import CellExecutionError

try:
    out = ep.preprocess(nb, {'metadata': {'path': run_path}})
except CellExecutionError:
    out = None
    msg = 'Error executing the notebook "%s".\n\n' % notebook_filename
    msg += 'See notebook "%s" for the traceback.' % notebook_filename_out
    print(msg)
    raise
finally:
    with open(notebook_filename_out, mode='w', encoding='utf-8') as f:
        nbformat.write(nb, f)
```

This will save the executed notebook regardless of execution errors. In case of errors, however, an additional message is printed and the `CellExecutionError` is raised. The message directs the user to the saved notebook for further inspection.

### 7.4.3 Execute and save all errors

As a last scenario, it is sometimes useful to execute notebooks which raise exceptions, for example to show an error condition. In this case, instead of stopping the execution on the first error, we can keep executing the notebook using the traitlet `allow_errors` (default is `False`). With `allow_errors=True`, the notebook is executed until the end, regardless of any error encountered during the execution. The output notebook, will contain the stack-traces and error messages for **all** the cells raising exceptions.

## 7.5 Widget state

If your notebook contains any [Jupyter Widgets](#), the state of all the widgets can be stored in the notebook's metadata. This allows rendering of the live widgets on for instance nbviewer, or when converting to html.

We can tell nbconvert to not store the state using the `store_widget_state` argument:

```
jupyter nbconvert --ExecutePreprocessor.store_widget_state=False --to notebook --execute_↵
↵mynotebook.ipynb
```

This widget rendering is not performed against a browser during execution, so only widget default states or states manipulated via user code will be calculated during execution. `%%javascript` cells will execute upon notebook rendering, enabling complex interactions to function as expected when viewed by a UI.

If you can't view widget results after execution, you may need to select *File* → *Trust Notebook* in the menu.

## CONFIGURATION OPTIONS

Configuration options may be set in a file, `~/.jupyter/jupyter_nbconvert_config.py`, or at the command line when starting nbconvert, i.e. `jupyter nbconvert --Application.log_level=10`.

The most specific setting will always be used. For example, the `LatexExporter` and the `HTMLExporter` both inherit from `TemplateExporter`. With the following config

```
c.TemplateExporter.exclude_input_prompt = False # The default
c.PDFExporter.exclude_input_prompt = True
```

input prompts will not appear when converting to PDF, but they will appear when exporting to HTML.

### 8.1 CLI Flags and Aliases

The dynamic loading of exporters can be disabled by setting the environment variable `NBCONVERT_DISABLE_CONFIG_EXPORTERS`. This causes all exporters to be loaded regardless of the value of their `enabled` attribute.

When using Nbconvert from the command line, a number of aliases and flags are defined as shortcuts to configuration options for convenience.

The following flags are defined:

**debug** set log level to logging.DEBUG (maximize logging output)

Long Form: `{'Application': {'log_level': 10}}`

**show-config** Show the application's configuration (human-readable format)

Long Form: `{'Application': {'show_config': True}}`

**show-config-json** Show the application's configuration (json format)

Long Form: `{'Application': {'show_config_json': True}}`

**generate-config** generate default config file

Long Form: `{'JupyterApp': {'generate_config': True}}`

**y** Answer yes to any questions instead of prompting.

Long Form: `{'JupyterApp': {'answer_yes': True}}`

**execute** Execute the notebook prior to export.

Long Form: `{'ExecutePreprocessor': {'enabled': True}}`

**allow-errors** Continue notebook execution even if one of the cells throws an error and include the error message in the cell output (the default behaviour is to abort conversion). This flag is only relevant if ‘–execute’ was specified, too.

Long Form: {‘ExecutePreprocessor’: {‘allow\_errors’: True}}

**stdin** read a single notebook file from stdin. Write the resulting notebook with default basename ‘notebook.\*’

Long Form: {‘NbConvertApp’: {‘from\_stdin’: True}}

**stdout** Write notebook output to stdout instead of files.

Long Form: {‘NbConvertApp’: {‘writer\_class’: ‘StdoutWriter’}}

**inplace** Run nbconvert in place, overwriting the existing notebook (only relevant when converting to notebook format)

Long Form: {‘NbConvertApp’: {‘use\_output\_suffix’: False, ‘export\_format’: ‘notebook’, ‘FilesWriter’: {‘build\_directory’: ‘’}}}

**clear-output** Clear output of current file and save in place, overwriting the existing notebook.

Long Form: {‘NbConvertApp’: {‘use\_output\_suffix’: False, ‘export\_format’: ‘notebook’, ‘FilesWriter’: {‘build\_directory’: ‘’}, ‘ClearOutputPreprocessor’: {‘enabled’: True}}}

**no-prompt** Exclude input and output prompts from converted document.

Long Form: {‘TemplateExporter’: {‘exclude\_input\_prompt’: True, ‘exclude\_output\_prompt’: True}}

**no-input** Exclude input cells and output prompts from converted document. This mode is ideal for generating code-free reports.

Long Form: {‘TemplateExporter’: {‘exclude\_output\_prompt’: True, ‘exclude\_input’: True, ‘exclude\_input\_prompt’: True}}

**allow-chromium-download** Whether to allow downloading chromium if no suitable version is found on the system.

Long Form: {‘WebPDFExporter’: {‘allow\_chromium\_download’: True}}

**disable-chromium-sandbox** Disable chromium security sandbox when converting to PDF.

Long Form: {‘WebPDFExporter’: {‘disable\_sandbox’: True}}

**show-input** Shows code input. This flag is only useful for dejavu users.

Long Form: {‘TemplateExporter’: {‘exclude\_input’: False}}

**embed-images** Embed the images as base64 dataurls in the output. This flag is only useful for the HTML/WebPDF/Slides exports.

Long Form: {‘HTMLExporter’: {‘embed\_images’: True}}

The following aliases are defined:

**log-level** (Application.log\_level)

**config** (JupyterApp.config\_file)

**to** (NbConvertApp.export\_format)

**template** (TemplateExporter.template\_name)

**template-file** (TemplateExporter.template\_file)

**theme** (HTMLExporter.theme)

**writer** (NbConvertApp.writer\_class)

**post** (NbConvertApp.postprocessor\_class)

**output** (NbConvertApp.output\_base)  
**output-dir** (FilesWriter.build\_directory)  
**reveal-prefix** (SlidesExporter.reveal\_url\_prefix)  
**nbformat** (NotebookExporter.nbformat\_version)

## 8.2 App Options

**Application.log\_datefmt : Unicode** Default: '%Y-%m-%d %H:%M:%S'

The date format used by logging formatters for %(asctime)s

**Application.log\_format : Unicode** Default: '%[(name)s]%(highlevel)s %(message)s'

The Logging format template

**Application.log\_level : any of 0 ``| ``10 ``| ``20 ``| ``30 ``| ``40 ``| ``50 ``| 'DEBUG' | 'INFO' | 'WARN' | 'ERROR' | 'CRITICAL'**  
 Default: 30

Set the log level by value or name.

**Application.show\_config : Bool** Default: False

Instead of starting the Application, dump configuration to stdout

**Application.show\_config\_json : Bool** Default: False

Instead of starting the Application, dump configuration to stdout (as JSON)

**JupyterApp.answer\_yes : Bool** Default: False

Answer yes to any prompts.

**JupyterApp.config\_file : Unicode** Default: ''

Full path of a config file.

**JupyterApp.config\_file\_name : Unicode** Default: ''

Specify a config file to load.

**JupyterApp.generate\_config : Bool** Default: False

Generate default config file.

**JupyterApp.log\_datefmt : Unicode** Default: '%Y-%m-%d %H:%M:%S'

The date format used by logging formatters for %(asctime)s

**JupyterApp.log\_format : Unicode** Default: '%[(name)s]%(highlevel)s %(message)s'

The Logging format template

**JupyterApp.log\_level : any of 0 ``| ``10 ``| ``20 ``| ``30 ``| ``40 ``| ``50 ``| 'DEBUG' | 'INFO' | 'WARN' | 'ERROR' | 'CRITICAL'**  
 Default: 30

Set the log level by value or name.

**JupyterApp.show\_config : Bool** Default: False

Instead of starting the Application, dump configuration to stdout

**JupyterApp.show\_config\_json : Bool** Default: False

Instead of starting the Application, dump configuration to stdout (as JSON)

**NbConvertApp.answer\_yes : Bool** Default: False

Answer yes to any prompts.

**NbConvertApp.config\_file : Unicode** Default: ''

Full path of a config file.

**NbConvertApp.config\_file\_name : Unicode** Default: ''

Specify a config file to load.

**NbConvertApp.export\_format : Unicode** Default: ''

**The export format to be used, either one of the built-in formats** ['asciidoc', 'custom', 'html', 'latex', 'markdown', 'notebook', 'pdf', 'python', 'rst', 'script', 'slides', 'webpdf'] or a dotted object name that represents the import path for an `Exporter` class

**NbConvertApp.from\_stdin : Bool** Default: False

read a single notebook from stdin.

**NbConvertApp.generate\_config : Bool** Default: False

Generate default config file.

**NbConvertApp.log\_datefmt : Unicode** Default: '%Y-%m-%d %H:%M:%S'

The date format used by logging formatters for %(asctime)s

**NbConvertApp.log\_format : Unicode** Default: '%[(name)s]%(highlevel)s %(message)s'

The Logging format template

**NbConvertApp.log\_level : any of 0 `` | ``10 `` | ``20 `` | ``30 `` | ``40 `` | ``50 `` | 'DEBUG' | 'INFO' | 'WARN' | 'ERROR' | 'CRITICAL']**  
Default: 30

Set the log level by value or name.

**NbConvertApp.notebooks : List** Default: []

**List of notebooks to convert.** Wildcards are supported. Filenames passed positionally will be added to the list.

**NbConvertApp.output\_base : Unicode** Default: ''

**overwrite base name use for output files.** can only be used when converting one notebook at a time.

**NbConvertApp.output\_files\_dir : Unicode** Default: '{notebook\_name}\_files'

**Directory to copy extra files (figures) to.** '{notebook\_name}' in the string will be converted to notebook base-name.

**NbConvertApp.postprocessor\_class : DottedOrNone** Default: ''

**PostProcessor class used to write the** results of the conversion

**NbConvertApp.show\_config : Bool** Default: False

Instead of starting the Application, dump configuration to stdout

**NbConvertApp.show\_config\_json : Bool** Default: False

Instead of starting the Application, dump configuration to stdout (as JSON)

**NbConvertApp.use\_output\_suffix : Bool** Default: True

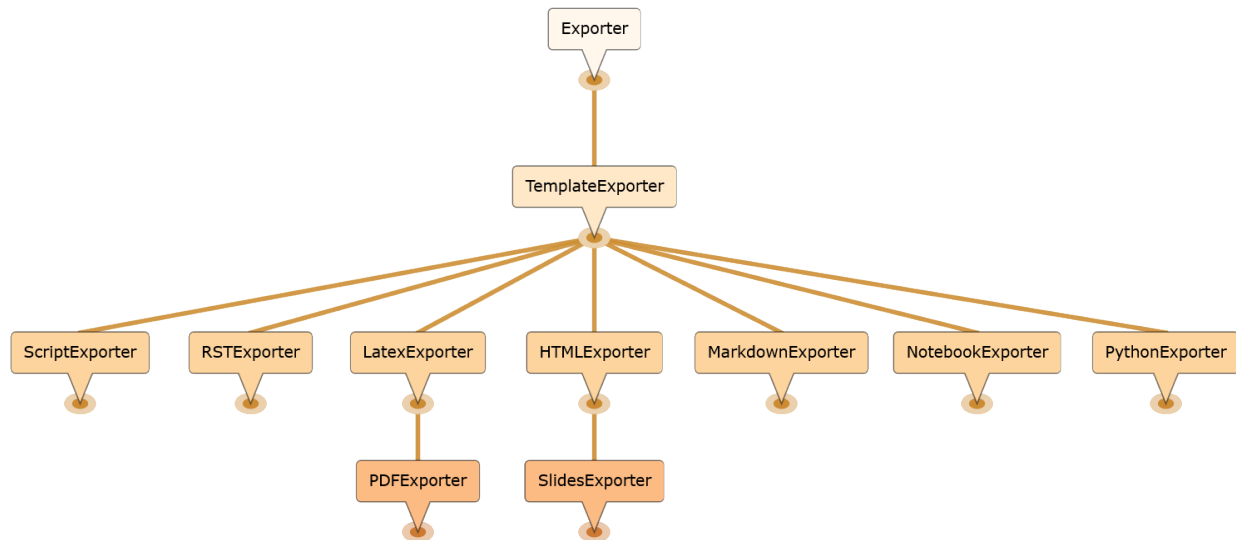
**Whether to apply a suffix prior to the extension (only relevant** when converting to notebook format). The suffix is determined by the exporter, and is usually '.nbconvert'.

**NbConvertApp.writer\_class : DottedObjectName** Default: 'FilesWriter'



**Writer** class used to write the results of the conversion

## 8.3 Exporter Options



**Exporter.default\_preprocessors** : List Default: `['nbconvert.preprocessors.TagRemovePreprocessor', 'nbconvert....`

List of preprocessors available by default, by name, namespace, instance, or type.

**Exporter.enabled** : Bool Default: True

Disable this exporter (and any exporters inherited from it).

**Exporter.file\_extension** : FilenameExtension Default: ''

Extension of the file that should be written to disk

**Exporter.optimistic\_validation** : Bool Default: False

Reduces the number of validation steps so that it only occurs after all preprocessors have run.

**Exporter.preprocessors** : List Default: []

List of preprocessors, by name or namespace, to enable.

**TemplateExporter.default\_preprocessors** : List Default: `['nbconvert.preprocessors.TagRemovePreprocessor', 'nbconvert....`

List of preprocessors available by default, by name, namespace, instance, or type.

**TemplateExporter.enabled** : Bool Default: True

Disable this exporter (and any exporters inherited from it).

**TemplateExporter.exclude\_code\_cell** : Bool Default: False

This allows you to exclude code cells from all templates if set to True.

**TemplateExporter.exclude\_input** : Bool Default: False

This allows you to exclude code cell inputs from all templates if set to True.

**TemplateExporter.exclude\_input\_prompt : Bool** Default: False

This allows you to exclude input prompts from all templates if set to True.

**TemplateExporter.exclude\_markdown : Bool** Default: False

This allows you to exclude markdown cells from all templates if set to True.

**TemplateExporter.exclude\_output : Bool** Default: False

This allows you to exclude code cell outputs from all templates if set to True.

**TemplateExporter.exclude\_output\_prompt : Bool** Default: False

This allows you to exclude output prompts from all templates if set to True.

**TemplateExporter.exclude\_output\_stdin : Bool** Default: True

This allows you to exclude output of stdin stream from lab template if set to True.

**TemplateExporter.exclude\_raw : Bool** Default: False

This allows you to exclude raw cells from all templates if set to True.

**TemplateExporter.exclude\_unknown : Bool** Default: False

This allows you to exclude unknown cells from all templates if set to True.

**TemplateExporter.extra\_template\_basedirs : List** Default: []

No description

**TemplateExporter.extra\_template\_paths : List** Default: []

No description

**TemplateExporter.file\_extension : FilenameExtension** Default: ''

Extension of the file that should be written to disk

**TemplateExporter.filters : Dict** Default: {}

Dictionary of filters, by name and namespace, to add to the Jinja environment.

**TemplateExporter.optimistic\_validation : Bool** Default: False

Reduces the number of validation steps so that it only occurs after all preprocessors have run.

**TemplateExporter.preprocessors : List** Default: []

List of preprocessors, by name or namespace, to enable.

**TemplateExporter.raw\_mimetypes : List** Default: []

formats of raw cells to be included in this Exporter's output.

**TemplateExporter.template\_extension : Unicode** Default: ''

No description

**TemplateExporter.template\_file : Unicode** Default: None

Name of the template file to use

**TemplateExporter.template\_name : Unicode** Default: ''

Name of the template to use

**TemplateExporter.template\_paths : List** Default: [' . ']

No description

**ASCIIDocExporter.default\_preprocessors : List** Default: `['nbconvert.preprocessors.TagRemovePreprocessor', 'nbconvert....`

List of preprocessors available by default, by name, namespace, instance, or type.

**ASCIIDocExporter.enabled : Bool** Default: `True`

Disable this exporter (and any exporters inherited from it).

**ASCIIDocExporter.exclude\_code\_cell : Bool** Default: `False`

This allows you to exclude code cells from all templates if set to `True`.

**ASCIIDocExporter.exclude\_input : Bool** Default: `False`

This allows you to exclude code cell inputs from all templates if set to `True`.

**ASCIIDocExporter.exclude\_input\_prompt : Bool** Default: `False`

This allows you to exclude input prompts from all templates if set to `True`.

**ASCIIDocExporter.exclude\_markdown : Bool** Default: `False`

This allows you to exclude markdown cells from all templates if set to `True`.

**ASCIIDocExporter.exclude\_output : Bool** Default: `False`

This allows you to exclude code cell outputs from all templates if set to `True`.

**ASCIIDocExporter.exclude\_output\_prompt : Bool** Default: `False`

This allows you to exclude output prompts from all templates if set to `True`.

**ASCIIDocExporter.exclude\_output\_stdin : Bool** Default: `True`

This allows you to exclude output of stdin stream from lab template if set to `True`.

**ASCIIDocExporter.exclude\_raw : Bool** Default: `False`

This allows you to exclude raw cells from all templates if set to `True`.

**ASCIIDocExporter.exclude\_unknown : Bool** Default: `False`

This allows you to exclude unknown cells from all templates if set to `True`.

**ASCIIDocExporter.extra\_template\_basedirs : List** Default: `[]`

No description

**ASCIIDocExporter.extra\_template\_paths : List** Default: `[]`

No description

**ASCIIDocExporter.file\_extension : FilenameExtension** Default: `''`

Extension of the file that should be written to disk

**ASCIIDocExporter.filters : Dict** Default: `{}`

Dictionary of filters, by name and namespace, to add to the Jinja environment.

**ASCIIDocExporter.optimistic\_validation : Bool** Default: `False`

Reduces the number of validation steps so that it only occurs after all preprocessors have run.

**ASCIIDocExporter.preprocessors : List** Default: `[]`

List of preprocessors, by name or namespace, to enable.

**ASCIIDocExporter.raw\_mimetypes : List** Default: []

formats of raw cells to be included in this Exporter's output.

**ASCIIDocExporter.template\_extension : Unicode** Default: ''

No description

**ASCIIDocExporter.template\_file : Unicode** Default: None

Name of the template file to use

**ASCIIDocExporter.template\_name : Unicode** Default: ''

Name of the template to use

**ASCIIDocExporter.template\_paths : List** Default: ['.']

No description

**HTMLExporter.anchor\_link\_text : Unicode** Default: '¶'

The text used as the text for anchor links.

**HTMLExporter.default\_preprocessors : List** Default: ['nbconvert.preprocessors.TagRemovePreprocessor', 'nbconvert....']

List of preprocessors available by default, by name, namespace, instance, or type.

**HTMLExporter.embed\_images : Bool** Default: False

Whether or not to embed images as base64 in markdown cells.

**HTMLExporter.enabled : Bool** Default: True

Disable this exporter (and any exporters inherited from it).

**HTMLExporter.exclude\_anchor\_links : Bool** Default: False

If anchor links should be included or not.

**HTMLExporter.exclude\_code\_cell : Bool** Default: False

This allows you to exclude code cells from all templates if set to True.

**HTMLExporter.exclude\_input : Bool** Default: False

This allows you to exclude code cell inputs from all templates if set to True.

**HTMLExporter.exclude\_input\_prompt : Bool** Default: False

This allows you to exclude input prompts from all templates if set to True.

**HTMLExporter.exclude\_markdown : Bool** Default: False

This allows you to exclude markdown cells from all templates if set to True.

**HTMLExporter.exclude\_output : Bool** Default: False

This allows you to exclude code cell outputs from all templates if set to True.

**HTMLExporter.exclude\_output\_prompt : Bool** Default: False

This allows you to exclude output prompts from all templates if set to True.

**HTMLExporter.exclude\_output\_stdin : Bool** Default: True

This allows you to exclude output of stdin stream from lab template if set to True.

**HTMLExporter.exclude\_raw : Bool** Default: False

This allows you to exclude raw cells from all templates if set to True.

**HTMLExporter.exclude\_unknown : Bool** Default: False

This allows you to exclude unknown cells from all templates if set to True.

**HTMLExporter.extra\_template\_basedirs : List** Default: []

No description

**HTMLExporter.extra\_template\_paths : List** Default: []

No description

**HTMLExporter.file\_extension : FilenameExtension** Default: ''

Extension of the file that should be written to disk

**HTMLExporter.filters : Dict** Default: {}

Dictionary of filters, by name and namespace, to add to the Jinja environment.

**HTMLExporter.html\_manager\_semver\_range : Unicode** Default: '\*'

Semver range for Jupyter widgets HTML manager

**HTMLExporter.jquery\_url : Unicode** Default: 'https://cdnjs.cloudflare.com/ajax/libs/jquery/2.0.3/jquery.m...'

URL to load jQuery from.

Defaults to loading from cdnjs.

**HTMLExporter.jupyter\_widgets\_base\_url : Unicode** Default: 'https://unpkg.com/'

URL base for Jupyter widgets

**HTMLExporter.mathjax\_url : Unicode** Default: 'https://cdnjs.cloudflare.com/ajax/libs/mathjax/2.7.7/latest...'

URL to load Mathjax from.

Defaults to loading from cdnjs.

**HTMLExporter.optimistic\_validation : Bool** Default: False

Reduces the number of validation steps so that it only occurs after all preprocessors have run.

**HTMLExporter.preprocessors : List** Default: []

List of preprocessors, by name or namespace, to enable.

**HTMLExporter.raw\_mimetypes : List** Default: []

formats of raw cells to be included in this Exporter's output.

**HTMLExporter.require\_js\_url : Unicode** Default: 'https://cdnjs.cloudflare.com/ajax/libs/require.js/2.1.10/req...'

URL to load require.js from.

Defaults to loading from cdnjs.

**HTMLExporter.template\_extension : Unicode** Default: ''

No description

**HTMLExporter.template\_file : Unicode** Default: None

Name of the template file to use

**HTMLExporter.template\_name : Unicode** Default: ''

Name of the template to use

**HTMLExporter.template\_paths : List** Default: ['.']

No description

**HTMLExporter.theme : Unicode** Default: 'light'

Template specific theme(e.g. the name of a JupyterLab CSS theme distributed as prebuilt extension for the lab template)

**HTMLExporter.widget\_renderer\_url : Unicode** Default: ''

Full URL for Jupyter widgets

**LatexExporter.default\_preprocessors : List** Default: ['nbconvert.preprocessors.TagRemovePreprocessor', 'nbconvert....']

List of preprocessors available by default, by name, namespace, instance, or type.

**LatexExporter.enabled : Bool** Default: True

Disable this exporter (and any exporters inherited from it).

**LatexExporter.exclude\_code\_cell : Bool** Default: False

This allows you to exclude code cells from all templates if set to True.

**LatexExporter.exclude\_input : Bool** Default: False

This allows you to exclude code cell inputs from all templates if set to True.

**LatexExporter.exclude\_input\_prompt : Bool** Default: False

This allows you to exclude input prompts from all templates if set to True.

**LatexExporter.exclude\_markdown : Bool** Default: False

This allows you to exclude markdown cells from all templates if set to True.

**LatexExporter.exclude\_output : Bool** Default: False

This allows you to exclude code cell outputs from all templates if set to True.

**LatexExporter.exclude\_output\_prompt : Bool** Default: False

This allows you to exclude output prompts from all templates if set to True.

**LatexExporter.exclude\_output\_stdin : Bool** Default: True

This allows you to exclude output of stdin stream from lab template if set to True.

**LatexExporter.exclude\_raw : Bool** Default: False

This allows you to exclude raw cells from all templates if set to True.

**LatexExporter.exclude\_unknown : Bool** Default: False

This allows you to exclude unknown cells from all templates if set to True.

**LatexExporter.extra\_template\_basedirs : List** Default: []

No description

**LatexExporter.extra\_template\_paths : List** Default: []

No description

**LatexExporter.file\_extension : FilenameExtension** Default: ''

Extension of the file that should be written to disk

**LatexExporter.filters : Dict** Default: {}

Dictionary of filters, by name and namespace, to add to the Jinja environment.

**LatexExporter.optimistic\_validation : Bool** Default: False

Reduces the number of validation steps so that it only occurs after all preprocessors have run.

**LatexExporter.preprocessors : List** Default: []

List of preprocessors, by name or namespace, to enable.

**LatexExporter.raw\_mimetypes : List** Default: []

formats of raw cells to be included in this Exporter's output.

**LatexExporter.template\_extension : Unicode** Default: ''

No description

**LatexExporter.template\_file : Unicode** Default: None

Name of the template file to use

**LatexExporter.template\_name : Unicode** Default: ''

Name of the template to use

**LatexExporter.template\_paths : List** Default: ['.']

No description

**MarkdownExporter.default\_preprocessors : List** Default: ['nbconvert.preprocessors.TagRemovePreprocessor', 'nbconvert....']

List of preprocessors available by default, by name, namespace, instance, or type.

**MarkdownExporter.enabled : Bool** Default: True

Disable this exporter (and any exporters inherited from it).

**MarkdownExporter.exclude\_code\_cell : Bool** Default: False

This allows you to exclude code cells from all templates if set to True.

**MarkdownExporter.exclude\_input : Bool** Default: False

This allows you to exclude code cell inputs from all templates if set to True.

**MarkdownExporter.exclude\_input\_prompt : Bool** Default: False

This allows you to exclude input prompts from all templates if set to True.

**MarkdownExporter.exclude\_markdown : Bool** Default: False

This allows you to exclude markdown cells from all templates if set to True.

**MarkdownExporter.exclude\_output : Bool** Default: False

This allows you to exclude code cell outputs from all templates if set to True.

**MarkdownExporter.exclude\_output\_prompt : Bool** Default: False

This allows you to exclude output prompts from all templates if set to True.

**MarkdownExporter.exclude\_output\_stdin : Bool** Default: True

This allows you to exclude output of stdin stream from lab template if set to True.

**MarkdownExporter.exclude\_raw : Bool** Default: False

This allows you to exclude raw cells from all templates if set to True.

**MarkdownExporter.exclude\_unknown : Bool** Default: False

This allows you to exclude unknown cells from all templates if set to True.

**MarkdownExporter.extra\_template\_basedirs : List** Default: []

No description

**MarkdownExporter.extra\_template\_paths : List** Default: []

No description

**MarkdownExporter.file\_extension : FilenameExtension** Default: ''

Extension of the file that should be written to disk

**MarkdownExporter.filters : Dict** Default: {}

Dictionary of filters, by name and namespace, to add to the Jinja environment.

**MarkdownExporter.optimistic\_validation : Bool** Default: False

Reduces the number of validation steps so that it only occurs after all preprocessors have run.

**MarkdownExporter.preprocessors : List** Default: []

List of preprocessors, by name or namespace, to enable.

**MarkdownExporter.raw\_mimetypes : List** Default: []

formats of raw cells to be included in this Exporter's output.

**MarkdownExporter.template\_extension : Unicode** Default: ''

No description

**MarkdownExporter.template\_file : Unicode** Default: None

Name of the template file to use

**MarkdownExporter.template\_name : Unicode** Default: ''

Name of the template to use

**MarkdownExporter.template\_paths : List** Default: ['.']

No description

**NotebookExporter.default\_preprocessors : List** Default: ['nbconvert.preprocessors.TagRemovePreprocessor', 'nbconvert....']

List of preprocessors available by default, by name, namespace, instance, or type.

**NotebookExporter.enabled : Bool** Default: True

Disable this exporter (and any exporters inherited from it).



**NotebookExporter.file\_extension : FilenameExtension** Default: ''

Extension of the file that should be written to disk

**NotebookExporter.nbformat\_version : any of 1``|``2``|``3``|``4** Default: 4

**The nbformat version to write.** Use this to downgrade notebooks.

**NotebookExporter.optimistic\_validation : Bool** Default: False

Reduces the number of validation steps so that it only occurs after all preprocessors have run.

**NotebookExporter.preprocessors : List** Default: []

List of preprocessors, by name or namespace, to enable.

**PDFExporter.bib\_command : List** Default: ['bibtex', '{filename}']

Shell command used to run bibtex.

**PDFExporter.default\_preprocessors : List** Default: ['nbconvert.preprocessors.TagRemovePreprocessor', 'nbconvert....']

**List of preprocessors available by default, by name, namespace,** instance, or type.

**PDFExporter.enabled : Bool** Default: True

Disable this exporter (and any exporters inherited from it).

**PDFExporter.exclude\_code\_cell : Bool** Default: False

This allows you to exclude code cells from all templates if set to True.

**PDFExporter.exclude\_input : Bool** Default: False

This allows you to exclude code cell inputs from all templates if set to True.

**PDFExporter.exclude\_input\_prompt : Bool** Default: False

This allows you to exclude input prompts from all templates if set to True.

**PDFExporter.exclude\_markdown : Bool** Default: False

This allows you to exclude markdown cells from all templates if set to True.

**PDFExporter.exclude\_output : Bool** Default: False

This allows you to exclude code cell outputs from all templates if set to True.

**PDFExporter.exclude\_output\_prompt : Bool** Default: False

This allows you to exclude output prompts from all templates if set to True.

**PDFExporter.exclude\_output\_stdin : Bool** Default: True

This allows you to exclude output of stdin stream from lab template if set to True.

**PDFExporter.exclude\_raw : Bool** Default: False

This allows you to exclude raw cells from all templates if set to True.

**PDFExporter.exclude\_unknown : Bool** Default: False

This allows you to exclude unknown cells from all templates if set to True.

**PDFExporter.extra\_template\_basedirs : List** Default: []

No description

**PDFExporter.extra\_template\_paths : List** Default: []

No description

**PDFExporter.file\_extension : FilenameExtension** Default: ''

Extension of the file that should be written to disk

**PDFExporter.filters : Dict** Default: {}

Dictionary of filters, by name and namespace, to add to the Jinja environment.

**PDFExporter.latex\_command : List** Default: ['xelatex', '{filename}', '-quiet']

Shell command used to compile latex.

**PDFExporter.latex\_count : Int** Default: 3

How many times latex will be called.

**PDFExporter.optimistic\_validation : Bool** Default: False

Reduces the number of validation steps so that it only occurs after all preprocessors have run.

**PDFExporter.preprocessors : List** Default: []

List of preprocessors, by name or namespace, to enable.

**PDFExporter.raw\_mimetypes : List** Default: []

formats of raw cells to be included in this Exporter's output.

**PDFExporter.template\_extension : Unicode** Default: ''

No description

**PDFExporter.template\_file : Unicode** Default: None

Name of the template file to use

**PDFExporter.template\_name : Unicode** Default: ''

Name of the template to use

**PDFExporter.template\_paths : List** Default: ['.']

No description

**PDFExporter.verbose : Bool** Default: False

Whether to display the output of latex commands.

**PythonExporter.default\_preprocessors : List** Default: ['nbconvert.preprocessors.TagRemovePreprocessor', 'nbconvert....']

List of preprocessors available by default, by name, namespace, instance, or type.

**PythonExporter.enabled : Bool** Default: True

Disable this exporter (and any exporters inherited from it).

**PythonExporter.exclude\_code\_cell : Bool** Default: False

This allows you to exclude code cells from all templates if set to True.

**PythonExporter.exclude\_input : Bool** Default: False

This allows you to exclude code cell inputs from all templates if set to True.

**PythonExporter.exclude\_input\_prompt : Bool** Default: False

This allows you to exclude input prompts from all templates if set to True.

**PythonExporter.exclude\_markdown : Bool** Default: False

This allows you to exclude markdown cells from all templates if set to True.

**PythonExporter.exclude\_output : Bool** Default: False

This allows you to exclude code cell outputs from all templates if set to True.

**PythonExporter.exclude\_output\_prompt : Bool** Default: False

This allows you to exclude output prompts from all templates if set to True.

**PythonExporter.exclude\_output\_stdin : Bool** Default: True

This allows you to exclude output of stdin stream from lab template if set to True.

**PythonExporter.exclude\_raw : Bool** Default: False

This allows you to exclude raw cells from all templates if set to True.

**PythonExporter.exclude\_unknown : Bool** Default: False

This allows you to exclude unknown cells from all templates if set to True.

**PythonExporter.extra\_template\_basedirs : List** Default: []

No description

**PythonExporter.extra\_template\_paths : List** Default: []

No description

**PythonExporter.file\_extension : FilenameExtension** Default: ''

Extension of the file that should be written to disk

**PythonExporter.filters : Dict** Default: {}

Dictionary of filters, by name and namespace, to add to the Jinja environment.

**PythonExporter.optimistic\_validation : Bool** Default: False

Reduces the number of validation steps so that it only occurs after all preprocessors have run.

**PythonExporter.preprocessors : List** Default: []

List of preprocessors, by name or namespace, to enable.

**PythonExporter.raw\_mimetypes : List** Default: []

formats of raw cells to be included in this Exporter's output.

**PythonExporter.template\_extension : Unicode** Default: ''

No description

**PythonExporter.template\_file : Unicode** Default: None

Name of the template file to use

**PythonExporter.template\_name : Unicode** Default: ''

Name of the template to use

**PythonExporter.template\_paths : List** Default: ['.']

No description

**RSTExporter.default\_preprocessors : List** Default: `['nbconvert.preprocessors.TagRemovePreprocessor', 'nbconvert....`

List of preprocessors available by default, by name, namespace, instance, or type.

**RSTExporter.enabled : Bool** Default: `True`

Disable this exporter (and any exporters inherited from it).

**RSTExporter.exclude\_code\_cell : Bool** Default: `False`

This allows you to exclude code cells from all templates if set to `True`.

**RSTExporter.exclude\_input : Bool** Default: `False`

This allows you to exclude code cell inputs from all templates if set to `True`.

**RSTExporter.exclude\_input\_prompt : Bool** Default: `False`

This allows you to exclude input prompts from all templates if set to `True`.

**RSTExporter.exclude\_markdown : Bool** Default: `False`

This allows you to exclude markdown cells from all templates if set to `True`.

**RSTExporter.exclude\_output : Bool** Default: `False`

This allows you to exclude code cell outputs from all templates if set to `True`.

**RSTExporter.exclude\_output\_prompt : Bool** Default: `False`

This allows you to exclude output prompts from all templates if set to `True`.

**RSTExporter.exclude\_output\_stdin : Bool** Default: `True`

This allows you to exclude output of stdin stream from lab template if set to `True`.

**RSTExporter.exclude\_raw : Bool** Default: `False`

This allows you to exclude raw cells from all templates if set to `True`.

**RSTExporter.exclude\_unknown : Bool** Default: `False`

This allows you to exclude unknown cells from all templates if set to `True`.

**RSTExporter.extra\_template\_basedirs : List** Default: `[]`

No description

**RSTExporter.extra\_template\_paths : List** Default: `[]`

No description

**RSTExporter.file\_extension : FilenameExtension** Default: `''`

Extension of the file that should be written to disk

**RSTExporter.filters : Dict** Default: `{}`

Dictionary of filters, by name and namespace, to add to the Jinja environment.

**RSTExporter.optimistic\_validation : Bool** Default: `False`

Reduces the number of validation steps so that it only occurs after all preprocessors have run.

**RSTExporter.preprocessors : List** Default: `[]`

List of preprocessors, by name or namespace, to enable.

**RSTExporter.raw\_mimetypes : List** Default: []

formats of raw cells to be included in this Exporter's output.

**RSTExporter.template\_extension : Unicode** Default: ''

No description

**RSTExporter.template\_file : Unicode** Default: None

Name of the template file to use

**RSTExporter.template\_name : Unicode** Default: ''

Name of the template to use

**RSTExporter.template\_paths : List** Default: ['.']

No description

**ScriptExporter.default\_preprocessors : List** Default: ['nbconvert.preprocessors.TagRemovePreprocessor', 'nbconvert....']

List of preprocessors available by default, by name, namespace, instance, or type.

**ScriptExporter.enabled : Bool** Default: True

Disable this exporter (and any exporters inherited from it).

**ScriptExporter.exclude\_code\_cell : Bool** Default: False

This allows you to exclude code cells from all templates if set to True.

**ScriptExporter.exclude\_input : Bool** Default: False

This allows you to exclude code cell inputs from all templates if set to True.

**ScriptExporter.exclude\_input\_prompt : Bool** Default: False

This allows you to exclude input prompts from all templates if set to True.

**ScriptExporter.exclude\_markdown : Bool** Default: False

This allows you to exclude markdown cells from all templates if set to True.

**ScriptExporter.exclude\_output : Bool** Default: False

This allows you to exclude code cell outputs from all templates if set to True.

**ScriptExporter.exclude\_output\_prompt : Bool** Default: False

This allows you to exclude output prompts from all templates if set to True.

**ScriptExporter.exclude\_output\_stdin : Bool** Default: True

This allows you to exclude output of stdin stream from lab template if set to True.

**ScriptExporter.exclude\_raw : Bool** Default: False

This allows you to exclude raw cells from all templates if set to True.

**ScriptExporter.exclude\_unknown : Bool** Default: False

This allows you to exclude unknown cells from all templates if set to True.

**ScriptExporter.extra\_template\_basedirs : List** Default: []

No description

**ScriptExporter.extra\_template\_paths : List** Default: []

No description

**ScriptExporter.file\_extension : FilenameExtension** Default: ''

Extension of the file that should be written to disk

**ScriptExporter.filters : Dict** Default: {}

Dictionary of filters, by name and namespace, to add to the Jinja environment.

**ScriptExporter.optimistic\_validation : Bool** Default: False

Reduces the number of validation steps so that it only occurs after all preprocessors have run.

**ScriptExporter.preprocessors : List** Default: []

List of preprocessors, by name or namespace, to enable.

**ScriptExporter.raw\_mimetypes : List** Default: []

formats of raw cells to be included in this Exporter's output.

**ScriptExporter.template\_extension : Unicode** Default: ''

No description

**ScriptExporter.template\_file : Unicode** Default: None

Name of the template file to use

**ScriptExporter.template\_name : Unicode** Default: ''

Name of the template to use

**ScriptExporter.template\_paths : List** Default: ['.']

No description

**SlidesExporter.anchor\_link\_text : Unicode** Default: '¶'

The text used as the text for anchor links.

**SlidesExporter.default\_preprocessors : List** Default: ['nbconvert.preprocessors.TagRemovePreprocessor', 'nbconvert....']

List of preprocessors available by default, by name, namespace, instance, or type.

**SlidesExporter.embed\_images : Bool** Default: False

Whether or not to embed images as base64 in markdown cells.

**SlidesExporter.enabled : Bool** Default: True

Disable this exporter (and any exporters inherited from it).

**SlidesExporter.exclude\_anchor\_links : Bool** Default: False

If anchor links should be included or not.

**SlidesExporter.exclude\_code\_cell : Bool** Default: False

This allows you to exclude code cells from all templates if set to True.

**SlidesExporter.exclude\_input : Bool** Default: False

This allows you to exclude code cell inputs from all templates if set to True.

**SlidesExporter.exclude\_input\_prompt : Bool** Default: False

This allows you to exclude input prompts from all templates if set to True.

**SlidesExporter.exclude\_markdown : Bool** Default: False

This allows you to exclude markdown cells from all templates if set to True.

**SlidesExporter.exclude\_output : Bool** Default: False

This allows you to exclude code cell outputs from all templates if set to True.

**SlidesExporter.exclude\_output\_prompt : Bool** Default: False

This allows you to exclude output prompts from all templates if set to True.

**SlidesExporter.exclude\_output\_stdin : Bool** Default: True

This allows you to exclude output of stdin stream from lab template if set to True.

**SlidesExporter.exclude\_raw : Bool** Default: False

This allows you to exclude raw cells from all templates if set to True.

**SlidesExporter.exclude\_unknown : Bool** Default: False

This allows you to exclude unknown cells from all templates if set to True.

**SlidesExporter.extra\_template\_basedirs : List** Default: []

No description

**SlidesExporter.extra\_template\_paths : List** Default: []

No description

**SlidesExporter.file\_extension : FilenameExtension** Default: ''

Extension of the file that should be written to disk

**SlidesExporter.filters : Dict** Default: {}

Dictionary of filters, by name and namespace, to add to the Jinja environment.

**SlidesExporter.font\_awesome\_url : Unicode** Default: 'https://cdnjs.cloudflare.com/ajax/libs/font-awesome/4.7.0/css...'

URL to load font awesome from.

Defaults to loading from cdnjs.

**SlidesExporter.html\_manager\_semver\_range : Unicode** Default: '\*'

Semver range for Jupyter widgets HTML manager

**SlidesExporter.jquery\_url : Unicode** Default: 'https://cdnjs.cloudflare.com/ajax/libs/jquery/2.0.3/jquery.m...'

URL to load jQuery from.

Defaults to loading from cdnjs.

**SlidesExporter.jupyter\_widgets\_base\_url : Unicode** Default: 'https://unpkg.com/'

URL base for Jupyter widgets

**SlidesExporter.mathjax\_url : Unicode** Default: 'https://cdnjs.cloudflare.com/ajax/libs/mathjax/2.7.7/latest...'

URL to load Mathjax from.

Defaults to loading from cdnjs.

**SlidesExporter.optimistic\_validation : Bool** Default: False

Reduces the number of validation steps so that it only occurs after all preprocessors have run.

**SlidesExporter.preprocessors : List** Default: []

List of preprocessors, by name or namespace, to enable.

**SlidesExporter.raw\_mimetypes : List** Default: []

formats of raw cells to be included in this Exporter's output.

**SlidesExporter.require\_js\_url : Unicode** Default: 'https://cdnjs.cloudflare.com/ajax/libs/require.js/2.1.10/req...'.

URL to load require.js from.

Defaults to loading from cdnjs.

**SlidesExporter.reveal\_number : Unicode** Default: ''

slide number format (e.g. 'c/t'). Choose from: 'c': current, 't': total, 'h': horizontal, 'v': vertical

**SlidesExporter.reveal\_scroll : Bool** Default: False

If True, enable scrolling within each slide

**SlidesExporter.reveal\_theme : Unicode** Default: 'simple'

Name of the reveal.js theme to use.

We look for a file with this name under `reveal_url_prefix/css/theme/reveal_theme.css`.

<https://github.com/hakimel/reveal.js/tree/master/css/theme> has list of themes that ship by default with reveal.js.

**SlidesExporter.reveal\_transition : Unicode** Default: 'slide'

Name of the reveal.js transition to use.

The list of transitions that ships by default with reveal.js are: none, fade, slide, convex, concave and zoom.

**SlidesExporter.reveal\_url\_prefix : Unicode** Default: ''

**The URL prefix for reveal.js (version 3.x).** This defaults to the reveal CDN, but can be any url pointing to a copy of reveal.js.

For speaker notes to work, this must be a relative path to a local copy of reveal.js: e.g., "reveal.js".

If a relative path is given, it must be a subdirectory of the current directory (from which the server is run).

See the usage documentation (<https://nbconvert.readthedocs.io/en/latest/usage.html#reveal-js-html-slideshow>) for more details.

**SlidesExporter.template\_extension : Unicode** Default: ''

No description

**SlidesExporter.template\_file : Unicode** Default: None

Name of the template file to use

**SlidesExporter.template\_name : Unicode** Default: ''

Name of the template to use

**SlidesExporter.template\_paths : List** Default: ['']

No description



**SlidesExporter.theme : Unicode** Default: 'light'

Template specific theme(e.g. the name of a JupyterLab CSS theme distributed as prebuilt extension for the lab template)

**SlidesExporter.widget\_renderer\_url : Unicode** Default: ''

Full URL for Jupyter widgets

**WebPDFExporter.allow\_chromium\_download : Bool** Default: False

Whether to allow downloading Chromium if no suitable version is found on the system.

**WebPDFExporter.anchor\_link\_text : Unicode** Default: '¶'

The text used as the text for anchor links.

**WebPDFExporter.default\_preprocessors : List** Default: `['nbconvert.preprocessors.TagRemovePreprocessor', 'nbconvert....`

List of preprocessors available by default, by name, namespace, instance, or type.

**WebPDFExporter.disable\_sandbox : Bool** Default: False

Disable chromium security sandbox when converting to PDF.

WARNING: This could cause arbitrary code execution in specific circumstances, where JS in your notebook can execute serverside code! Please use with caution.

<https://github.com/puppeteer/puppeteer/blob/main@%7B2020-12-14T17:22:24Z%7D/docs/troubleshooting.md#setting-up-chrome-linux-sandbox> has more information.

This is required for webpdf to work inside most container environments.

**WebPDFExporter.embed\_images : Bool** Default: False

Whether or not to embed images as base64 in markdown cells.

**WebPDFExporter.enabled : Bool** Default: True

Disable this exporter (and any exporters inherited from it).

**WebPDFExporter.exclude\_anchor\_links : Bool** Default: False

If anchor links should be included or not.

**WebPDFExporter.exclude\_code\_cell : Bool** Default: False

This allows you to exclude code cells from all templates if set to True.

**WebPDFExporter.exclude\_input : Bool** Default: False

This allows you to exclude code cell inputs from all templates if set to True.

**WebPDFExporter.exclude\_input\_prompt : Bool** Default: False

This allows you to exclude input prompts from all templates if set to True.

**WebPDFExporter.exclude\_markdown : Bool** Default: False

This allows you to exclude markdown cells from all templates if set to True.

**WebPDFExporter.exclude\_output : Bool** Default: False

This allows you to exclude code cell outputs from all templates if set to True.

**WebPDFExporter.exclude\_output\_prompt : Bool** Default: False

This allows you to exclude output prompts from all templates if set to True.

**WebPDFExporter.exclude\_output\_stdin : Bool** Default: True

This allows you to exclude output of stdin stream from lab template if set to True.

**WebPDFExporter.exclude\_raw : Bool** Default: False

This allows you to exclude raw cells from all templates if set to True.

**WebPDFExporter.exclude\_unknown : Bool** Default: False

This allows you to exclude unknown cells from all templates if set to True.

**WebPDFExporter.extra\_template\_basedirs : List** Default: []

No description

**WebPDFExporter.extra\_template\_paths : List** Default: []

No description

**WebPDFExporter.file\_extension : FilenameExtension** Default: ''

Extension of the file that should be written to disk

**WebPDFExporter.filters : Dict** Default: {}

Dictionary of filters, by name and namespace, to add to the Jinja environment.

**WebPDFExporter.html\_manager\_semver\_range : Unicode** Default: '\*'

Semver range for Jupyter widgets HTML manager

**WebPDFExporter.jquery\_url : Unicode** Default: 'https://cdnjs.cloudflare.com/ajax/libs/jquery/2.0.3/jquery.m...'.

URL to load jQuery from.

Defaults to loading from cdnjs.

**WebPDFExporter.jupyter\_widgets\_base\_url : Unicode** Default: 'https://unpkg.com/'

URL base for Jupyter widgets

**WebPDFExporter.mathjax\_url : Unicode** Default: 'https://cdnjs.cloudflare.com/ajax/libs/mathjax/2.7.7/latest...'.

URL to load Mathjax from.

Defaults to loading from cdnjs.

**WebPDFExporter.optimistic\_validation : Bool** Default: False

Reduces the number of validation steps so that it only occurs after all preprocessors have run.

**WebPDFExporter.paginate : Bool** Default: True

Split generated notebook into multiple pages.

If False, a PDF with one long page will be generated.

Set to True to match behavior of LaTeX based PDF generator

**WebPDFExporter.preprocessors : List** Default: []

List of preprocessors, by name or namespace, to enable.

**WebPDFExporter.raw\_mimetypes : List** Default: []

formats of raw cells to be included in this Exporter's output.

**WebPDFExporter.require\_js\_url : Unicode** Default: `'https://cdnjs.cloudflare.com/ajax/libs/require.js/2.1.10/req...`

URL to load require.js from.

Defaults to loading from cdnjs.

**WebPDFExporter.template\_extension : Unicode** Default: `''`

No description

**WebPDFExporter.template\_file : Unicode** Default: `None`

Name of the template file to use

**WebPDFExporter.template\_name : Unicode** Default: `''`

Name of the template to use

**WebPDFExporter.template\_paths : List** Default: `['.']`

No description

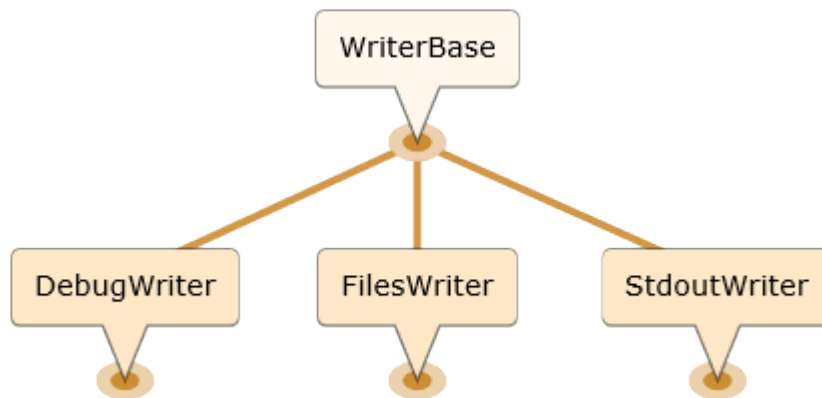
**WebPDFExporter.theme : Unicode** Default: `'light'`

Template specific theme(e.g. the name of a JupyterLab CSS theme distributed as prebuilt extension for the lab template)

**WebPDFExporter.widget\_renderer\_url : Unicode** Default: `''`

Full URL for Jupyter widgets

## 8.4 Writer Options



**WriterBase.default\_language : Unicode** Default: `'ipython'`

Deprecated default highlight language as of 5.0, please use language\_info metadata instead

**WriterBase.display\_data\_priority : List** Default: `['text/html', 'application/pdf', 'text/latex', 'image/svg+xml...']`

An ordered list of preferred output type, the first encountered will usually be used when converting discarding the others.

**WriterBase.files : List** Default: []

List of the files that the notebook references. Files will be included with written output.

**DebugWriter.default\_language : Unicode** Default: 'ipython'

Deprecated default highlight language as of 5.0, please use language\_info metadata instead

**DebugWriter.display\_data\_priority : List** Default: ['text/html', 'application/pdf', 'text/latex', 'image/svg+xml...']

An ordered list of preferred output type, the first encountered will usually be used when converting discarding the others.

**DebugWriter.files : List** Default: []

List of the files that the notebook references. Files will be included with written output.

**FilesWriter.build\_directory : Unicode** Default: ''

**Directory to write output(s) to. Defaults** to output to the directory of each notebook. To recover previous default behaviour (outputting to the current working directory) use . as the flag value.

**FilesWriter.default\_language : Unicode** Default: 'ipython'

Deprecated default highlight language as of 5.0, please use language\_info metadata instead

**FilesWriter.display\_data\_priority : List** Default: ['text/html', 'application/pdf', 'text/latex', 'image/svg+xml...']

An ordered list of preferred output type, the first encountered will usually be used when converting discarding the others.

**FilesWriter.files : List** Default: []

List of the files that the notebook references. Files will be included with written output.

**FilesWriter.relpath : Unicode** Default: ''

**When copying files that the notebook depends on, copy them in** relation to this path, such that the destination filename will be os.path.relpath(filename, relpath). If FilesWriter is operating on a notebook that already exists elsewhere on disk, then the default will be the directory containing that notebook.

**StdoutWriter.default\_language : Unicode** Default: 'ipython'

Deprecated default highlight language as of 5.0, please use language\_info metadata instead

**StdoutWriter.display\_data\_priority : List** Default: ['text/html', 'application/pdf', 'text/latex', 'image/svg+xml...']

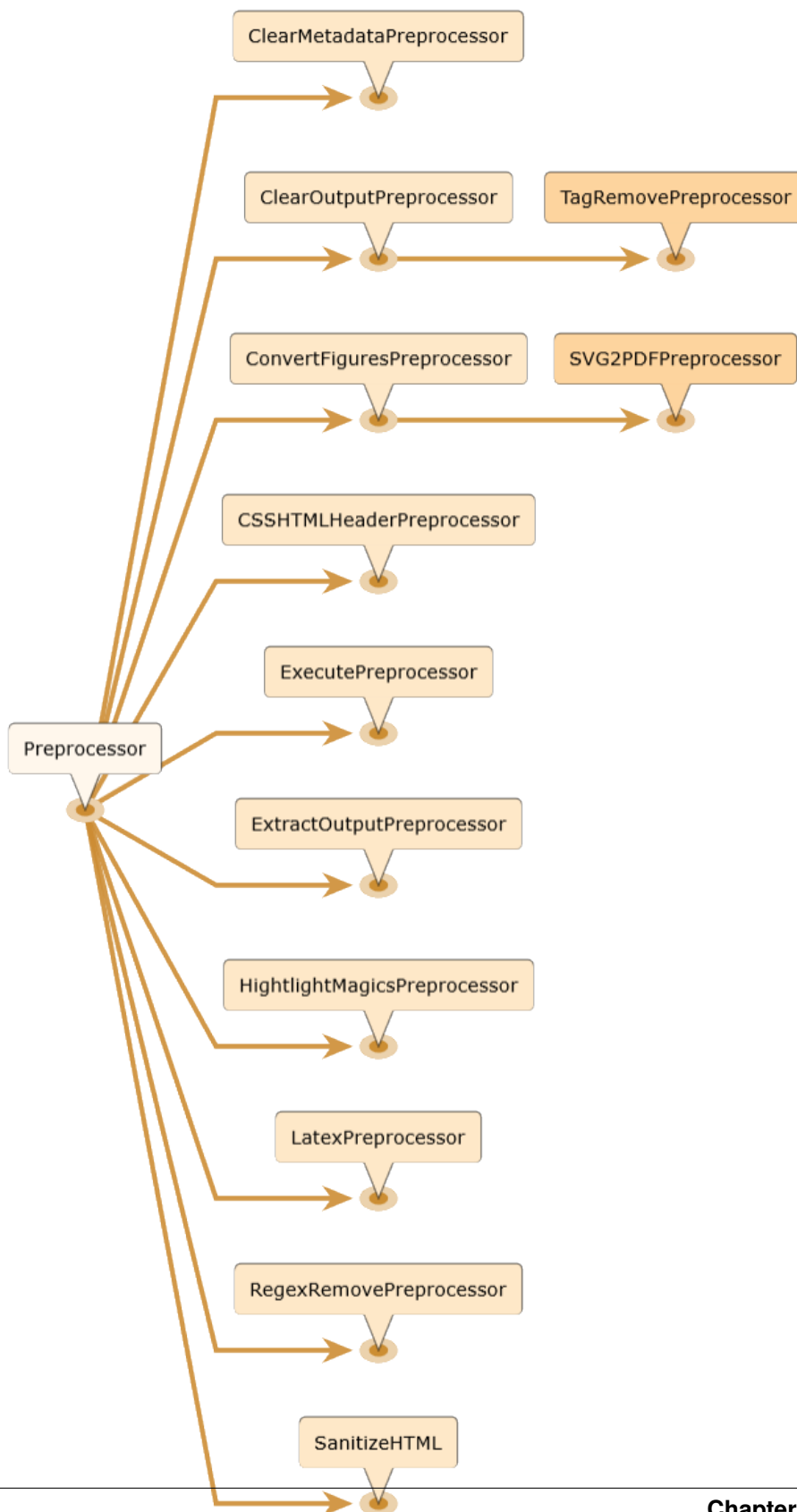
An ordered list of preferred output type, the first encountered will usually be used when converting discarding the others.

**StdoutWriter.files : List** Default: []

List of the files that the notebook references. Files will be included with written output.



## 8.5 Preprocessor Options



**Preprocessor.default\_language : Unicode** Default: 'ipython'

Deprecated default highlight language as of 5.0, please use language\_info metadata instead

**Preprocessor.display\_data\_priority : List** Default: ['text/html', 'application/pdf', 'text/latex', 'image/svg+xml']

An ordered list of preferred output type, the first encountered will usually be used when converting discarding the others.

**Preprocessor.enabled : Bool** Default: False

No description

**CSSHTMLHeaderPreprocessor.default\_language : Unicode** Default: 'ipython'

Deprecated default highlight language as of 5.0, please use language\_info metadata instead

**CSSHTMLHeaderPreprocessor.display\_data\_priority : List** Default: ['text/html', 'application/pdf', 'text/latex', 'image/svg+xml']

An ordered list of preferred output type, the first encountered will usually be used when converting discarding the others.

**CSSHTMLHeaderPreprocessor.enabled : Bool** Default: False

No description

**CSSHTMLHeaderPreprocessor.highlight\_class : Unicode** Default: '.highlight'

CSS highlight class identifier

**CSSHTMLHeaderPreprocessor.style : Union** Default: <class 'jupyterlab\_pygments.style.JupyterStyle'>

Name of the pygments style to use

**ClearMetadataPreprocessor.clear\_cell\_metadata : Bool** Default: True

Flag to choose if cell metadata is to be cleared in addition to notebook metadata.

**ClearMetadataPreprocessor.clear\_notebook\_metadata : Bool** Default: True

Flag to choose if notebook metadata is to be cleared in addition to cell metadata.

**ClearMetadataPreprocessor.default\_language : Unicode** Default: 'ipython'

Deprecated default highlight language as of 5.0, please use language\_info metadata instead

**ClearMetadataPreprocessor.display\_data\_priority : List** Default: ['text/html', 'application/pdf', 'text/latex', 'image/svg+xml']

An ordered list of preferred output type, the first encountered will usually be used when converting discarding the others.

**ClearMetadataPreprocessor.enabled : Bool** Default: False

No description

**ClearMetadataPreprocessor.preserve\_cell\_metadata\_mask : Set** Default: set()

Indicates the key paths to preserve when deleting metadata across both cells and notebook metadata fields. Tuples of keys can be passed to preserved specific nested values

**ClearMetadataPreprocessor.preserve\_nb\_metadata\_mask : Set** Default: {('language\_info', 'name')}

Indicates the key paths to preserve when deleting metadata across both cells and notebook metadata fields. Tuples of keys can be passed to preserved specific nested values

**ClearOutputPreprocessor.default\_language : Unicode** Default: 'ipython'

Deprecated default highlight language as of 5.0, please use language\_info metadata instead

**ClearOutputPreprocessor.display\_data\_priority : List** Default: ['text/html', 'application/pdf', 'text/latex', 'image/svg+xml...']

An ordered list of preferred output type, the first encountered will usually be used when converting discarding the others.

**ClearOutputPreprocessor.enabled : Bool** Default: False

No description

**ClearOutputPreprocessor.remove\_metadata\_fields : Set** Default: {'collapsed', 'scrolled'}

No description

**ConvertFiguresPreprocessor.default\_language : Unicode** Default: 'ipython'

Deprecated default highlight language as of 5.0, please use language\_info metadata instead

**ConvertFiguresPreprocessor.display\_data\_priority : List** Default: ['text/html', 'application/pdf', 'text/latex', 'image/svg+xml...']

An ordered list of preferred output type, the first encountered will usually be used when converting discarding the others.

**ConvertFiguresPreprocessor.enabled : Bool** Default: False

No description

**ConvertFiguresPreprocessor.from\_format : Unicode** Default: ''

Format the converter accepts

**ConvertFiguresPreprocessor.to\_format : Unicode** Default: ''

Format the converter writes

**ExecutePreprocessor.allow\_error\_names : List** Default: []

List of error names which won't stop the execution. Use this if the allow\_errors option is too general and you want to allow only specific kinds of errors.

**ExecutePreprocessor.allow\_errors : Bool** Default: False

If False (default), when a cell raises an error the execution is stopped and a `CellExecutionError` is raised, except if the error name is in `allow_error_names`. If True, execution errors are ignored and the execution is continued until the end of the notebook. Output from exceptions is included in the cell output in both cases.

**ExecutePreprocessor.default\_language : Unicode** Default: 'ipython'

Deprecated default highlight language as of 5.0, please use language\_info metadata instead

**ExecutePreprocessor.display\_data\_priority : List** Default: ['text/html', 'application/pdf', 'text/latex', 'image/svg+xml...']

An ordered list of preferred output type, the first encountered will usually be used when converting discarding the others.

**ExecutePreprocessor.enabled : Bool** Default: False

No description

**ExecutePreprocessor.extra\_arguments : List** Default: []

No description



**ExecutePreprocessor.force\_raise\_errors : Bool** Default: False

If False (default), errors from executing the notebook can be allowed with a `raises-exception` tag on a single cell, or the `allow_errors` or `allow_error_names` configurable options for all cells. An allowed error will be recorded in notebook output, and execution will continue. If an error occurs when it is not explicitly allowed, a `CellExecutionError` will be raised. If True, `CellExecutionError` will be raised for any error that occurs while executing the notebook. This overrides the `allow_errors` and `allow_error_names` options and the `raises-exception` cell tag.

**ExecutePreprocessor.interrupt\_on\_timeout : Bool** Default: False

If execution of a cell times out, interrupt the kernel and continue executing other cells rather than throwing an error and stopping.

**ExecutePreprocessor.iopub\_timeout : Int** Default: 4

The time to wait (in seconds) for IOPub output. This generally doesn't need to be set, but on some slow networks (such as CI systems) the default timeout might not be long enough to get all messages.

**ExecutePreprocessor.ipython\_hist\_file : Unicode** Default: `:memory:`

Path to file to use for SQLite history database for an IPython kernel.

The specific value `:memory:` (including the colon at both end but not the back ticks), avoids creating a history file. Otherwise, IPython will create a history file for each kernel.

When running kernels simultaneously (e.g. via multiprocessing) saving history a single SQLite file can result in database errors, so using `:memory:` is recommended in non-interactive contexts.

**ExecutePreprocessor.kernel\_manager\_class : Type** Default: `'builtins.object'`

The kernel manager class to use.

**ExecutePreprocessor.kernel\_name : Unicode** Default: `''`

Name of kernel to use to execute the cells. If not set, use the `kernel_spec` embedded in the notebook.

**ExecutePreprocessor.on\_cell\_complete : Callable** Default: None

A callable which executes after a cell execution is complete. It is called even when a cell results in a failure. Called with kwargs `cell` and `cell_index`.

**ExecutePreprocessor.on\_cell\_error : Callable** Default: None

A callable which executes when a cell execution results in an error. This is executed even if errors are suppressed with `cell_allows_errors`. Called with kwargs `cell` and `cell_index`.

**ExecutePreprocessor.on\_cell\_execute : Callable** Default: None

A callable which executes just before a code cell is executed. Called with kwargs `cell` and `cell_index`.

**ExecutePreprocessor.on\_cell\_start : Callable** Default: None

A callable which executes before a cell is executed and before non-executing cells are skipped. Called with kwargs `cell` and `cell_index`.

**ExecutePreprocessor.on\_notebook\_complete : Callable** Default: None

A callable which executes after the kernel is cleaned up. Called with kwargs `notebook`.

**ExecutePreprocessor.on\_notebook\_error : Callable** Default: None

A callable which executes when the notebook encounters an error. Called with kwargs `notebook`.

**ExecutePreprocessor.on\_notebook\_start : Callable** Default: None

A callable which executes after the kernel manager and kernel client are setup, and cells are about to execute. Called with kwargs `notebook`.

**ExecutePreprocessor.raise\_on\_iopub\_timeout : Bool** Default: False

If False (default), then the kernel will continue waiting for iopub messages until it receives a kernel idle message, or until a timeout occurs, at which point the currently executing cell will be skipped. If True, then an error will be raised after the first timeout. This option generally does not need to be used, but may be useful in contexts where there is the possibility of executing notebooks with memory-consuming infinite loops.

**ExecutePreprocessor.record\_timing : Bool** Default: True

If True (default), then the execution timings of each cell will be stored in the metadata of the notebook.

**ExecutePreprocessor.shell\_timeout\_interval : Int** Default: 5

The time to wait (in seconds) for Shell output before retrying. This generally doesn't need to be set, but if one needs to check for dead kernels at a faster rate this can help.

**ExecutePreprocessor.shutdown\_kernel : any of 'graceful' or 'immediate'** Default: 'graceful'

If graceful (default), then the kernel is given time to clean up after executing all cells, e.g., to execute its atexit hooks. If immediate, then the kernel is signaled to immediately terminate.

**ExecutePreprocessor.skip\_cells\_with\_tag : Unicode** Default: 'skip-execution'

Name of the cell tag to use to denote a cell that should be skipped.

**ExecutePreprocessor.startup\_timeout : Int** Default: 60

The time to wait (in seconds) for the kernel to start. If kernel startup takes longer, a RuntimeError is raised.

**ExecutePreprocessor.store\_widget\_state : Bool** Default: True

If True (default), then the state of the Jupyter widgets created at the kernel will be stored in the metadata of the notebook.

**ExecutePreprocessor.timeout : Int** Default: None

The time to wait (in seconds) for output from executions. If a cell execution takes longer, a TimeoutError is raised.

None or -1 will disable the timeout. If `timeout_func` is set, it overrides `timeout`.

**ExecutePreprocessor.timeout\_func : Any** Default: None

A callable which, when given the cell source as input, returns the time to wait (in seconds) for output from cell executions. If a cell execution takes longer, a TimeoutError is raised.

Returning None or -1 will disable the timeout for the cell. Not setting `timeout_func` will cause the client to default to using the `timeout` trait for all cells. The `timeout_func` trait overrides `timeout` if it is not None.

**ExtractOutputPreprocessor.default\_language : Unicode** Default: 'ipython'

Deprecated default highlight language as of 5.0, please use `language_info` metadata instead

**ExtractOutputPreprocessor.display\_data\_priority : List** Default: ['text/html', 'application/pdf', 'text/latex', 'image/svg+xml...']

An ordered list of preferred output type, the first encountered will usually be used when converting discarding the others.

**ExtractOutputPreprocessor.enabled : Bool** Default: False

No description

**ExtractOutputPreprocessor.extract\_output\_types : Set** Default: {'application/pdf', 'image/jpeg', 'image/png', 'image/svg+xml'}

No description

**ExtractOutputPreprocessor.output\_filename\_template : Unicode** Default: '{unique\_key}\_{cell\_index}\_{index}{extension}'

No description

**HighlightMagicsPreprocessor.default\_language : Unicode** Default: 'ipython'

Deprecated default highlight language as of 5.0, please use language\_info metadata instead

**HighlightMagicsPreprocessor.display\_data\_priority : List** Default: ['text/html', 'application/pdf', 'text/latex', 'image/svg+xml...']

An ordered list of preferred output type, the first encountered will usually be used when converting discarding the others.

**HighlightMagicsPreprocessor.enabled : Bool** Default: False

No description

**HighlightMagicsPreprocessor.languages : Dict** Default: {}

Syntax highlighting for magic's extension languages. Each item associates a language magic extension such as %%R, with a pygments lexer such as r.

**LatexPreprocessor.default\_language : Unicode** Default: 'ipython'

Deprecated default highlight language as of 5.0, please use language\_info metadata instead

**LatexPreprocessor.display\_data\_priority : List** Default: ['text/html', 'application/pdf', 'text/latex', 'image/svg+xml...']

An ordered list of preferred output type, the first encountered will usually be used when converting discarding the others.

**LatexPreprocessor.enabled : Bool** Default: False

No description

**LatexPreprocessor.style : Unicode** Default: 'default'

Name of the pygments style to use

**RegexRemovePreprocessor.default\_language : Unicode** Default: 'ipython'

Deprecated default highlight language as of 5.0, please use language\_info metadata instead

**RegexRemovePreprocessor.display\_data\_priority : List** Default: ['text/html', 'application/pdf', 'text/latex', 'image/svg+xml...']

An ordered list of preferred output type, the first encountered will usually be used when converting discarding the others.

**RegexRemovePreprocessor.enabled : Bool** Default: False

No description

**RegexRemovePreprocessor.patterns : List** Default: []

No description

**SVG2PDFPreprocessor.command : Union** Default: traitlets.Undefined

The command to use for converting SVG to PDF

This traitlet is a template, which will be formatted with the keys to\_filename and from\_filename.

The conversion call must read the SVG from {from\_filename}, and write a PDF to {to\_filename}.

It could be a List (recommended) or a String. If string, it will be passed to a shell for execution.

**SVG2PDFPreprocessor.default\_language : Unicode** Default: 'ipython'

Deprecated default highlight language as of 5.0, please use language\_info metadata instead

**SVG2PDFPreprocessor.display\_data\_priority : List** Default: ['text/html', 'application/pdf', 'text/latex', 'image/svg+xml']

An ordered list of preferred output type, the first encountered will usually be used when converting discarding the others.

**SVG2PDFPreprocessor.enabled : Bool** Default: False

No description

**SVG2PDFPreprocessor.from\_format : Unicode** Default: ''

Format the converter accepts

**SVG2PDFPreprocessor.inkscape : Unicode** Default: ''

The path to Inkscape, if necessary

**SVG2PDFPreprocessor.inkscape\_version : Unicode** Default: ''

The version of inkscape being used.

This affects how the conversion command is run.

**SVG2PDFPreprocessor.to\_format : Unicode** Default: ''

Format the converter writes

**TagRemovePreprocessor.default\_language : Unicode** Default: 'ipython'

Deprecated default highlight language as of 5.0, please use language\_info metadata instead

**TagRemovePreprocessor.display\_data\_priority : List** Default: ['text/html', 'application/pdf', 'text/latex', 'image/svg+xml']

An ordered list of preferred output type, the first encountered will usually be used when converting discarding the others.

**TagRemovePreprocessor.enabled : Bool** Default: False

No description

**TagRemovePreprocessor.remove\_all\_outputs\_tags : Set** Default: set()

Tags indicating cells for which the outputs are to be removed, matches tags in cell.metadata.tags.

**TagRemovePreprocessor.remove\_cell\_tags : Set** Default: set()

Tags indicating which cells are to be removed, matches tags in cell.metadata.tags.

**TagRemovePreprocessor.remove\_input\_tags : Set** Default: set()

Tags indicating cells for which input is to be removed, matches tags in cell.metadata.tags.

**TagRemovePreprocessor.remove\_metadata\_fields : Set** Default: {'collapsed', 'scrolled'}

No description

**TagRemovePreprocessor.remove\_single\_output\_tags : Set** Default: set()

Tags indicating which individual outputs are to be removed, matches output *i* tags in cell.outputs[i].metadata.tags.

## 8.6 Postprocessor Options

**PostProcessorBase.default\_language : Unicode** Default: 'ipython'

Deprecated default highlight language as of 5.0, please use language\_info metadata instead

**PostProcessorBase.display\_data\_priority : List** Default: ['text/html', 'application/pdf', 'text/latex', 'image/svg+xml']

An ordered list of preferred output type, the first encountered will usually be used when converting discarding the others.

**ServePostProcessor.browser : Unicode** Default: ''

Specify what browser should be used to open slides. See <https://docs.python.org/3/library/webbrowser.html#webbrowser.register> to see how keys are mapped to browser executables. If not specified, the default browser will be determined by the `webbrowser` standard library module, which allows setting of the `BROWSER` environment variable to override it.

**ServePostProcessor.default\_language : Unicode** Default: 'ipython'

Deprecated default highlight language as of 5.0, please use language\_info metadata instead

**ServePostProcessor.display\_data\_priority : List** Default: ['text/html', 'application/pdf', 'text/latex', 'image/svg+xml']

An ordered list of preferred output type, the first encountered will usually be used when converting discarding the others.

**ServePostProcessor.ip : Unicode** Default: '127.0.0.1'

The IP address to listen on.

**ServePostProcessor.open\_in\_browser : Bool** Default: True

Should the browser be opened automatically?

**ServePostProcessor.port : Int** Default: 8000

port for the server to listen on.

**ServePostProcessor.reveal\_cdn : Unicode** Default: 'https://cdnjs.cloudflare.com/ajax/libs/reveal.js/3.5.0'

URL for reveal.js CDN.

**ServePostProcessor.reveal\_prefix : Unicode** Default: 'reveal.js'

URL prefix for reveal.js

## 8.7 Other Options

**NbConvertBase.default\_language : Unicode** Default: 'ipython'

Deprecated default highlight language as of 5.0, please use language\_info metadata instead

**NbConvertBase.display\_data\_priority : List** Default: ['text/html', 'application/pdf', 'text/latex', 'image/svg+xml']

An ordered list of preferred output type, the first encountered will usually be used when converting discarding the others.

**NotebookClient.allow\_error\_names : List** Default: []

List of error names which won't stop the execution. Use this if the `allow_errors` option is too general and you want to allow only specific kinds of errors.

**NotebookClient.allow\_errors : Bool** Default: False

If False (default), when a cell raises an error the execution is stopped and a `CellExecutionError` is raised, except if the error name is in `allow_error_names`. If True, execution errors are ignored and the execution is continued until the end of the notebook. Output from exceptions is included in the cell output in both cases.

**NotebookClient.display\_data\_priority : List** Default: ['text/html', 'application/pdf', 'text/latex', 'image/svg+xml...']

An ordered list of preferred output type, the first encountered will usually be used when converting discarding the others.

**NotebookClient.extra\_arguments : List** Default: []

No description

**NotebookClient.force\_raise\_errors : Bool** Default: False

If False (default), errors from executing the notebook can be allowed with a `raises-exception` tag on a single cell, or the `allow_errors` or `allow_error_names` configurable options for all cells. An allowed error will be recorded in notebook output, and execution will continue. If an error occurs when it is not explicitly allowed, a `CellExecutionError` will be raised. If True, `CellExecutionError` will be raised for any error that occurs while executing the notebook. This overrides the `allow_errors` and `allow_error_names` options and the `raises-exception` cell tag.

**NotebookClient.interrupt\_on\_timeout : Bool** Default: False

If execution of a cell times out, interrupt the kernel and continue executing other cells rather than throwing an error and stopping.

**NotebookClient.iopub\_timeout : Int** Default: 4

The time to wait (in seconds) for IOPub output. This generally doesn't need to be set, but on some slow networks (such as CI systems) the default timeout might not be long enough to get all messages.

**NotebookClient.ipython\_hist\_file : Unicode** Default: ':memory:'

Path to file to use for SQLite history database for an IPython kernel.

The specific value `:memory:` (including the colon at both end but not the back ticks), avoids creating a history file. Otherwise, IPython will create a history file for each kernel.

When running kernels simultaneously (e.g. via multiprocessing) saving history a single SQLite file can result in database errors, so using `:memory:` is recommended in non-interactive contexts.

**NotebookClient.kernel\_manager\_class : Type** Default: 'builtins.object'

The kernel manager class to use.

**NotebookClient.kernel\_name : Unicode** Default: ''

Name of kernel to use to execute the cells. If not set, use the `kernel_spec` embedded in the notebook.

**NotebookClient.on\_cell\_complete : Callable** Default: None

A callable which executes after a cell execution is complete. It is called even when a cell results in a failure. Called with kwargs `cell` and `cell_index`.

**NotebookClient.on\_cell\_error : Callable** Default: None

A callable which executes when a cell execution results in an error. This is executed even if errors are suppressed with `cell_allows_errors`. Called with kwargs `cell` and `cell_index`.

**NotebookClient.on\_cell\_execute : Callable** Default: None

A callable which executes just before a code cell is executed. Called with kwargs `cell` and `cell_index`.

**NotebookClient.on\_cell\_start : Callable** Default: None

A callable which executes before a cell is executed and before non-executing cells are skipped. Called with kwargs `cell` and `cell_index`.

**NotebookClient.on\_notebook\_complete : Callable** Default: None

A callable which executes after the kernel is cleaned up. Called with kwargs `notebook`.

**NotebookClient.on\_notebook\_error : Callable** Default: None

A callable which executes when the notebook encounters an error. Called with kwargs `notebook`.

**NotebookClient.on\_notebook\_start : Callable** Default: None

A callable which executes after the kernel manager and kernel client are setup, and cells are about to execute. Called with kwargs `notebook`.

**NotebookClient.raise\_on\_iopub\_timeout : Bool** Default: False

If `False` (default), then the kernel will continue waiting for iopub messages until it receives a kernel idle message, or until a timeout occurs, at which point the currently executing cell will be skipped. If `True`, then an error will be raised after the first timeout. This option generally does not need to be used, but may be useful in contexts where there is the possibility of executing notebooks with memory-consuming infinite loops.

**NotebookClient.record\_timing : Bool** Default: True

If `True` (default), then the execution timings of each cell will be stored in the metadata of the notebook.

**NotebookClient.shell\_timeout\_interval : Int** Default: 5

The time to wait (in seconds) for Shell output before retrying. This generally doesn't need to be set, but if one needs to check for dead kernels at a faster rate this can help.

**NotebookClient.shutdown\_kernel : any of 'graceful' or 'immediate'** Default: 'graceful'

If `graceful` (default), then the kernel is given time to clean up after executing all cells, e.g., to execute its `atexit` hooks. If `immediate`, then the kernel is signaled to immediately terminate.

**NotebookClient.skip\_cells\_with\_tag : Unicode** Default: 'skip-execution'

Name of the cell tag to use to denote a cell that should be skipped.

**NotebookClient.startup\_timeout : Int** Default: 60

The time to wait (in seconds) for the kernel to start. If kernel startup takes longer, a `RuntimeError` is raised.

**NotebookClient.store\_widget\_state : Bool** Default: True

If `True` (default), then the state of the Jupyter widgets created at the kernel will be stored in the metadata of the notebook.

**NotebookClient.timeout : Int** Default: None

The time to wait (in seconds) for output from executions. If a cell execution takes longer, a `TimeoutError` is raised.

None or -1 will disable the timeout. If `timeout_func` is set, it overrides `timeout`.

**NotebookClient.timeout\_func** : Any Default: None

A callable which, when given the cell source as input, returns the time to wait (in seconds) for output from cell executions. If a cell execution takes longer, a `TimeoutError` is raised.

Returning `None` or `-1` will disable the timeout for the cell. Not setting `timeout_func` will cause the client to default to using the `timeout` trait for all cells. The `timeout_func` trait overrides `timeout` if it is not `None`.



## CREATING CUSTOM TEMPLATES FOR NBCONVERT

### 9.1 Selecting a template

Most exporters in nbconvert are subclasses of `TemplateExporter`, and make use of jinja to render notebooks into the destination format.

Alternative nbconvert templates can be selected by name from the command line with the `--template` option. For example, to use the `reveal` template with the HTML exporter, one can type.

```
jupyter nbconvert <path-to-notebook> --to html --template reveal
```

### 9.2 Where are nbconvert templates installed?

Nbconvert templates are *directories* containing resources for nbconvert template exporters such as jinja templates and associated assets. They are installed in the **data directory** of nbconvert, namely `<installation prefix>/share/jupyter/nbconvert`. Nbconvert includes several templates already.

For example, three HTML templates are provided in nbconvert core for the HTML exporter:

- `lab` (The default HTML template, which produces the same DOM structure as JupyterLab)
- `classic` (The HTML template styled after the classic notebook)
- `reveal` (For producing slideshows).

---

**Note:** Running `jupyter --paths` will show all Jupyter directories and search paths.

For example, on Linux, `jupyter --paths` returns:

```
$ jupyter --paths
config:
  /home/<username>/.jupyter
  /<sys-prefix>/etc/jupyter
  /usr/local/etc/jupyter
  /etc/jupyter
data:
  /home/<username>/.local/share/jupyter
  /<sys-prefix>/share/jupyter
  /usr/local/share/jupyter
  /usr/share/jupyter
```

(continues on next page)

(continued from previous page)

```
runtime:
    /home/<username>/local/share/jupyter/runtime
```

---

## 9.2.1 Adding Additional Template Paths

In order to add additional paths to be searched, you need to pass `TemplateExporter.extra_template_basedirs` config options indicating the extra directories to search for templates. Be careful not to override `TemplateExporter.template_paths` unless you intend to replace ALL paths and don't want the default locations included.

When using the commandline the extra template paths are added by calling `--TemplateExporter.extra_template_basedirs=path/you/want/included`.

## 9.3 The content of nbconvert templates

### 9.3.1 conf.json

Nbconvert templates all include a `conf.json` file at the root of the directory, which is used to indicate

- the base template that it is inheriting from.
- the mimetypes of the template.
- preprocessors classes to register in the exporter when using that template.

Inspecting the configuration of the reveal template we see that it inherits from the lab template, exports text/html, and enables two preprocessors called “100-pygments” and “500-reveal”.

```
{
  "base_template": "lab",
  "mimetypes": {
    "text/html": true
  },
  "preprocessors": {
    "100-pygments": {
      "type": "nbconvert.preprocessors.CSSHTMLHeaderPreprocessor",
      "enabled": true
    },
    "500-reveal": {
      "type": "nbconvert.exporters.slides._RevealMetadataPreprocessor",
      "enabled": true
    }
  }
}
```

### 9.3.2 Inheritance

Nbconvert walks up the inheritance structure determined by `conf.json` and produces an aggregated configuration, merging the dictionaries of registered preprocessors. The lexical ordering of the preprocessors by name determines the order in which they will be run.

Besides the `conf.json` file, nbconvert templates most typically include jinja templates files, although any other resource from the base template can be overridden in the derived template.

For example, inspecting the content of the `classic` template located in `share/jupyter/nbconvert/templates/classic`, we find the following content:

```
share/jupyter/nbconvert/templates/classic
├── static
│   └── styles.css
├── conf.json
├── index.html.j2
└── base.html.j2
```

The `classic` template exporter includes a `index.html.j2` jinja template (which is the main entry point for HTML exporters) as well as CSS and a base template file in `base.html.j2`.

**Note:** A template inheriting from `classic` would specify `"base_template": "classic"` and could override any of these files. For example, one could make a “classiker” template merely providing an alternative `styles.css` file.

### 9.3.3 Inheritance in Jinja

In nbconvert, jinja templates can inherit from any other jinja template available in its current directory or base template directory by name. Jinja templates of other directories can be addressed by their relative path from the Jupyter data directory.

For example, in the `reveal` template, `index.html.j2` extends `base.html.j2` which is in the same directory, and `base.html.j2` extends `lab/base.html.j2`. This approach allows using content that is available in other templates or may be overridden in the current template.

### 9.3.4 A practical example

Say you would like to modify the existing Markdown template to wrap each output statement in a fenced code block:

```
```output
(1, 2, 3)
```
```

Start by creating a new template directory, say `mdoutput`. In it, you have the following files:

```
conf.json
index.md.j2
```

The configuration file, `conf.json` states that your template applies to markdown files:

```
{
  "mimetypes": {
```

(continues on next page)

(continued from previous page)

```
"text/markdown": true
}
}
```

The `index.md.j2` template entrypoint extends the existing markdown template, and redefines how output blocks are rendered:

```
{% extends 'markdown/index.md.j2' %}

{%- block traceback_line -%}
```output
{{ line.rstrip() | strip_ansi }}
```
{%- endblock traceback_line -%}

{%- block stream -%}
```output
{{ output.text.rstrip() }}
```
{%- endblock stream -%}

{%- block data_text scoped -%}
```output
{{ output.data['text/plain'].rstrip() }}
```
{%- endblock data_text -%}
```

You can now convert your notebook to markdown using the new template:

```
jupyter nbconvert --execute notebook.ipynb --to markdown --template=mdoutput
```

(If you put your template folder in a different location than your notebook, remember to add `--TemplateExporter.extra_template_basedirs=path/to/template/parent`.)

To further explore the possibilities of templating, take a look at the root of all templates: `null.j2`. You can find it in the `./nbconvert/templates/base` subfolder of one of the data paths given by `jupyter --paths`.

## CUSTOMIZING EXPORTERS

New in version 4.2: You can now use the `--to` flag to use custom export formats defined outside `nbconvert`.

The command-line syntax to run the `nbconvert` script is:

```
jupyter nbconvert --to FORMAT notebook.ipynb
```

This will convert the Jupyter document file `notebook.ipynb` into the output format designated by the `FORMAT` string as explained below.

### 10.1 Extending the built-in format exporters

A few built-in formats are available by default: `html`, `pdf`, `webpdf`, `script`, `latex`. Each of these has its own *exporter* with many configuration options that can be extended. Having the option to point to a different *exporter* allows authors to create their own fully customized templates or export formats.

A custom *exporter* must be an importable Python object. We recommend that these be distributed as Python libraries.

### 10.2 Registering a custom exporter as an entry point

Additional exporters may be registered as named `entry_points`. `nbconvert` uses the `nbconvert.exporters` entry point to find exporters from any package you may have installed.

If you are writing a Python package that provides custom exporters, you can register the custom exporters in your package's `setup.py`. For example, your package may contain two custom exporters, named “simple” and “detail”, and can be registered in your package's `setup.py` as follows:

```
setup(
    ...
    entry_points = {
        'nbconvert.exporters': [
            'simple = mymodule:SimpleExporter',
            'detail = mymodule:DetailExporter',
        ],
    }
)
```

Now people who have installed your Python package containing the two custom exporters can call the entry point name:

```
jupyter nbconvert --to detail mynotebook.ipynb
```

instead of having to specify the full import name of the custom exporter.

## 10.3 Using a custom exporter without entrypoints

We encourage registering custom exporters as entry points as described in the previous section. Registering a custom exporter with an entry point simplifies using the exporter. If a custom exporter has not been registered with an entry point, the exporter can still be used by providing the fully qualified name of this exporter as the argument of the `--to` flag when running from the command line:

```
$ jupyter nbconvert --to <full.qualified.name of custom exporter> notebook.ipynb
```

For example, assuming a library `tcontrib` has a custom exporter name `TExporter`, you would convert to this custom format using the following:

```
$ jupyter nbconvert --to tcontrib.TExporter notebook.ipynb
```

A library can contain multiple exporters. Creators of custom exporters should make sure that all other flags of the command line behave the same for the custom exporters as for built-in exporters.

## PARAMETERS CONTROLLED BY AN EXTERNAL EXPORTER

An external exporter can control almost any parameter of the notebook conversion process, from simple parameters such as the output file extension, to more complex ones such as the execution of the notebook or a custom rendering template.

All external exporters can expose custom options using the `traitlets` configurable API. Refer to the library that provides these exporters for details on how these configuration options works.

You can use the Jupyter configuration files to configure an external exporter. As for any `nbconvert` exporters you can use either the configuration file syntax of `c.MyExporter.config_option=value` or the command line flag form `--MyExporter.config_option=value`.





## WRITING A CUSTOM EXPORTER

Under the hood exporters are python classes that expose a certain interface. Any importable classes that expose this interface can be use as an exporter for nbconvert.

For simplicity we expose basic classes that implement all the relevant methods that you have to subclass and overwrite just the relevant methods to provide a custom exporter. Below we show you the step to create a custom exporter that provides a custom file extension, and a custom template that inserts before and after each markdown cell.

We will lay out files to be ready for Python packaging and distributing on PyPI, although the exact art of Python packaging is beyond the scope of this explanation.

We will use the following layout for our package to expose a custom exporter:

```
mypackage
├── LICENSE.md
├── setup.py
└── mypackage
    ├── __init__.py
    └── templates
        └── test_template.tpl
```

If you wished to create this same directory structure you could use the following commands when you are at the directory under which you wish to build your mypackage package:

```
mkdir -p mypackage/mypackage/templates
touch mypackage/LICENSE.md
touch mypackage/setup.py
touch mypackage/mypackage/__init__.py
touch mypackage/mypackage/templates/test_template.tpl
```

---

**Important:** You should not publish this package without adding content to your LICENSE.md file. For example, nbconvert follows the Jupyter Project convention of using a Modified BSD License (also known as New or Revised or 3-Clause BSD). For a guide on picking the right license for your use case, please see [choose a license](#). If you do not specify the license, your code may be [unusable by many open source projects](#).

---

As you can see the layout is relatively simple, in the case where a template is not needed we would actually have only one file with an Exporter implementation. Of course you can change the layout of your package to have a more fine-grained structure of the subpackage. But lets see what a minimum example looks like.

We are going to write an exporter that:

- exports to html, so we will reuse the built-in html exporter
- changes the file extension to `.test_ext`

```
# file __init__.py
import os
import os.path

from traitlets.config import Config
from nbconvert.exporters.html import HTMLExporter

#-----
# Classes
#-----

class MyExporter(HTMLExporter):
    """
    My custom exporter
    """

    # If this custom exporter should add an entry to the
    # "File -> Download as" menu in the notebook, give it a name here in the
    # `export_from_notebook` class member
    export_from_notebook = "My format"

    def _file_extension_default(self):
        """
        The new file extension is ``.test_ext``
        """
        return '.test_ext'

    @property
    def template_paths(self):
        """
        We want to inherit from HTML template, and have template under
        ``./templates/`` so append it to the search path. (see next section)

        Note: nbconvert 6.0 changed ``template_path`` to ``template_paths``
        """
        return super().template_paths+[os.path.join(os.path.dirname(__file__), "templates
→")]

    def _template_file_default(self):
        """
        We want to use the new template we ship with our library.
        """
        return 'test_template' # full
```

And the template file, that inherits from the html full template and prepend/append text to each markdown cell (see Jinja2 docs for template syntax):

```
{% extends "full.tpl" %}

{% block markdowncell -%}

## this is a markdown cell
```

(continues on next page)

(continued from previous page)

```
{{ super() }}  
## THIS IS THE END
```

```
{% endblock markdowncell %}
```

Assuming you install this package locally, or from PyPI, you can now use:

```
jupyter nbconvert --to mypackage.MyExporter notebook.ipynb
```



## CUSTOMIZING SYNTAX HIGHLIGHTING

Under the hood, nbconvert uses pygments to highlight code. pdf, webpdf and html exporting support changing the highlighting style.

### 13.1 Using Builtin styles

Pygments has a number of builtin styles available. To use them, we just need to set the style setting in the relevant preprocessor.

To change html and webpdf highlighting export with:

```
jupyter nbconvert --to html notebook.ipynb --CSSHTMLHeaderPreprocessor.style=<name>
```

To change pdf and latex highlighting export with:

```
jupyter nbconvert --to pdf notebook.ipynb --LatexPreprocessor.style=<name>
```

where <name> is the name of the pygments style. Available styles may vary from system to system. You can find all available styles with:

```
pygmentize -L styles
```

from a terminal or

```
from pygments.styles import get_all_styles
print(list(get_all_styles()))
```

from python.

You can preview all the styles from an environment that can display html like jupyter notebook with:

```
from pygments.styles import get_all_styles
from pygments.formatters import Terminal256Formatter
from pygments.lexers import PythonLexer
from pygments import highlight

code = """
import os
def function(test=1):
    if test in [3,4]:
        print(test)
"""
```

(continues on next page)

(continued from previous page)

```
for style in get_all_styles():
    highlighted_code = highlight(code, PythonLexer(), Terminal256Formatter(style=style))
    print(f"{style}:\n{highlighted_code}")
```

## 13.2 Making your own styles

To make your own style you must subclass `pygments.styles.Style`, and then you must register your new style with Pygments using their plugin system. This is explained in detail in the [Pygments documentation](#).

## ARCHITECTURE OF NBCONVERT

This is a high-level outline of the basic workflow, structures and objects in nbconvert. Specifically, this exposition has a two-fold goal:

1. to alert you to the affordances available for customisation or direct contributions
2. to provide a map of where and when different events occur, which should aid in tracking down bugs.

### 14.1 A detailed pipeline exploration

Nbconvert takes in a notebook, which is a JSON object, and operates on that object.

This can include operations that take a notebook and return a notebook. For example, that operation could be to execute the notebook as though it were a continuous script; if it were executed `--in-place` then it would overwrite the current notebook. Or it could be that we wish to systematically alter the notebook, for example by clearing all output cells. Format agnostic operations on cell content that do not violate the nbformat spec can be interpreted as a notebook to notebook conversion step; such operations can be performed as part of the preprocessing step.

But often we want to have the notebook's structured content in a different format. Importantly, in many cases the structure of the notebook should be reflected in the structure of the output, adapted to the output's format. For that purpose, the original JSON structure of the document is crucial scaffolding needed to support this kind of structured output. In order to maintain structure, it can be useful to apply our conversion programmatically on the structure itself. To do so, when converting to formats other than the notebook, we use the [jinja](#) templating engine.

The basic unit of structure in a notebook is the cell. Accordingly, since our templating engine is capable of expressing structure, the basic unit in our templates will often be specified at the cell level. Each cell has a certain type; the three most important cell types for our purposes are code, markdown, and raw NbConvert. Code cells can be split further into their input and their output. Operations can also occur separately on input and output and their respective subcomponents. Markdown cells and raw NbConvert cells do not have analogous substructure.

The template's structure then can be seen as a mechanism for selecting content on which to operate. Because the template operates on individual cells, this has some upsides and drawbacks. One upside is that this allows the template to have access to the individual cell's metadata, which enables intelligently transforming the appropriate content. The transformations occur as a series of replacement rules and filters. For many purposes these filters take the form of external calls to [pandoc](#), which is a utility for converting between many different document formats. One downside is that this makes operations that require global coördination (e.g., cross referencing across cells) somewhat challenging to implement as filters inside templates.

Note that all that we've described is happening in memory. This is crucial in order to ensure that this functionality is available when writing files is more challenging. Nonetheless, the reason for using nbconvert almost always involves producing some kind of output file. We take the in-memory object and write a file appropriate for the output type.

The entirety of heretofore described process can be described as part of an **Exporter**. Exporters often involves **Preprocessors**, **filters**, **templates** and **Writers**. These classes and functions are described in greater detail

below.

Finally, one can apply a `Postprocessor` after the writing has occurred. For example, it is common when converting to slides to start a webserver and open a browser window with the newly created document (`--to slides --post serve`).

## 14.2 Classes

### 14.2.1 Exporters

The primary class in nbconvert is the `nbconvert.exporters.exporter.Exporter`. Exporters encapsulate the operation of turning a notebook into another format. There is one `Exporter` for each format supported in nbconvert. The first thing an `Exporter` does is load a notebook, usually from a file via `nbformat`. Most of what a typical `Exporter` does is select and configure preprocessors, filters, and templates. If you want to convert notebooks to additional formats, a new `Exporter` is probably what you are looking for.

**See also:**

*Writing a custom Exporter*

Once the notebook is loaded, it is preprocessed...

### 14.2.2 Preprocessors

A `nbconvert.preprocessors.Preprocessor` is an object that transforms the content of the notebook to be exported. The result of a preprocessor being applied to a notebook is always a notebook. These operations include re-executing the cells, stripping output, removing bundled outputs to separate files, etc. If you want to add operations that modify a notebook before exporting, a preprocessor is the place to start.

**See also:**

*Custom Preprocessors*

Once a notebook is preprocessed, it's time to convert the notebook into the destination format.

### 14.2.3 Templates

Most `Exporters` in nbconvert are a subclass of `nbconvert.exporters.templateexporter.TemplateExporter`, which make use of `jinja` to render a notebook into the destination format.

Nbconvert templates can be selected from the command line with the `--template` option. For example, to use the reveal template with the HTML exporter

```
jupyter nbconvert <path-to-notebook> --to html --template reveal
```

---

**Note:** Since version 6.0, The HTML exporter defaults to the `lab` template which produces a DOM structure corresponding to the notebook component in JupyterLab.

To produce HTML corresponding to the looks of the classic notebook, one can use the `classic` template by passing `--template classic` to the command line.

---

The nbconvert template system has been completely revamped with nbconvert 6.0 to allow for greater extensibility. Nbconvert templates can now be installed as third-party packages and are automatically picked up by nbconvert.



For more details about how to create custom templates, check out the *Creating Custom Templates for nbconvert* section of the documentation.

### 14.2.4 Filters

Filters are Python callables which take something (typically text) as an input, and produce a text output. If you want to perform custom transformations of particular outputs, a filter may be the way to go.

The following code snippet is an excerpt from the main default template of the HTML export. The displayed block determines how text output on `stdout` is displayed in HTML.

```
{% block stream_stdout -%}
<div class="output_subarea output_stream output_stdout output_text">
<pre>
{{- output.text | ansi2html -}}
</pre>
</div>
{%- endblock stream_stdout %}
```

In the `{{- output.text | ansi2html -}}` bit, we invoke the `ansi2html` filter to transform the text output.

Typically, filters are pure functions. However, filters that require some configuration, may be implemented as Configurable classes.

#### See also:

- *Creating Custom Templates for nbconvert*
- *More on Jinja Filters*

Once it has passed through the template, an Exporter is done with the notebook, and returns the file data.

At this point, we have the file data as text or bytes and we can decide where it should end up. When you are using nbconvert as a library, as opposed to the command-line application, this is typically where you would stop, take your exported data, and go on your way.

### 14.2.5 Writers

A *Writer* takes care of writing the resulting file(s) where they should end up. There are two basic Writers in nbconvert:

1. `stdout` - writes the result to `stdout` (for pipe-style workflows)
2. `Files` (default) - writes the result to the filesystem

Once the output is written, nbconvert has done its job.

### 14.2.6 Postprocessors

A *Postprocessor* is something that runs after everything is exported and written to the filesystem. The only postprocessor in nbconvert at this point is the `nbconvert.postprocessors.serve.ServePostProcessor`, which is used for serving *reveal.js* HTML slideshows.



## PYTHON API FOR WORKING WITH NBCONVERT

Contents:

### 15.1 NbConvertApp

See also:

*Configuration options* Configurable options for the nbconvert application

**class** nbconvert.nbconvertapp.NbConvertApp(\*\*kwargs)

Application used to convert from notebook file type (\*.ipynb)

**init\_notebooks()**

Construct the list of notebooks.

If notebooks are passed on the command-line, they override (rather than add) notebooks specified in config files. Glob each notebook to replace notebook patterns with filenames.

**convert\_notebooks()**

Convert the notebooks in the self.notebook traitlet

**convert\_single\_notebook**(notebook\_filename, input\_buffer=None)

Convert a single notebook.

Performs the following steps:

1. Initialize notebook resources
2. Export the notebook to a particular format
3. Write the exported notebook to file
4. (Maybe) postprocess the written file

#### Parameters

- **notebook\_filename** (*str*) –
- **input\_buffer** – If input\_buffer is not None, conversion is done and the buffer is used as source into a file basenamed by the notebook\_filename argument.

**init\_single\_notebook\_resources**(notebook\_filename)

Step 1: Initialize resources

This initializes the resources dictionary for a single notebook.

#### Returns

**resources** dictionary for a single notebook that **MUST** include the following keys:

- `config_dir`: the location of the Jupyter config directory
- `unique_key`: the notebook name
- `output_files_dir`: a directory where output files (not including the notebook itself) should be saved

**Return type** `dict`

**export\_single\_notebook**(*notebook\_filename*, *resources*, *input\_buffer=None*)

Step 2: Export the notebook

Exports the notebook to a particular format according to the specified exporter. This function returns the output and (possibly modified) resources from the exporter.

**Parameters**

- **notebook\_filename** (*str*) – name of notebook file.
- **resources** (*dict*) –
- **input\_buffer** – readable file-like object returning unicode. if not `None`, notebook\_filename is ignored

**Returns**

- *output*
- *dict* – resources (possibly modified)

**write\_single\_notebook**(*output*, *resources*)

Step 3: Write the notebook to file

This writes output from the exporter to file using the specified writer. It returns the results from the writer.

**Parameters**

- **output** –
- **resources** (*dict*) – resources for a single notebook including name, config directory and directory to save output

**Returns** results from the specified writer output of exporter

**Return type** `file`

**postprocess\_single\_notebook**(*write\_results*)

Step 4: Post-process the written file

Only used if a postprocessor has been specified. After the converted notebook is written to a file in Step 3, this post-processes the notebook.

## 15.2 Exporters

See also:

*Configuration options* Configurable options for the nbconvert application

`nbconvert.exporters.export(exporter, nb, **kw)`

Export a notebook object using specific exporter class.

### Parameters

- **exporter** (Exporter class or instance) – Class or instance of the exporter that should be used. If the method initializes its own instance of the class, it is ASSUMED that the class type provided exposes a constructor (`__init__`) with the same signature as the base Exporter class.
- **nb** (NotebookNode) – The notebook to export.
- **config** (*config (optional, keyword arg)*) – User configuration instance.
- **resources** (*dict (optional, keyword arg)*) – Resources used in the conversion process.

### Returns

**output** [str] The resulting converted notebook.

**resources** [dictionary] Dictionary of resources used prior to and during the conversion process.

### Return type `tuple`

`nbconvert.exporters.get_exporter(name, config={})`

Given an exporter name or import path, return a class ready to be instantiated

Raises `ExporterName` if exporter is not found or `ExporterDisabledError` if not enabled

`nbconvert.exporters.get_export_names(config={})`

Return a list of the currently supported export targets

Exporters can be found in external packages by registering them as an `nbconvert.exporter` entrypoint.

### 15.2.1 Exporter base classes

**class** `nbconvert.exporters.Exporter(**kwargs)`

Class containing methods that sequentially run a list of preprocessors on a `NotebookNode` object and then return the modified `NotebookNode` object and accompanying resources dict.

`__init__(config=None, **kw)`

Public constructor

### Parameters

- **config** (`traitlets.config.Config`) – User configuration instance.
- **\*\*kw** – Additional keyword arguments passed to parent `__init__`

**from\_notebook\_node**(*nb, resources=None, \*\*kw*)

Convert a notebook from a notebook node instance.

### Parameters

- **nb** (`NotebookNode`) – Notebook node (dict-like with attr-access)

- **resources** (*dict*) – Additional resources that can be accessed read/write by preprocessors and filters.
- **\*\*kw** – Ignored

**from\_filename**(*filename: str, resources: Optional[dict] = None, \*\*kw*)

Convert a notebook from a notebook file.

#### Parameters

- **filename** (*str*) – Full filename of the notebook file to open and convert.
- **resources** (*dict*) – Additional resources that can be accessed read/write by preprocessors and filters.
- **\*\*kw** – Ignored

**from\_file**(*file\_stream, resources=None, \*\*kw*)

Convert a notebook from a notebook file.

#### Parameters

- **file\_stream** (*file-like object*) – Notebook file-like object to convert.
- **resources** (*dict*) – Additional resources that can be accessed read/write by preprocessors and filters.
- **\*\*kw** – Ignored

**register\_preprocessor**(*preprocessor, enabled=False*)

Register a preprocessor. Preprocessors are classes that act upon the notebook before it is passed into the Jinja templating engine. Preprocessors are also capable of passing additional information to the Jinja templating engine.

#### Parameters

- **preprocessor** (*nbconvert.preprocessors.Preprocessor*) – A dotted module name, a type, or an instance
- **enabled** (*bool*) – Mark the preprocessor as enabled

**class nbconvert.exporters.TemplateExporter**(*\*\*kwargs*)

Exports notebooks into other file formats. Uses Jinja 2 templating engine to output new formats. Inherit from this class if you are creating a new template type along with new filters/preprocessors. If the filters/preprocessors provided by default suffice, there is no need to inherit from this class. Instead, override the `template_file` and `file_extension` traits via a config file.

Filters available by default for templates:

- `add_anchor`
- `add_prompts`
- `ansi2html`
- `ansi2latex`
- `ascii_only`
- `citation2latex`
- `comment_lines`
- `convert_pandoc`
- `escape_html_script`

- `escape_latex`
- `filter_data_type`
- `get_lines`
- `get_metadata`
- `highlight2html`
- `highlight2latex`
- `html2text`
- `indent`
- `ipython2python`
- `json_dumps`
- `markdown2asciidoc`
- `markdown2html`
- `markdown2latex`
- `markdown2rst`
- `path2url`
- `posix_path`
- `prevent_list_blocks`
- `strip_ansi`
- `strip_dollars`
- `strip_files_prefix`
- `strip_trailing_newline`
- `text_base64`
- `wrap_text`

**\_\_init\_\_**(*config=None*, *\*\*kw*)

Public constructor

#### Parameters

- **config**(*config*) – User configuration instance.
- **extra\_loaders**(*list* [of *Jinja Loaders*]) – ordered list of Jinja loader to find templates. Will be tried in order before the default FileSystem ones.
- **template\_file**(*str* (*optional*, *kw arg*)) – Template to use when exporting.

**from\_notebook\_node**(*nb*, *resources=None*, *\*\*kw*)

Convert a notebook from a notebook node instance.

#### Parameters

- **nb** (*NotebookNode*) – Notebook node
- **resources** (*dict*) – Additional resources that can be accessed read/write by preprocessors and filters.

**from\_filename**(*filename*: *str*, *resources*: *Optional[dict]* = *None*, *\*\*kw*)

Convert a notebook from a notebook file.

**Parameters**

- **filename** (*str*) – Full filename of the notebook file to open and convert.
- **resources** (*dict*) – Additional resources that can be accessed read/write by preprocessors and filters.
- **\*\*kw** – Ignored

**from\_file**(*file\_stream*, *resources*=*None*, *\*\*kw*)

Convert a notebook from a notebook file.

**Parameters**

- **file\_stream** (*file-like object*) – Notebook file-like object to convert.
- **resources** (*dict*) – Additional resources that can be accessed read/write by preprocessors and filters.
- **\*\*kw** – Ignored

**register\_preprocessor**(*preprocessor*, *enabled*=*False*)

Register a preprocessor. Preprocessors are classes that act upon the notebook before it is passed into the Jinja templating engine. Preprocessors are also capable of passing additional information to the Jinja templating engine.

**Parameters**

- **preprocessor** (*nbconvert.preprocessors.Preprocessor*) – A dotted module name, a type, or an instance
- **enabled** (*bool*) – Mark the preprocessor as enabled

**register\_filter**(*name*, *jinja\_filter*)

Register a filter. A filter is a function that accepts and acts on one string. The filters are accessible within the Jinja templating engine.

**Parameters**

- **name** (*str*) – name to give the filter in the Jinja engine
- **filter** (*filter*) –

## 15.2.2 Specialized exporter classes

The *NotebookExporter* inherits directly from *Exporter*, while the other exporters listed here inherit either directly or indirectly from *TemplateExporter*.

**class** nbconvert.exporters.**NotebookExporter**(*\*\*kwargs*)

Exports to an IPython notebook.

This is useful when you want to use nbconvert’s preprocessors to operate on a notebook (e.g. to execute it) and then write it back to a notebook file.

**class** nbconvert.exporters.**HTMLExporter**(*\*\*kwargs*)

Exports a basic HTML document. This exporter assists with the export of HTML. Inherit from it if you are writing your own HTML template and need custom preprocessors/filters. If you don’t need custom preprocessors/ filters, just change the ‘template\_file’ config option.



**class** nbconvert.exporters.SlidesExporter(\*\*kwargs)

Exports HTML slides with reveal.js

**class** nbconvert.exporters.LatexExporter(\*\*kwargs)

Exports to a Latex template. Inherit from this class if your template is LaTeX based and you need custom transformers/filters. If you don't need custom transformers/filters, just change the 'template\_file' config option. Place your template in the special "/latex" subfolder of the "../templates" folder.

**class** nbconvert.exporters.MarkdownExporter(\*\*kwargs)

Exports to a markdown document (.md)

**class** nbconvert.exporters.PDFExporter(\*\*kwargs)

Writer designed to write to PDF files.

This inherits from [LatexExporter](#). It creates a LaTeX file in a temporary directory using the template machinery, and then runs LaTeX to create a pdf.

**class** nbconvert.exporters.WebPDFExporter(\*\*kwargs)

Writer designed to write to PDF files.

This inherits from [HTMLExporter](#). It creates the HTML using the template machinery, and then run pypeteer to create a pdf.

**class** nbconvert.exporters.PythonExporter(\*\*kwargs)

Exports a Python code file. Note that the file produced will have a shebang of '#!/usr/bin/env python' regardless of the actual python version used in the notebook.

**class** nbconvert.exporters.RSTExporter(\*\*kwargs)

Exports reStructuredText documents.

## 15.3 Preprocessors

See also:

[Configuration options](#) Configurable options for the nbconvert application

**class** nbconvert.preprocessors.Preprocessor(\*\*kwargs)

A configurable preprocessor

Inherit from this class if you wish to have configurability for your preprocessor.

Any configurable traitlets this class exposed will be configurable in profiles using `c.SubClassName.attribute = value`

You can overwrite [preprocess\\_cell\(\)](#) to apply a transformation independently on each cell or [preprocess\(\)](#) if you prefer your own logic. See corresponding docstring for information.

**Disabled by default and can be enabled via the config by** 'c.YourPreprocessorName.enabled = True'

**\_\_init\_\_**(\*\*kw)

Public constructor

### Parameters

- **config** (*Config*) – Configuration file structure
- **\*\*kw** – Additional keyword arguments passed to parent

**preprocess**(*nb, resources*)

Preprocessing to apply on each notebook.

Must return modified nb, resources.

If you wish to apply your preprocessing to each cell, you might want to override `preprocess_cell` method instead.

#### Parameters

- **nb** (*NotebookNode*) – Notebook being converted
- **resources** (*dictionary*) – Additional resources used in the conversion process. Allows preprocessors to pass variables into the Jinja engine.

**preprocess\_cell**(*cell, resources, index*)

Override if you want to apply some preprocessing to each cell. Must return modified cell and resource dictionary.

#### Parameters

- **cell** (*NotebookNode cell*) – Notebook cell being processed
- **resources** (*dictionary*) – Additional resources used in the conversion process. Allows preprocessors to pass variables into the Jinja engine.
- **index** (*int*) – Index of the cell being processed

## 15.3.1 Specialized preprocessors

### Converting and extracting figures

**class** `nbconvert.preprocessors.ConvertFiguresPreprocessor`(*\*\*kwargs*)

Converts all of the outputs in a notebook from one format to another.

**class** `nbconvert.preprocessors.SVG2PDFPreprocessor`(*\*\*kwargs*)

Converts all of the outputs in a notebook from SVG to PDF.

**class** `nbconvert.preprocessors.ExtractOutputPreprocessor`(*\*\*kwargs*)

Extracts all of the outputs from the notebook file. The extracted outputs are returned in the ‘resources’ dictionary.

### Converting text

**class** `nbconvert.preprocessors.LatexPreprocessor`(*\*\*kwargs*)

Preprocessor for latex destined documents.

Mainly populates the `latex` key in the resources dict, adding definitions for pygments highlight styles.

**class** `nbconvert.preprocessors.HighlightMagicsPreprocessor`(*\*\*kwargs*)

Detects and tags code cells that use a different languages than Python.

## Metadata and header control

**class** nbconvert.preprocessors.**ClearMetadataPreprocessor**(\*\*kwargs)

Removes all the metadata from all code cells in a notebook.

**class** nbconvert.preprocessors.**CSSHTMLHeaderPreprocessor**(\*\*kwargs)

Preprocessor used to pre-process notebook for HTML output. Adds IPython notebook front-end CSS and Pygments CSS to HTML output.

## Removing cells, inputs, and outputs

**class** nbconvert.preprocessors.**ClearOutputPreprocessor**(\*\*kwargs)

Removes the output from all code cells in a notebook.

**class** nbconvert.preprocessors.**RegexRemovePreprocessor**(\*\*kwargs)

Removes cells from a notebook that match one or more regular expression.

For each cell, the preprocessor checks whether its contents match the regular expressions in the `patterns` traitlet which is a list of unicode strings. If the contents match any of the patterns, the cell is removed from the notebook.

To modify the list of matched patterns, modify the `patterns` traitlet. For example, execute the following command to convert a notebook to html and remove cells containing only whitespace:

```
jupyter nbconvert --RegexRemovePreprocessor.patterns="['\s*\Z']" mynotebook.ipynb
```

The command line argument sets the list of patterns to `'\s*\Z'` which matches an arbitrary number of whitespace characters followed by the end of the string.

See <https://regex101.com/> for an interactive guide to regular expressions (make sure to select the python flavor). See <https://docs.python.org/library/re.html> for the official regular expression documentation in python.

**class** nbconvert.preprocessors.**TagRemovePreprocessor**(\*\*kwargs)

Removes inputs, outputs, or cells from a notebook that have tags that designate they are to be removed prior to exporting the notebook.

**remove\_cell\_tags** removes cells tagged with these values

**remove\_all\_outputs\_tags** removes entire output areas on cells tagged with these values

**remove\_single\_output\_tags** removes individual output objects on outputs tagged with these values

**remove\_input\_tags** removes inputs tagged with these values

## Executing Notebooks

**class** nbconvert.preprocessors.**ExecutePreprocessor**(\*\*kwargs)

Executes all the cells in a notebook

**preprocess**(nb: nbformat.notebooknode.NotebookNode, resources=None, km=None)

Preprocess notebook executing each code cell.

The input argument `nb` is modified in-place.

Note that this function recalls `NotebookClient.__init__`, which may look wrong. However since the `preprocess` call acts line an `init` on execution state it's expected. Therefore, we need to capture it here again to properly reset because traitlet assignments are not passed. There is a risk if traitlets apply any side effects for dual `init`. The risk should be manageable, and this approach minimizes side-effects relative to other alternatives.

One alternative but rejected implementation would be to copy the client's init internals which has already gotten out of sync with nbclient 0.5 release before nbconvert 6.0 released.

#### Parameters

- **nb** (*NotebookNode*) – Notebook being executed.
- **resources** (*dictionary (optional)*) – Additional resources used in the conversion process. For example, passing {'metadata': {'path': run\_path}} sets the execution path to run\_path.
- **km** (*KernelManager (optional)*) – Optional kernel manager. If none is provided, a kernel manager will be created.

#### Returns

- **nb** (*NotebookNode*) – The executed notebook.
- **resources** (*dictionary*) – Additional resources used in the conversion process.

#### `preprocess_cell(cell, resources, index)`

Override if you want to apply some preprocessing to each cell. Must return modified cell and resource dictionary.

#### Parameters

- **cell** (*NotebookNode cell*) – Notebook cell being processed
- **resources** (*dictionary*) – Additional resources used in the conversion process. Allows preprocessors to pass variables into the Jinja engine.
- **index** (*int*) – Index of the cell being processed

#### `class nbconvert.preprocessors.CellExecutionError(traceback: str, ename: str, value: str)`

Custom exception to propagate exceptions that are raised during notebook execution to the caller. This is mostly useful when using nbconvert as a library, since it allows to deal with failures gracefully.

#### `nbconvert.preprocessors.coalesce_streams(cell, resources, index)`

Merge consecutive sequences of stream output into single stream to prevent extra newlines inserted at flush calls

#### Parameters

- **cell** (*NotebookNode cell*) – Notebook cell being processed
- **resources** (*dictionary*) – Additional resources used in the conversion process. Allows transformers to pass variables into the Jinja engine.
- **index** (*int*) – Index of the cell being processed

## 15.4 Filters

Filters are for use with the `nbconvert.exporters.templateexporter.TemplateExporter` exporter. They provide a way for you transform notebook contents to a particular format depending on the template you are using. For example, when converting to HTML, you would want to use the `ansi2html()` function to convert ANSI colors (from e.g. a terminal traceback) to HTML colors.

**See also:**

*Exporters* API documentation for the various exporter classes

`nbconvert.filters.add_anchor(html, anchor_link_text='¶')`

Add an id and an anchor-link to an html header

For use on markdown headings

`nbconvert.filters.add_prompts(code, first='>>> ', cont='... ')`

Add prompts to code snippets

`nbconvert.filters.ansi2html(text)`

Convert ANSI colors to HTML colors.

**Parameters** `text` (*unicode*) – Text containing ANSI colors to convert to HTML

`nbconvert.filters.ansi2latex(text)`

Convert ANSI colors to LaTeX colors.

**Parameters** `text` (*unicode*) – Text containing ANSI colors to convert to LaTeX

`nbconvert.filters.ascii_only(s)`

ensure a string is ascii

`nbconvert.filters.citation2latex(s)`

Parse citations in Markdown cells.

This looks for HTML tags having a data attribute names `data-cite` and replaces it by the call to LaTeX cite command. The transformation looks like this:

```
<cite data-cite="granger">(Granger, 2013)</cite>
```

Becomes

```
\cite{granger}
```

Any HTML tag can be used, which allows the citations to be formatted in HTML in any manner.

`nbconvert.filters.comment_lines(text, prefix='# ')`

Build a Python comment line from input text.

**Parameters**

- **text** (*str*) – Text to comment out.
- **prefix** (*str*) – Character to append to the start of each line.

`nbconvert.filters.escape_latex(text)`

Escape characters that may conflict with latex.

**Parameters** `text` (*str*) – Text containing characters that may conflict with Latex

`class nbconvert.filters.DataTypeFilter(**kwargs)`

Returns the preferred display format

`nbconvert.filters.get_lines(text, start=None, end=None)`

Split the input text into separate lines and then return the lines that the caller is interested in.

**Parameters**

- **text** (*str*) – Text to parse lines from.
- **start** (*int*, *optional*) – First line to grab from.
- **end** (*int*, *optional*) – Last line to grab from.

`nbconvert.filters.convert_pandoc(source, from_format, to_format, extra_args=None)`

Convert between any two formats using pandoc.

This function will raise an error if pandoc is not installed. Any error messages generated by pandoc are printed to stderr.

**Parameters**

- **source** (*string*) – Input string, assumed to be valid in `from_format`.
- **from\_format** (*string*) – Pandoc format of source.
- **to\_format** (*string*) – Pandoc format for output.

**Returns** `out` – Output as returned by pandoc.

**Return type** `string`

`class nbconvert.filters.Highlight2HTML(**kwargs)`

`class nbconvert.filters.Highlight2Latex(**kwargs)`

`nbconvert.filters.html2text(element)`

extract inner text from html

Analog of jQuery's `$(element).text()`

`nbconvert.filters.indent(instr, nspaces=4, ntabs=0, flatten=False)`

Indent a string a given number of spaces or tabstops.

`indent(str,nspaces=4,ntabs=0) -> indent str by ntabs+nspaces.`

**Parameters**

- **instr** (*basestring*) – The string to be indented.
- **nspaces** (*int* (*default: 4*)) – The number of spaces to be indented.
- **ntabs** (*int* (*default: 0*)) – The number of tabs to be indented.
- **flatten** (*bool* (*default: False*)) – Whether to scrub existing indentation. If True, all lines will be aligned to the same indentation. If False, existing indentation will be strictly increased.

**Returns** `str|unicode`

**Return type** `string` indented by `ntabs` and `nspaces`.

`nbconvert.filters.ipython2python(code)`

Transform IPython syntax to pure Python syntax

**Parameters** `code` (*str*) – IPython code, to be transformed to pure Python

`nbconvert.filters.markdown2html(source)`

Convert a markdown string to HTML using mistune

`nbconvert.filters.markdown2latex(source, markup='markdown', extra_args=None)`

Convert a markdown string to LaTeX via pandoc.

This function will raise an error if pandoc is not installed. Any error messages generated by pandoc are printed to stderr.

**Parameters**

- **source** (*string*) – Input string, assumed to be valid markdown.

- **markup** (*string*) – Markup used by pandoc’s reader default : pandoc extended markdown (see <https://pandoc.org/README.html#pandocs-markdown>)

**Returns out** – Output as returned by pandoc.

**Return type** *string*

`nbconvert.filters.markdown2rst(source, extra_args=None)`

Convert a markdown string to ReST via pandoc.

This function will raise an error if pandoc is not installed. Any error messages generated by pandoc are printed to stderr.

**Parameters source** (*string*) – Input string, assumed to be valid markdown.

**Returns out** – Output as returned by pandoc.

**Return type** *string*

`nbconvert.filters.path2url(path)`

Turn a file path into a URL

`nbconvert.filters.posix_path(path)`

Turn a path into posix-style path/to/etc

Mainly for use in latex on Windows, where native Windows paths are not allowed.

`nbconvert.filters.prevent_list_blocks(s)`

Prevent presence of enumerate or itemize blocks in latex headings cells

`nbconvert.filters.strip_ansi(source)`

Remove ANSI escape codes from text.

**Parameters source** (*str*) – Source to remove the ANSI from

`nbconvert.filters.strip_dollars(text)`

Remove all dollar symbols from text

**Parameters text** (*str*) – Text to remove dollars from

`nbconvert.filters.strip_files_prefix(text)`

Fix all fake URLs that start with `files/`, stripping out the `files/` prefix. Applies to both urls (for html) and relative paths (for markdown paths).

**Parameters text** (*str*) – Text in which to replace ‘src=’files/real...’ with ‘src=’real...’

`nbconvert.filters.wrap_text(text, width=100)`

Intelligently wrap text. Wrap text without breaking words if possible.

**Parameters**

- **text** (*str*) – Text to wrap.
- **width** (*int*, *optional*) – Number of characters to wrap to, default 100.

## 15.5 Writers

See also:

*Configuration options* Configurable options for the nbconvert application

**class** nbconvert.writers.**WriterBase**(\*\*kwargs)

Consumes output from nbconvert export...() methods and writes to a useful location.

**\_\_init\_\_**(config=None, \*\*kw)

Constructor

**write**(output, resources, \*\*kw)

Consume and write Jinja output.

### Parameters

- **output** (*string*) – Conversion results. This string contains the file contents of the converted file.
- **resources** (*dict*) – Resources created and filled by the nbconvert conversion process. Includes output from preprocessors, such as the extract figure preprocessor.

### 15.5.1 Specialized writers

**class** nbconvert.writers.**DebugWriter**(\*\*kwargs)

Consumes output from nbconvert export...() methods and writes useful debugging information to the stdout. The information includes a list of resources that were extracted from the notebook(s) during export.

**class** nbconvert.writers.**FilesWriter**(\*\*kwargs)

Consumes nbconvert output and produces files.

**class** nbconvert.writers.**StdoutWriter**(\*\*kwargs)

Consumes output from nbconvert export...() methods and writes to the stdout stream.

## 15.6 Postprocessors

See also:

*Configuration options* Configurable options for the nbconvert application

**class** nbconvert.postprocessors.**PostProcessorBase**(\*\*kwargs)

**postprocess**(input)

Post-process output from a writer.



### 15.6.1 Specialized postprocessors

**class** nbconvert.postprocessors.ServePostProcessor(\*\*kwargs)

Post processor designed to serve files

Proxies reveal.js requests to a CDN if no local reveal.js is present

**postprocess**(input)

Serve the build directory with a webserver.



## MAKING AN NBCONVERT RELEASE

This document guides a contributor through creating a release of nbconvert.

### 16.1 Assign all merged PRs to milestones

Go to GitHub and assign all PRs that have been merged to milestones. This will be helpful when you update the changelog. If you go to this [GitHub page](#) you will find all the PRs that currently have no milestones.

### 16.2 Gather all PRs related to milestone

`ghpro` can be used to extract the pull requests by call the following from nbconvert directory (will ask for an API token the first time):

```
github-stats --milestone=$VERSION --since-tag $LAST_VERSION --links
```

### 16.3 Manually categorize tickets

Group the tickets by these general categories (or others if they are relevant). This usually a manual processes to evaluate the changes in each PR.

1. New Features
2. Deprecations
3. Fixing Problems
4. Testing, Docs, and Builds

### 16.4 Collect major changes

From the tickets write up any major features / changes that deserve a paragraph to describe how they work.

## 16.5 Update docs/source/changelog.rst

Copy these changes with the new version to the top of `changelog.rst`. Prior release changelogs can be used to pick formatting of the message.

## 16.6 Check installed tools

Review `CONTRIBUTING.md`, particularly the testing and release sections.

## 16.7 Clean the repository

You can remove all non-tracked files with:

```
git clean -xdi
```

This would ask you for confirmation before removing all untracked files.

Make sure the `dist/` and `build/` folders are clean and avoid stale builds from previous attempts.

## 16.8 Create the release

1. Update the *changelog* to account for all the PRs assigned to this milestone.
2. Update version number in `notebook/_version.py` and remove `.dev` from `dev_info`. Note that the version may already be on the dev version of the number you're releasing.
3. Commit and tag the release with the current version number:

```
git commit -am "release $VERSION"  
git tag $VERSION
```

4. You are now ready to build the `sdist` and `wheel`:

```
python setup.py sdist  
python setup.py bdist_wheel
```

5. You can now test the `wheel` and the `sdist` locally before uploading to PyPI. Make sure to use `twine` to upload the archives over SSL.

```
twine upload dist/*
```

6. The conda-forge bot will automatically add a PR on your behalf to the [nbconvert-feedstock repo](#). You may want to review this PR to ensure conda-forge will be updated cleanly.

## 16.9 Release the new version

Push directly on main, including `--tags` separately

```
git push upstream
git push upstream --tags
```

## 16.10 Return to development state

If all went well, change the notebook/`_version.py` back by adding the `.dev` suffix and moving the version forward to the next patch release number.

## 16.11 Email googlegroup with update letter

Make sure to email [jupyter@googlegroups.com](mailto:jupyter@googlegroups.com) with the subject line of “[ANN] NBConvert \$VERSION – ...” and include at least the significant changes, contributors, and individual PR notes (if not many significant changes).



## CHANGES IN NBCONVERT

### 17.1 6.5.0

- Support bleach 5, add packaging and tinycss2 dependencies by @bollwyvl in [PR #1755](#)
- Drop dependency on testpath. by @anntzer in [PR #1723](#)
- Adopt pre-commit by @blink1073 in [PR #1744](#), [PR #1746](#), [PR #1748](#), [PR #1749](#), [PR #1757](#)
- Add pytest settings and handle warnings by @blink1073 in [PR #1745](#)
- Update cli example by @leahecole in [PR #1753](#)
- Clean up workflows by @blink1073 in [PR #1750](#)

### 17.2 6.4.4

- HTMLExporter: Respect the embed\_images flag for HTML blocks [PR #1721](#)

### 17.3 6.4.3

- Remove ipython genutils [PR #1727](#)
- Add section to customizing showing how to use template inheritance [PR #1719](#)

### 17.4 6.4.2

- Adding theme support for WebPDF exporter [PR #1718](#)
- Add option to embed\_images in Markdown cells [PR #1717](#)
- HTMLExporter: Add theme alias and docs [PR #1716](#)
- Add basic support for federated labextensions themes [PR #1703](#)
- Always hide the collapsor element [PR #1712](#)
- Raise pyppeteer requirement to  $\geq 1, < 1.1$  [PR #1711](#)

## 17.5 6.4.1

- Handle needs\_background cell metadata [PR #1704](#)
- Fix styling regression [PR #1708](#)
- Fix DOM structure of markdown cells in lab template [PR #1709](#)
- CodeMirror style bleed fix [PR #1710](#)

## 17.6 6.4.0

The full list of changes can be seen on the [6.4.0 milestone](#)

- Allow passing extra args to code highlighter [PR #1683](#)
- Prevent page breaks in outputs when printing [PR #1679](#)
- Add collapsers to template [PR #1689](#)
- Optionally speed up validation [PR #1672](#)

## 17.7 6.3.0

The full list of changes can be seen on the [6.3.0 milestone](#)

- Update state filter [PR #1664](#)
- Add slide numbering [PR #1654](#)
- Fix HTML templates mentioned in help docs [PR #1653](#)

## 17.8 6.2.0

The full list of changes can be seen on the [6.2.0 milestone](#)

- Add the ability to fully customize `widget_renderer_url` [PR #1614](#)
- Enable users to customize MathJax URLs [PR #1609](#)
- Add CLI configuration for disable-chromium-sandbox [PR #1625](#)
- Enables webpdf to be rendered with templates [PR #1601](#)
- Adds dejavu [PR #1599](#)



## 17.9 6.1.0

This release is mostly a long list of bug fixes and capability additions. Thanks to the many contributors for helping Improve nbconvert!

The following 31 authors contributed 81 commits.

- Adolph
- Alessandro Finamore
- Angus Hollands
- Atsuo Ishimoto
- Bo
- David Brochart
- Frédéric Collonval
- Jeremy Howard
- Jim Zwartveld
- José Ignacio Romero
- Joyce Er
- joyceerhl
- Kyle Cutler
- Leah E. Cole
- Leah Wasser
- Nihue
- Matthew Seal
- Michael Adolph
- Mohammad Mostafa Farzan
- Okky Mabururi
- Pill-GZ
- ptcane
- Raniere Silva
- Ryan Moe
- Stefan Lang
- Sylvain Corlay
- Tobin Jones
- txoof
- Yuvi Panda

## 17.9.1 Significant Changes

- Dropped Python 3.6 and added Python 3.9 [PR #1542](#): and [PR #1556](#):
- Convert execute preprocessor wrapper to resemble papermill [PR #1448](#):

## 17.9.2 Comprehensive notes

- Feature: support static widgets in Reveal.js slides [PR #1553](#):
- Feature: add speaker notes to Reveal.js template [PR #1543](#):
- Add correct output mimetype to WebPDF exporter [PR #1534](#):
- Set mimetype for webpdf correctly [PR #1514](#):
- Fix docstring issue and a broken link [PR #1576](#):
- Add CLI example for removing cell tag syntax [PR #1504](#):
- Include output of stdin stream in lab template [PR #1454](#):
- Don't use a shell to call inkscape [PR #1512](#):
- JupyterLab export as HTML with widgets fails to load widgets [PR #1474](#):
- Move note inside Reveal.js HTML slideshow [PR #1510](#):
- fix issue 1507: broken command line option `--CSSHTMLHeaderPreprocessor.style=` [PR #1548](#):
- Fix order of template paths [PR #1496](#):
- Changed documentation of `external_exporters` [PR #1582](#):
- Fix template precedence when using a custom template (#1558) [PR #1577](#):
- add pip to docs envt [PR #1571](#):
- Fix CI By Adding PIP to conda envt for docs build [PR #1570](#):
- Explicitly install pip in docs environment.yml [PR #1569](#):
- small update to docs hide cell [PR #1567](#):
- Allow child templates to override mathjax [PR #1551](#):
- Allow `get_export_names` to skip configuration check [PR #1471](#):
- Update docs: Tex Live package on Ubuntu [PR #1555](#):
- Test jupyter\_client [PR #1545](#):
- Update jupyterlab css [PR #1539](#):
- Webpdf: Use a temporary file instead of an URL [PR #1489](#):
- Applied patch for marking network changes [PR #1527](#):
- Change webpdf display name [PR #1515](#):
- Allow disabling pypeteer sandbox [PR #1516](#):
- Make pagination configurable in webpdf [PR #1513](#):
- Fix Reveal.js version in documentation [PR #1509](#):
- Fix dangling reference to `get_template_paths()` [PR #1463](#):

- Solved svg2pdf conversion error if Inkscape is installed into the default path on a windows machine [PR #1469](#):
- fix typo [PR #1499](#):
- Update version dependency of traitlets [PR #1498](#):
- Update execute.py [PR #1457](#):
- Fix code output indentation when running nbconvert --no-input [PR #1444](#):
- fix issue (i'd call it a BUG) #1167 [PR #1450](#):
- #1428 add docstring [PR #1433](#):
- Update nbconvert\_library.ipynb [PR #1438](#):
- Supports isolated iframe when converting to HTML [PR #1593](#)

## 17.10 6.0.7

Primarily a release addressing template extensions issues reported since 6.0 launched.

### 17.10.1 Comprehensive notes

- Comment typo fix [PR #1425](#):
- Documented updated to default conversion changes from 6.0 [PR #1426](#):
- Allow custom template files outside of the template system to set their base template name [PR #1429](#):
- Restored basic template from 5.x [PR #1431](#):
- Added proper support for backwards compatibility templates [PR #1431](#):

## 17.11 6.0.6

A range of bug fixes for webpdf exports

### 17.11.1 Comprehensive notes

- Removed CSS preprocessor from default preprocessor list (fixes classic rendering) [PR #1411](#):
- Fixed error when pickling TemplateExporter [PR #1399](#):
- Support for fractional height html / webpdf exports [PR #1413](#):
- Added short wait time for fonts and rendering in webpdf [PR #1414](#):
- Updated template documentation
- Minor fixes to the webpdf exporter [PR #1419](#):
- Fixup use with a running event loop within webpdf [PR #1420](#):
- Prevent overflow in input areas in lab template [PR #1422](#):

## 17.12 6.0.5

- Revert networkidle2 change which caused custom cdn-fetched widgets in webpdf

## 17.13 6.0.4

### 17.13.1 Comprehensive notes

#### Fixing Problems

- The webpdf exporters does not add pagebreaks anymore before reaching the maximum height allowed by Adobe [PR #1402](#):
- Fixes some timeout issues with the webpdf exporter [PR #1400](#):

## 17.14 6.0.3

Execute preprocessor no longer add illegal execution counts to markdown cells [PR #1396](#):

## 17.15 6.0.2

A patch for a few minor issues raised out of the 6.0 release.

### 17.15.1 Comprehensive notes

#### Fixing Problems

- Added windows work-around fix in CLI for async applications [PR #1383](#):
- Fixed pathed template files to behave correctly for local relative paths without a dot [PR #1381](#):
- ExecuteProcessor now properly has a `preprocess_cell` function to overwrite [PR #1380](#):

#### Testing, Docs, and Builds

- Updated README and docs with guidance on how to get help with nbconvert [PR #1377](#):
- Fixed documentation that was referencing `template_path` instead of `template_paths` [PR #1374](#):

## 17.16 6.0.1

A quick patch to fix an issue with `get_exporter` [PR #1367](#):

## 17.17 6.0

The following authors and reviewers contributed the changes for this release – Thanks you all!

- Ayaz Salikhov
- bnables
- Bo
- David Brochart
- David Cortés
- Eric Wieser
- Florian Rathgeber
- Ian Allison
- James Wilshaw
- Jeremy Tuloup
- Joel Ostblom
- Jon Bannister
- Jonas Drotleff
- Josh Devlin
- Karthikeyan Singaravelan
- Kerwin.Sun
- letmerecall
- Luciano Resende
- Lumír ‘Frenzy’ Balhar
- Maarten A. Breddels
- Maarten Breddels
- Marcel Stimberg
- Matthew Brett
- Matthew Seal
- Matthias Bussonnier
- Matthias Geier
- Miro Hrončok
- Phil Austin
- Praveen Batra
- Ruben Di Battista

- Ruby Werman
- Sang-Yun Oh
- Sergey Kizunov
- Sundar
- Sylvain Corlay
- telamonian
- Thomas Kluyver
- Thomas Ytterdal
- Tyler Makaro
- Yu-Cheng (Henry) Huang

### 17.17.1 Significant Changes

Nbconvert 6.0 is a major release of nbconvert which includes many significant changes.

- Python 2 support was dropped. Currently Python 3.6-3.8 is supported and tested by nbconvert. However, nbconvert 6.0 provides limited support for Python 3.6. nbconvert 6.1 will drop support for Python 3.6. Limited support means we will test and run CI on Python 3.6.12 or higher. Issues that are found only affecting Python 3.6 are not guaranteed to be fixed. We recommend all users of nbconvert use Python 3.7 and higher.
- Unlike previous versions, nbconvert 6.0 relies on the [nbclient](#) package for the execute preprocessor, which allows for asynchronous kernel requests.
- `template_path` has become `template_paths`. If referring to a 5.x style `.tpl` template use the full path with the `template_file` argument to the file. On the command line the pattern is `--template-file=<path/to/file.tpl>`.
- Nbconvert 6.0 includes a new “webpdf” exporter, which renders notebooks in pdf format through a headless web browser, so that complex outputs such as HTML tables, or even widgets are rendered in the same way as with the HTML exporter and a web browser.
- The default template applied when exporting to HTML now produces the same DOM structure as JupyterLab, and is styled using JupyterLab’s CSS. The pygments theme in use mimics JupyterLab’s codemirror mode with the same CSS variables, so that custom JupyterLab themes could be applied. The classic notebook styling can still be enabled with

```
jupyter nbconvert --to html --template classic
```

- Nbconvert 6.0 includes a new system for creating custom templates, which can now be installed as packages. A custom “foobar” template is installed in Jupyter’s data directory under `nbconvert/templates` and has the form of a directory containing all resources. Templates specify their base template as well as other configuration parameters in a `conf.json` at the root of the template directory.
- The “slideshow” template now makes use of RevealJS version 4. It can now be used with the HTML exporter with

```
jupyter nbconvert --to html --template reveal
```

The `--to slides` exporter is still supported for convenience.

- Inkscape 1.0 is now supported, which had some breaking changes that prevented 5.x versions of nbconvert from converting documents on some systems that updated.

## 17.17.2 Remaining changes

We merged 105 pull requests! Rather than enumerate all of them we'll link to the github page which contains the many smaller impact improvements.

The full list can be seen [on GitHub](#)

## 17.18 5.6.1

The following authors and reviewers contributed the changes for this release – Thanks you all!

- Charles Frye
- Chris Holdgraf
- Felipe Rodrigues
- Gregor Sturm
- Jim
- Kerwin Sun
- Ryan Beesley
- Matthew Seal
- Matthias Geier
- thuy-van
- Tyler Makaro

### 17.18.1 Significant Changes

#### RegExRemove applies to all cells

RegExRemove preprocessor now removes cells regardless of cell outputs. Before this only cells that had outputs were filtered.

### 17.18.2 Comprehensive notes

#### New Features

- Add support for alt tags for jpeg and png images [PR #1112](#):
- Allow HTML header anchor text to be HTML [PR #1101](#):
- Change RegExRemove to remove code cells with output [PR #1095](#):
- Added cell tag data attributes to HTML exporter [PR #1090](#): and [PR #1089](#):

## Fixing Problems

- Update `svg2pdf.py` to search the `PATH` for inkscape [PR #1115](#):
- Fix latex dependencies installation command for Ubuntu systems [PR #1109](#):

## Testing, Docs, and Builds

- Added Circle CI builds for documentation [PR #1114](#): [PR #1120](#)., and [PR #1116](#):
- Fix typo in argument name in docstring (`TagRemovePreprocessor`) [PR #1103](#):
- Changelog typo fix [PR #1100](#):
- Updated API page for `TagRemovePreprocessor` and `TemplateExporter` [PR #1088](#):
- Added `remove_input_tag` traitlet to the docstring [PR #1088](#):

## 17.19 5.6

The following 24 authors and reviewers contributed 224 commits – Thank you all!

- 00Kai0
- Aidan Feldman
- Alex Rudy
- Alexander Kapshuna
- Alexander Rudy
- amniskin
- Carol Willing
- Dustin H
- Hsiaoming Yang
- imtsuki
- Jessica B. Hamrick
- KrocodileDandy
- Kunal Marwaha
- Matthew Seal
- Matthias Geier
- Miro Hrončok
- M Pacer
- Nils Japke
- njapke
- Sebastian Führ
- Sylvain Corlay
- Tyler Makaro



- Valery M
- Wayne Witzel

The full list of changes they made can be seen [on GitHub](#)

## 17.19.1 Significant Changes

### Jupyter Client Pin

The `jupyter_client` dependency is now pinned to `>5.3.1`. This is done to support the *Parallel NBConvert* below, and future versions may require interface changes from that version.

### Parallel NBConvert

NBConvert `--execute` can now be run in parallel via threads, multiprocessing, or async patterns! This means you can now parallelize nbconvert via a bash loop, or a python concurrency pattern and it should be able to execute those notebooks in parallel.

Kernels have varying support for safe concurrent execution. The ipython kernel (ipykernel version 1.5.2 and higher) should be safe to run concurrently using Python 3. However, the Python 2 ipykernel does not always provide safe concurrent execution and sometimes fails with a socket bind exception. Unlike ipykernel which is maintained by the project, other community-maintained kernels may have varying support for concurrent execution, and these kernels were not tested heavily.

Issues for nbconvert can be viewed here: [PR #1018](#);, and [PR #1017](#):

### Execute Loop Rewrite

This release completely rewrote the execution loop responsible for monitoring kernel messages until cell execution is completed. This removes an error where kernel messages could be dropped if too many were posted too quickly. Furthermore, the change means that messages are not buffered. Now, messages can be logged immediately rather than waiting for the cell to terminate.

See [PR #994](#): for exact code changes if you're curious.

## 17.19.2 Comprehensive notes

### New Features

- Make a default global location for custom user templates [PR #1028](#):
- Parallel execution improvements [PR #1018](#);, and [PR #1017](#):
- Added `store_history` option to `preprocess_cell` and `run_cell` [PR #1055](#):
- Simplify the function signature for `preprocess()` [PR #1042](#):
- Set flag to not always stop kernel execution on errors [PR #1040](#):
- `setup_preprocessor` passes kwargs to `start_new_kernel` [PR #1021](#):

## Fixing Problems

- Very fast stream outputs no longer drop some messages [PR #994](#):
- LaTeX errors now properly raise exceptions [PR #1053](#):
- Improve template whitespacing [PR #1076](#):
- Fixes for character in LaTeX exports and filters [PR #1068](#)., [PR #1039](#)., [PR #1024](#)., and [PR #1077](#):
- Mistune pinned in preparation for 2.0 release [PR #1074](#):
- Require mock only on Python 2 [PR #1060](#): and [PR #1011](#):
- Fix selection of mimetype when converting to HTML [PR #1036](#):
- Correct a few typos [PR #1029](#):
- Update `export_from_notebook` names [PR #1027](#):
- Dedenting html in `ExtractOutputPreprocessor` [PR #1023](#):
- Fix backwards incompatibility with `markdown2html` [PR #1022](#):
- Fixed html image tagging [PR #1013](#):
- Remove unnecessary css [PR #1010](#):

## Testing, Docs, and Builds

- Pip-install nbconvert on readthedocs.org [PR #1069](#):
- Fix various doc build issues [PR #1051](#)., [PR #1050](#)., [PR #1019](#)., and [PR #1048](#):
- Add issue templates [PR #1046](#):
- Added instructions for bumping the version forward when releasing [PR #1034](#):
- Fix Testing on Windows [PR #1030](#):
- Refactored `test_run_notebooks` [PR #1015](#):
- Fixed documentation typos [PR #1009](#):

## 17.20 5.5

The following 18 authors contributed 144 commits – Thank you all!

- Benjamin Ragan-Kelley
- Clayton A Davis
- Dinne Bosman
- Doug Blank
- Henrique Silva
- Jeff Hale
- Lukasz Mitusinski
- M Pacer
- Maarten Breddels

- Madhumitha N
- Matthew Seal
- Paul Gowder
- Philipp A
- Rick Lupton
- Rüdiger Busche
- Thomas Kluyver
- Tyler Makaro
- WtRan

The full list of changes they made can be seen [on GitHub](#)

## 17.20.1 Significant Changes

### Deprecations

Python 3.4 support was dropped. Many of our upstream libraries stopped supporting 3.4 and it was found that serious bugs were being caught during testing against those libraries updating past 3.4.

See [PR #979](#) for details.

### IPyWidget Support

Now when a notebook executing contains [Jupyter Widgets](#), the state of all the widgets can be stored in the notebook's metadata. This allows rendering of the live widgets on, for instance nbviewer, or when converting to html.

You can tell nbconvert to not store the state using the `store_widget_state` argument:

```
jupyter nbconvert --ExecutePreprocessor.store_widget_state=False --to notebook --execute_
↪ mynotebook.ipynb
```

This widget rendering is not performed against a browser during execution, so only widget default states or states manipulated via user code will be calculated during execution. `%%javascript` cells will execute upon notebook rendering, enabling complex interactions to function as expected when viewed by a UI.

If you can't view widget results after execution, you may need to select *File* → *Trust Notebook* in the menu.

See [PR #779](#), [PR #900](#), and [PR #983](#) for details.

### Execute Preprocessor Rework

Based on monkey patching required in [papermill](#) the `run_cell` code path in the `ExecutePreprocessor` was reworked to allow for accessing individual message parses without reimplementing the entire function. Now there is a `process_message` function which take a ZeroMQ message and applies all of its side-effect updates on the cell/notebook objects before returning the output it generated, if it generated any such output.

The change required a much more extensive test suite covering cell execution as test coverage on the various, sometimes wonky, code paths made improvements and reworks impossible to prove undamaging. Now changes to kernel message processing has much better coverage, so future additions or changes with specs over time will be easier to add.

See [PR #905](#) and [PR #982](#) for details

## Out Of Memory Kernel Failure Catches

When running out of memory on a machine, if the kernel process was killed by the operating system it would result in a timeout error at best and hang indefinitely at worst. Now regardless of timeout configuration, if the underlying kernel process dies before emitting any messages to the effect an exception will be raised notifying the consumer of the lost kernel within a few seconds.

See [PR #959](#), [PR #971](#), and [PR #998](#) for details

## Latex / PDF Template Improvements

The latex template was long overdue for improvements. The default template had a rewrite which makes exports for latex and pdf look a lot better. Code cells in particular render much better with line breaks and styling the more closely matches notebook browser rendering. Thanks t-makaro for the efforts here!

See [PR #992](#) for details

## 17.20.2 Comprehensive notes

### New Features

- IPyWidget Support [PR #779](#), [PR #900](#), and [PR #983](#)
- A new ClearMetadata Preprocessor is available [PR #805](#):
- Support for pandoc 2 [PR #964](#):
- New, and better, latex template [PR #992](#):

### Fixing Problems

- Refactored execute preprocessor to have a process\_message function [PR #905](#):
- Fixed OOM kernel failures hanging [PR #959](#) and [PR #971](#):
- Fixed latex export for svg data in python 3 [PR #985](#):
- Enabled configuration to be shared to exporters from script exporter [PR #993](#):
- Make latex errors less verbose [PR #988](#):
- Typo in template syntax [PR #984](#):
- Improved attachments +fix supporting non-unique names [PR #980](#):
- PDFExporter “output\_mimetype” traitlet is not longer ‘text/latex’ [PR #972](#):
- FIX: respect wait for clear\_output [PR #969](#):
- address deprecation warning in cgi.escape [PR #963](#):
- Correct inaccurate description of available LaTeX template [PR #958](#):
- Fixed kernel death detection for executions with timeouts [PR #998](#):
- Fixed export names for various templates [PR #1000](#), [PR #1001](#), and [PR #1001](#):

## Deprecations

- Dropped support for python 3.4 [PR #979](#):
- Removed deprecated `export_by_name` [PR #945](#):

## Testing, Docs, and Builds

- Added tests for each branch in `execute`'s `run_cell` method [PR #982](#):
- Mention formats in `-to` options more clearly [PR #991](#):
- Adds `ascii` output type to command line docs page, mention image folder output [PR #956](#):
- Simplify `setup.py` [PR #949](#):
- Use `utf-8` encoding in `execute_api` example [PR #921](#):
- Upgrade `pytest` on Travis [PR #941](#):
- Fix LaTeX base template name in docs [PR #940](#):
- Updated release instructions based on 5.4 release walk-through [PR #887](#):
- Fixed broken link to `jinja` docs [PR #997](#):

## 17.21 5.4.1

### [5.4.1 on Github](#)

Thanks to the following 11 authors who contributed 57 commits.

- Benjamin Ragan-Kelley
- Carol Willing
- Clayton A Davis
- Daniel Rodriguez
- M Pacer
- Matthew Seal
- Matthias Geier
- Matthieu Parizy
- Rüdiger Busche
- Thomas Kluyver
- Tyler Makaro

## 17.21.1 Comprehensive notes

### New Features

- Expose pygments styles [PR #889](#):
- Tornado 6.0 support – Convert proxy handler from callback to coroutine [PR #937](#):
- Add option to overwrite the `highlight_code` filter [PR #877](#):

### Fixing Problems

- Mathjax.tpl fix for rendering Latex in html [PR #932](#):
- Backwards compatibility for empty kernel names [PR #927](#) [PR #924](#)

### Testing, Docs, and Builds

- DOC: Add missing language specification to code-block [PR #882](#):

## 17.22 5.4

[5.4 on Github](#)

## 17.22.1 Significant Changes

### Deprecations

Python 3.3 support was dropped. The version of python is no longer common and new versions have many fixes and interface improvements that warrant the change in support.

See [PR #843](#) for implementation details.

### Changes in how we handle metadata

There were a few new metadata fields which are now respected in nbconvert.

`nb.metadata.authors` metadata attribute will be respected in latex exports. Multiple authors will be added with , separation against their names.

`nb.metadata.title` will be respected ahead of `nb.metadata.name` for title assignment. This better matches with the notebook format.

`nb.metadata.filename` will override the default `output_filename_template` when extracting notebook resources in the `ExtractOutputPreprocessor`. The attribute is helpful for when you want to consistently fix to a particular output filename, especially when you need to set image filenames for your exports.

The `raises-exception` cell tag (`nb.cells[].metadata.tags[raises-exception]`) allows for cell exceptions to not halt execution. The tag is respected in the same way by `nbval` and other notebook interfaces. `nb.metadata.allow_errors` will apply this rule for all cells. This feature is toggleable with the `force_raise_errors` configuration option. Errors from executing the notebook can be allowed with a `raises-exception` tag on a single cell, or the `allow_errors` configurable option for all cells. An allowed error will be recorded in notebook output, and execution will continue. If an error occurs when it is not explicitly allowed, a `'CellExecutionError'` will be raised. If

`force_raise_errors` is `True`, `CellExecutionError` will be raised for any error that occurs while executing the notebook. This overrides both the `allow_errors` option and the `raises-exception` cell tags.

See [PR #867](#), [PR #703](#), [PR #685](#), [PR #672](#), and [PR #684](#) for implementation changes.

### Configurable kernel managers when executing notebooks

The kernel manager can now be optionally passed into the `ExecutePreprocessor.preprocess` and the `execute_nb` functions as the keyword argument `km`. This means that the kernel can be configured as desired before beginning preprocessing.

This is useful for executing in a context where the kernel has external dependencies that need to be set to non-default values. An example of this might be a Spark kernel where you wish to configure the Spark cluster location ahead of time without building a new kernel.

Overall the `ExecutePreprocessor` has been reworked to make it easier to use. Future releases will continue this trend to make this section of the code more inheritable and reusable by others. We encourage you read the source code for this version if you're interested in the detailed improvements.

See [PR #852](#) for implementation changes.

### Surfacing exporters in front-ends

Exporters are now exposed for front-ends to consume, including classic notebook. As an example, this means that latex exporter will be made available for latex 'text/latex' media type from the Download As interface.

See [PR #759](#) and [PR #864](#) for implementation changes.

### Raw Templates

Template exporters can now be assigned raw templates as string attributes by setting the `raw_template` variable.

```
class AttrExporter(TemplateExporter):
    # If the class has a special template and you want it defined within the class
    raw_template = """{%- extends 'rst.tpl' -%}
{%- block in_prompt -%}
raw template
{%- endblock in_prompt -%}
"""
    exporter_attr = AttrExporter()
    output_attr, _ = exporter_attr.from_notebook_node(nb)
    assert "raw template" in output_attr
```

See [PR #675](#) for implementation changes.

## New command line flags

The `--no-input` will hide input cells on export. This is great for notebooks which generate “reports” where you want the code that was executed to not appear by default in the extracts.

An alias for notebook was added to exporter commands. Now `--to ipynb` will behave as `--to notebook` does.

See [PR #825](#) and [PR #873](#) for implementation changes.

## 17.22.2 Comprehensive notes

### New Features

- No input flag (`--no-input`) [PR #825](#)
- Add alias `--to ipynb` for notebook exporter [PR #873](#)
- Add `export_from_notebook` [PR #864](#)
- If set, use `nb.metadata.authors` for LaTeX author line [PR #867](#)
- Populate `language_info` metadata when executing [PR #860](#)
- Support for `\mathscr` [PR #830](#)
- Allow the execute preprocessor to make use of an existing kernel [PR #852](#)
- Refactor `ExecutePreprocessor` [PR #816](#)
- Update widgets CDN for ipywidgets 7 w/fallback [PR #792](#)
- Add support for adding custom exporters to the “Download as” menu. [PR #759](#)
- Enable ANSI underline and inverse [PR #696](#)
- Update notebook css to 5.4.0 [PR #748](#)
- Change default for slides to direct to the reveal cdn rather than locally [PR #732](#)
- Use “title” instead of “name” for metadata to match the notebook format [PR #703](#)
- Img filename metadata [PR #685](#)
- Added MathJax compatibility definitions [PR #687](#)
- Per cell exception [PR #684](#)
- Simple API for in-memory templates [PR #674](#) [PR #675](#)
- Set `BIBINPUTS` and `BSTINPUTS` environment variables when making PDF [PR #676](#)
- If `nb.metadata.title` is set, default to that for notebook [PR #672](#)



## Deprecations

- Drop support for python 3.3 [PR #843](#)
- Default conversion method on the CLI was removed (`--to html` now required)

## Fixing Problems

- Fix api break [PR #872](#)
- Don't remove empty cells by default [PR #784](#)
- Handle attached images in html converter [PR #780](#)
- No need to check for the channels already running [PR #862](#)
- Update font-awesome version for slides [PR #793](#)
- Properly treat JSON data [PR #847](#)
- Skip executing empty code cells [PR #739](#)
- Ppdate log.warn (deprecated) to log.warning [PR #804](#)
- Cleanup notebook.tex during PDF generation [PR #768](#)
- Windows unicode error fixed, nosetest added to setup.py [PR #757](#)
- Better content hiding; template & testing improvements [PR #734](#)
- Fix Jinja syntax in custom template example. [PR #738](#)
- Fix for an issue with empty math block [PR #729](#)
- Add parser for Multiline math for LaTeX blocks [PR #716](#) [PR #717](#)
- Use defusedxml to parse potentially untrusted XML [PR #708](#)
- Fixes for traitlets 4.1 deprecation warnings [PR #695](#)

## Testing, Docs, and Builds

- A couple of typos [PR #870](#)
- Add python\_requires metadata. [PR #871](#)
- Document `--inplace` command line flag. [PR #839](#)
- Fix minor typo in `usage.rst` [PR #863](#)
- Add note about local `reveal_url_prefix` [PR #844](#)
- Move `onlyif_cmds_exist` decorator to test-specific utils [PR #854](#)
- Include LICENSE file in wheels [PR #827](#)
- Added Ubuntu Linux Instructions [PR #724](#)
- Check for too recent of pandoc version [PR #814](#) [PR #872](#)
- Removing more nose remnants via dependencies. [PR #758](#)
- Remove offline statement and add some clarifications in slides docs [PR #743](#)
- Linkify PR number [PR #710](#)

- Added shebang for python [PR #694](#)
- Upgrade mistune dependency [PR #705](#)
- add feature to improve docs by having links to prs [PR #662](#)
- Update notebook CSS from version 4.3.0 to 5.1.0 [PR #682](#)
- Explicitly exclude or include all files in Manifest. [PR #670](#)

## 17.23 5.3.1

[5.3.1 on Github](#)

- MANIFEST.in updated to include LICENSE and scripts/ when creating sdist. [PR #666](#)

## 17.24 5.3

[5.3 on Github](#)

### 17.24.1 Major features

#### Tag Based Element Filtering

For removing individual elements from notebooks, we need a way to signal to nbconvert that the elements should be removed. With this release, we introduce the use of tags for that purpose.

Tags are user-defined strings attached to cells or outputs. They are stored in cell or output metadata. For more on tags see the [nbformat docs on cell metadata](#).

#### Usage:

1. Apply tags to the elements that you want to remove.

For removing an entire cell, the cell input, or all cell outputs apply the tag to the cell.

For removing individual outputs, put the tag in the output metadata using a call like `display(your_output_element, metadata={tags=[<your_tags_here>]})`.

*NB:* Use different tags depending on whether you want to remove the entire cell, the input, all outputs, or individual outputs.

2. Add the tags for removing the different kinds of elements to the following traitlets. Which kind of element you want to remove determines which traitlet you add the tags to.

The following traitlets remove elements of different kinds:

- `remove_cell_tags`: removes cells
- `remove_input_tags`: removes inputs
- `remove_all_outputs_tag`: removes all outputs
- `remove_single_output_tag`: removes individual outputs

## 17.24.2 Comprehensive notes

- new: configurable browser in `ServePostProcessor` [PR #618](#)
- new: `--clear-output` command line flag to clear output in-place [PR #619](#)
- new: remove elements based on tags with `TagRemovePreprocessor`. [PR #640](#), [PR #643](#)
- new: `CellExecutionError` can now be imported from `nbconvert.preprocessors` [PR #656](#)
- new: slides now can enable scrolling and custom transitions [PR #600](#)
- docs: Release instructions for nbviewer-deploy
- docs: improved instructions for handling errors using the `ExecutePreprocessor` [PR #656](#)
- tests: better height/width metadata testing for images in rst & html [PR #601](#) [PR #602](#)
- tests: normalise base64 output data to avoid false positives [PR #650](#)
- tests: normalise ipython traceback messages to handle old and new style [PR #631](#)
- bug: mathjax obeys `\\(\\)` & `\\[\\]` (both nbconvert & pandoc) [PR #609](#) [PR #617](#)
- bug: specify default templates using extensions [PR #639](#)
- bug: fix pandoc version number [PR #638](#)
- bug: require recent mistune version [PR #630](#)
- bug: catch errors from IPython `execute_reply` and `error` messages [PR #642](#)
- nose completely removed & dependency dropped [PR #595](#) [PR #660](#)
- mathjax processing in mistune now only uses inline grammar [PR #611](#)
- `removeRegex` now enabled by default on all `TemplateExporters`, does not remove cells with outputs [PR #616](#)
- validate notebook after applying each preprocessor (allowing additional attributes) [PR #645](#)
- changed `COPYING.md` to `LICENSE` for more standard licensing that GitHub knows how to read [PR #654](#)

## 17.25 5.2.1

[5.2 on GitHub](#)

### 17.25.1 Major features

In this release (along with the usual bugfixes and documentation improvements, which are legion) we have a few new major features that have been requested for a long time:

## Global Content Filtering

You now have the ability to remove input or output from code cells, markdown cells and the input and output prompts. The easiest way to access all of these is by using traitlets like `TemplateExporter.exclude_input = True` (or, for example `HTMLExporter.exclude_markdown = True` if you wanted to make it specific to HTML output). On the command line if you just want to not have input or output prompts just use `--no-prompt`.

## Execute notebooks from a function

You can now use the `executenb` function to execute notebooks as though you ran the `execute` preprocessor on the notebooks. It returns the standard notebook and resources options.

## Remove cells based on regex pattern

This removes cells based on their matching a regex pattern (by default, empty cells). This is the `RegexRemovePreprocessor`.

## Script exporter entrypoints for nonpython scripts

Now there is an entrypoint for having an exporter specific to the type of script that is being exported. While designed for use with the `IRkernel` in particular (with a script exporter focused on exporting R scripts) other non-python kernels that wish to have a language specific exporter can now surface that directly.

## 17.25.2 Comprehensive notes

- new: configurable `ExecutePreprocessor.startup_timeout` configurable [PR #583](#)
- new: `RemoveCell` preprocessor based on cell content (defaults to empty cell) [PR #575](#)
- new: function for executing notebooks: `executenb` [PR #573](#)
- new: global filtering to remove inputs, outputs, markdown cells (&c.), this works on all templates [PR #554](#)
- new: script exporter entrypoint [PR #531](#)
- new: configurable anchor link text (previously `¶`) `HTMLExporter.anchor_link_text` [PR #522](#)
- new: configurable values for slides exporter [PR #542](#) [PR #558](#)
- improved releases (how-to documentation, version-number generation and checking) [PR #593](#)
- doc improvements [PR #593](#) [PR #580](#) [PR #565](#) [PR #554](#)
- language information from cell magics (for highlighting) is now included in more formats [PR #586](#)
- mathjax upgrades and cdn fixes [PR #584](#) [PR #567](#)
- better CI [PR #571](#) [PR #540](#)
- better traceback behaviour when execution errs [PR #521](#)
- deprecated nose test features removed [PR #519](#)
- bug fixed: we now respect width and height metadata on jpeg and png mimetype outputs [PR #588](#)
- bug fixed: now we respect the `resolve_references` filter in `report.tplx` [PR #577](#)
- bug fixed: output metadata now is removed by `ClearOutputPreprocessor` [PR #569](#)

- bug fixed: display id respected in execute preprocessor [PR #563](#)
- bug fixed: dynamic defaults for optional jupyter\_client import [PR #559](#)
- bug fixed: don't self-close non-void HTML tags [PR #548](#)
- bug fixed: upgrade jupyter\_client dependency to 4.2 [PR #539](#)
- bug fixed: LaTeX output through md→LaTeX conversion shouldn't be touched [PR #535](#)
- bug fixed: now we escape < inside math formulas when converting to html [PR #514](#)

### 17.25.3 Credits

This release has been larger than previous releases. In it 33 authors contributed a total of 546 commits.

Many thanks to the following individuals who contributed to this release (in alphabetical order):

- Adam Chainz
- Andreas Mueller
- Bartosz T
- Benjamin Ragan-Kelley
- Carol Willing
- Damián Avila
- Elliot Marsden
- Gao, Xiang
- Jaeho Shin
- Jan Schulz
- Jeremy Kun
- Jessica B. Hamrick
- John B Nelson
- juhasch
- Livia Barazzetti
- M Pacer
- Matej Urbas
- Matthias Bussonnier
- Matthias Geier
- Maximilian Albert
- Michael Scott Cuthbert
- Nicholas Bollweg
- Paul Gowder
- Paulo Villegas
- Peter Parente
- Philipp A

- Scott Sanderson
- Srinivas Reddy Thatiparthi
- Sylvain Corlay
- Thomas Kluyver
- Till Hoffmann
- Xiang Gao
- YuviPanda

## 17.26 5.1.1

### 5.1.1 on GitHub

- fix version numbering because of incomplete previous version number

## 17.27 5.1

### 5.1 on GitHub

- improved CSS (specifically tables, in line with notebook) [PR #498](#)
- improve in-memory templates handling [PR #491](#)
- test improvements [PR #516](#) [PR #509](#) [PR #505](#)
- new configuration option: IOPub timeout [PR #513](#)
- doc improvements [PR #489](#) [PR #500](#) [PR #493](#) [PR #506](#)
- newly customizable: output prompt [PR #500](#)
- more python2/3 compatible unicode handling [PR #502](#)

## 17.28 5.0

### 5.0 on GitHub

- Use **xelatex** by default for latex export, improving unicode and font support.
- Use entrypoints internally to access Exporters, allowing for packages to declare custom exporters more easily.
- New ASCIIDoc Exporter.
- New preprocessor for sanitised html output.
- New general `convert_pandoc` filter to reduce the need to hard-code lists of filters in templates.
- Use pytest, nose dependency to be removed.
- Refactored Exporter code to avoid ambiguity and cyclic dependencies.
- Update to traitlets 4.2 API.
- Fixes for Unicode errors when showing execution errors on Python 2.
- Default math font matches default Palatino body text font.

- General documentation improvements. For example, testing, installation, custom exporters.
- Improved link handling for LaTeX output
- Refactored the automatic id generation.
- New `kernel_manager_class` configuration option for allowing systems to be set up to resolve kernels in different ways.
- Kernel errors now will be logged for debugging purposes when executing notebooks.

## 17.29 4.3

### 4.3 on GitHub

- added live widget rendering for html output, nbviewer by extension

## 17.30 4.2

### 4.2 on GitHub

- *Custom Exporters* can be provided by external packages, and registered with nbconvert via setuptools entrypoints.
- allow nbconvert reading from stdin with `--stdin` option (write into notebook basename)
- Various ANSI-escape fixes and improvements
- Various LaTeX/PDF export fixes
- Various fixes and improvements for executing notebooks with `--execute`.

## 17.31 4.1

### 4.1 on GitHub

- setuptools fixes for entrypoints on Windows
- various fixes for exporters, including slides, latex, and PDF
- fixes for exceptions met during execution
- include markdown outputs in markdown/html exports

## 17.32 4.0

### 4.0 on GitHub





## NEED HELP?

### 18.1 Technical Support

- [GitHub Issues and Bug Reports](#). A place to report bugs or regressions found for nbconvert
- [Community Technical Support and Discussion - Jupyter Discourse](#) : A place for installation, configuration, and troubleshooting assistance by the Jupyter community. As a non-profit project with maintainers who are primarily volunteers, we rely on the community for technical support. Please use Discourse to ask questions and share your knowledge.

### 18.2 Documentation

- [Documentation for Jupyter nbconvert PDF](#)
- [nbconvert examples repo on GitHub](#)
- [Documentation for Project Jupyter](#)

### 18.3 Jupyter Resources

- [Jupyter mailing list](#)
- [Project Jupyter website](#)



## INDICES AND TABLES

- `genindex`
- `modindex`
- `search`



## PYTHON MODULE INDEX

### n

- `nbconvert`, [85](#)
- `nbconvert.exporters`, [87](#)
- `nbconvert.filters`, [94](#)
- `nbconvert.nbconvertapp`, [85](#)
- `nbconvert.postprocessors`, [98](#)
- `nbconvert.writers`, [98](#)



## Symbols

`__init__()` (*nbconvert.exporters.Exporter* method), 87  
`__init__()` (*nbconvert.exporters.TemplateExporter* method), 89  
`__init__()` (*nbconvert.preprocessors.Preprocessor* method), 91  
`__init__()` (*nbconvert.writers.WriterBase* method), 98

## A

`add_anchor()` (*in module nbconvert.filters*), 94  
`add_prompts()` (*in module nbconvert.filters*), 95  
`ansi2html()` (*in module nbconvert.filters*), 95  
`ansi2latex()` (*in module nbconvert.filters*), 95  
`ascii_only()` (*in module nbconvert.filters*), 95

## C

`CellExecutionError` (class in *nbconvert.preprocessors*), 94  
`citation2latex()` (*in module nbconvert.filters*), 95  
`ClearMetadataPreprocessor` (class in *nbconvert.preprocessors*), 93  
`ClearOutputPreprocessor` (class in *nbconvert.preprocessors*), 93  
`coalesce_streams()` (*in module nbconvert.preprocessors*), 94  
`comment_lines()` (*in module nbconvert.filters*), 95  
`convert_notebooks()` (*nbconvert.nbconvertapp.NbConvertApp* method), 85  
`convert_pandoc()` (*in module nbconvert.filters*), 95  
`convert_single_notebook()` (*nbconvert.nbconvertapp.NbConvertApp* method), 85  
`ConvertFiguresPreprocessor` (class in *nbconvert.preprocessors*), 92  
`CSSHTMLHeaderPreprocessor` (class in *nbconvert.preprocessors*), 93

## D

`DataTypeFilter` (class in *nbconvert.filters*), 95  
`DebugWriter` (class in *nbconvert.writers*), 98

## E

`escape_latex()` (*in module nbconvert.filters*), 95  
`ExecutePreprocessor` (class in *nbconvert.preprocessors*), 93  
`export()` (*in module nbconvert.exporters*), 87  
`export_single_notebook()` (*nbconvert.nbconvertapp.NbConvertApp* method), 86  
`Exporter` (class in *nbconvert.exporters*), 87  
`ExtractOutputPreprocessor` (class in *nbconvert.preprocessors*), 92

## F

`FilesWriter` (class in *nbconvert.writers*), 98  
`from_file()` (*nbconvert.exporters.Exporter* method), 88  
`from_file()` (*nbconvert.exporters.TemplateExporter* method), 90  
`from_filename()` (*nbconvert.exporters.Exporter* method), 88  
`from_filename()` (*nbconvert.exporters.TemplateExporter* method), 89  
`from_notebook_node()` (*nbconvert.exporters.Exporter* method), 87  
`from_notebook_node()` (*nbconvert.exporters.TemplateExporter* method), 89

## G

`get_export_names()` (*in module nbconvert.exporters*), 87  
`get_exporter()` (*in module nbconvert.exporters*), 87  
`get_lines()` (*in module nbconvert.filters*), 95

## H

`Highlight2HTML` (class in *nbconvert.filters*), 96  
`Highlight2Latex` (class in *nbconvert.filters*), 96  
`HighlightMagicsPreprocessor` (class in *nbconvert.preprocessors*), 92  
`html2text()` (*in module nbconvert.filters*), 96  
`HTMLExporter` (class in *nbconvert.exporters*), 90

## I

`indent()` (in module `nbconvert.filters`), 96  
`init_notebooks()` (nbconvert.nbconvertapp.NbConvertApp method), 85  
`init_single_notebook_resources()` (nbconvert.nbconvertapp.NbConvertApp method), 85  
`ipython2python()` (in module `nbconvert.filters`), 96

## L

`LatexExporter` (class in `nbconvert.exporters`), 91  
`LatexPreprocessor` (class in `nbconvert.preprocessors`), 92

## M

`markdown2html()` (in module `nbconvert.filters`), 96  
`markdown2latex()` (in module `nbconvert.filters`), 96  
`markdown2rst()` (in module `nbconvert.filters`), 97  
`MarkdownExporter` (class in `nbconvert.exporters`), 91  
module  
    `nbconvert`, 85  
    `nbconvert.exporters`, 87  
    `nbconvert.filters`, 94  
    `nbconvert.nbconvertapp`, 85  
    `nbconvert.postprocessors`, 98  
    `nbconvert.writers`, 98

## N

`nbconvert`  
    module, 85  
`nbconvert.exporters`  
    module, 87  
`nbconvert.filters`  
    module, 94  
`nbconvert.nbconvertapp`  
    module, 85  
`nbconvert.postprocessors`  
    module, 98  
`nbconvert.writers`  
    module, 98  
`NbConvertApp` (class in `nbconvert.nbconvertapp`), 85  
`NotebookExporter` (class in `nbconvert.exporters`), 90

## P

`path2url()` (in module `nbconvert.filters`), 97  
`PDFExporter` (class in `nbconvert.exporters`), 91  
`posix_path()` (in module `nbconvert.filters`), 97  
`postprocess()` (nbconvert.vert.postprocessors.PostProcessorBase method), 98  
`postprocess_single_notebook()` (nbconvert.vert.postprocessors.ServePostProcessor method), 99

`postprocess_single_notebook()` (nbconvert.vert.nbconvertapp.NbConvertApp method), 86  
`PostProcessorBase` (class in `nbconvert.vert.postprocessors`), 98  
`preprocess()` (nbconvert.vert.preprocessors.ExecutePreprocessor method), 93  
`preprocess()` (nbconvert.preprocessors.Preprocessor method), 91  
`preprocess_cell()` (nbconvert.vert.preprocessors.ExecutePreprocessor method), 94  
`preprocess_cell()` (nbconvert.vert.preprocessors.Preprocessor method), 92  
`Preprocessor` (class in `nbconvert.preprocessors`), 91  
`prevent_list_blocks()` (in module `nbconvert.filters`), 97  
`PythonExporter` (class in `nbconvert.exporters`), 91

## R

`RegexRemovePreprocessor` (class in `nbconvert.preprocessors`), 93  
`register_filter()` (nbconvert.vert.exporters.TemplateExporter method), 90  
`register_preprocessor()` (nbconvert.vert.exporters.Exporter method), 88  
`register_preprocessor()` (nbconvert.vert.exporters.TemplateExporter method), 90  
`RSTExporter` (class in `nbconvert.exporters`), 91

## S

`ServePostProcessor` (class in `nbconvert.postprocessors`), 99  
`SlidesExporter` (class in `nbconvert.exporters`), 90  
`StdoutWriter` (class in `nbconvert.writers`), 98  
`strip_ansi()` (in module `nbconvert.filters`), 97  
`strip_dollars()` (in module `nbconvert.filters`), 97  
`strip_files_prefix()` (in module `nbconvert.filters`), 97  
`SVG2PDFPreprocessor` (class in `nbconvert.preprocessors`), 92

## T

`TagRemovePreprocessor` (class in `nbconvert.preprocessors`), 93  
`TemplateExporter` (class in `nbconvert.exporters`), 88

## W

`WebPDFExporter` (class in `nbconvert.exporters`), 91



`wrap_text()` (*in module nbconvert.filters*), [97](#)  
`write()` (*nbconvert.writers.WriterBase method*), [98](#)  
`write_single_notebook()` (*nbconvert.nbconvertapp.NbConvertApp method*),  
[86](#)  
`WriterBase` (*class in nbconvert.writers*), [98](#)